

Lane County

Tax Distribution Detail

For April 01 -30, 2021

Funds Distributed on May 14, 2021





To all Lane County Taxing Districts:

Below is a summary, and detailed documents, showing the amount paid to your district either by LGP deposit or by ACH on May 14, 2021 for taxes collected 04/01/2021 through 04/30/2021. This includes Interest Income and Forest Product Revenue.

The summary sheets are in alphabetical order however you may notice we have combined information for those of you who collect for multiple districts.

To find your detailed Fund Revenue Distribution sheet(s), please do a search (Ctrl+F) for your specific identifying fund-code located to the left of your district name. If you need to search for multiple districts, utilize Adobe's prior screen navigation keyboard shortcut (Alt + Left Arrow) which acts as a browser "back" button.

These reports are also available on our website at https://lanecounty.org/cms/One.aspx?portalId=3585881&pageId=4082568. If you have any questions please contact: Andrew Bemiller at andrew.bemiller@lanecountyor.gov or Crystal Nevins at crystal.nevins@lanecountyor.gov.

^{*}Please note: Since early 2017, Lane County has posted all tax distribution reports online. Please note that Lane County will no longer be providing year end summary reports. All distribution information will be available at our website anytime. Please contact us if you need any assistance navigating to our website or obtaining your districts detailed information.



Fund-Code 45-4114	<u>District Name</u> Alsea School District 7J	Tax Distribution 48.10	CG UR Taxes	Interest Income 0.22	<u>Timber Sales</u>	<u>Total</u> 48.32
60-6004	Bailey Spencer Rural Fire Protection District	683.48	-	3.15	-	686.63
45-4052	Bethel School District 52	80,636.19	<u>-</u>	363.42	-	80,999.61
47-4521	Bethel School District 52 Bond	28,364.12	-	133.22	-	28,497.34
45-4090	Blachly School District	1,513.42	-	6.84	257,282.34	258,802.60
67-6705	Blue River Water District	107.19	-	0.50		107.69
50-5005	City of Coburg	3,791.20	-	17.80	-	3,809.00
50-5006	Coburg Urban Renewal	1,864.14	-	8.54	-	1,872.68
50-5010	City of Cottage Grove	23,345.68	0.20	107.75	-	23,453.63
50-5015	City of Creswell	5,010.93	_	23.12	_	5,034.05
50-5160	Creswell Urban Renewal	67.91		0.39		68.30
50-5030	City of Eugene	607,561.44	-	2,805.03	-	610,366.47
50-5031	Eugene Urban Renewal Downtown	11,858.05	-	54.71	-	11,912.76
50-5033	Eugene Urban Renewal Riverfront	13,635.42	-	65.02	-	13,700.44
50-5032	Eugene Urban Renewal SL Downtown	0.93	-	-	-	0.93
50-5037	Eugene 10	0.01	-	-	-	0.01
50-5036	Eugene Tax 13	0.01	-	-	-	0.01
50-5038	Eugene TD93-06	0.03	-	-	=	0.03
50-5034 50-5039	Eugene Urban Renewal Special Levy-Riverfront City of Eugene-Eug93-06TD	0.24 0.01	-	-	-	0.24
	City of Florence	13,534.92	- -	62.30	-	13,597.22
50-5035 50-5040		13,427.28	-	62.16	-	13,489.44
	City of Junction City		-		-	
50-5045	City of Lowell	711.59	-	3.27	-	714.86
50-5050	City of Oakridge	5,231.98	-	24.09	-	5,256.07
50-5055	City of Springfield	161,451.99	-	747.52	=	162,199.51
50-5057 50-5056	Glenwood Urban Renewal Dist.	4,870.23 3,755.48	-	22.61 17.86	-	4,892.84 3,773.34
81-8101	Springfield Downtown UR Lane County Metropolitan WW Ser District	1.37		-	-	1.37
50-5060	City of Veneta	7,968.08	-	36.73		8,004.81
50-5065	City of Westfir	630.47	-	2.90	- -	633.37
60-6008	Coburg Rural Fire Protection District	3,239.25	-	15.24	- -	3,254.49
62-6008	Coburg RFPD - Bond	25.85	-	- 13.24	-	25.85
45-4040	Creswell School District 40	23,826.85	-	106.11	-	23,932.96
67-6707	Creswell Water Control District	14.94	-	0.08	-	15.02
45-4066	Crow-Applegate-Lorane School District 66	8,633.18	_	39.35	_	8,672.53
05-0000	Lane Education Service District	36,275.98	0.01	163.89	12,536.72	48,976.60
45-4071	Lowell School District 71	7,036.26	-	32.29	-	7,068.55
45-4079	Marcola School District 79J	6,280.52	-	28.45	-	6,308.97
68-9010	Dearborn Island Water Control	23.28	-	0.11	-	23.39
60-6020	Dexter Rural Fire Protection District	1,750.95	-	8.08	-	1,759.03
74-0000	Dexter Sanitary Dist.	56.67	-	0.28	-	56.95
60-6028	Eugene Rural Fire Protection District	1,893.14	-	8.74	-	1,901.88
45-4004	Eugene School District 4J	608,088.53	-	2,785.39	-	610,873.92
69-6925	Fern Ridge Library District	3,359.07	-	15.52	4,289.55	7,664.14
45-4028	Fern Ridge School District 28J	31,565.94	-	142.07	412,402.29	444,110.30
68-6830	Fertile District Improvement	7.23	-	0.03	-	7.26
67-6710	Glenwood Water District	851.03	-	3.85	-	854.88
60-6032	Goshen Rural Fire Protection District	2,757.01	-	12.07	-	2,769.08
60-6048	Pleasant Hill Rural Fire Protection District	1,954.74	-	9.01	-	1,963.75



45-4055 47-4111 60-6034 67-6715 60-6036 45-4069	Harrisburg School District 7 Harrisburg School District/Wyatt HARRISBURG SCHOOL DISTRICT Hazeldell Fire District Heceta Water District	928.67 0.01 266.43	-	4.04	-	932.71
47-4111 60-6034 67-6715 60-6036 45-4069	HARRISBURG SCHOOL DISTRICT Hazeldell Fire District		-	=		
60-6034 67-6715 60-6036 45-4069	Hazeldell Fire District	266.43			-	0.01
67-6715 60-6036 45-4069			-	1.39	-	267.82
60-6036 45-4069	Handa Watan District	778.21	-	3.59	-	781.80
45-4069	Heceta water District	3.73	-	-	-	3.73
	Junction City Rural Fire Protection District	6,571.33	-	30.36	-	6,601.69
68-6835	Junction City School District 69	34,862.24	-	157.82	-	35,020.06
00-0022	Junction City Water Control District	1,359.87	-	6.27	-	1,366.14
68-6836	Junction City Water Control District-SPECIAL	169.27	-	0.77	-	170.04
60-6039	Lake Creek Rural Fire Protection District	578.64	-	2.66	-	581.30
48-4180	Lane Community College	153,616.72	0.03	713.32	61,128.98	215,459.05
24-1789	LANE COUNTY General Fund	210,436.20	0.05	950.57	735,919.77	947,306.59
	LANE COUNTY General Fund (Late file penalty)	2,025.15	-	9.58	-	2,034.73
	Lane County Local Option	88,476.76	-	412.59	-	88,889.35
	Lane County General Obligation Bonds	126.76	-	-	-	126.76
	CAFR Interest Tier 1&2 Lane County Misc Fees	90,136.54 (777,944.05)	-	-	-	90,136.54 (777,944.05)
			-	-	0.40.50	
	Lane County Ext Svc Local Option - OSU	2,471.16	-	11.25	842.53	3,324.94
60-6040	Lane Fire Authority Lane County Fire District #1	22,624.86 114.82	-	104.66	6,582.26	29,311.78 114.82
	Lane Library District	2,078.78	- -	9.59		2,088.37
	·		-		-	
	Lincoln County School District 143 Lincoln County School District 165	1,227.83	-	5.56	-	1,233.39
	Linn-Benton-Lincoln ESD	146.55		0.66		147.21
					-	
	Lorane Rural Fire Protection District	520.48	-	2.38	-	522.86
	Lowell Rural Fire Protection District	2,385.27	-	11.00	-	2,396.27
57-0000	Manufactured Structure Ombudsman Fee	219.30	-	1.00	-	220.30
60-6060	Mapleton Fire Department	451.29	-	2.00	-	453.29
45-4032	Mapleton School District 32	4,214.75	-	19.01	-	4,233.76
67-6725	Marcola Water District	60.27	-	0.28	-	60.55
60-6072	McKenzie Fire & Rescue	7,605.70	-	35.52	-	7,641.22
62-6072	McKenzie RFPD - Bond	0.02	-	-	-	0.02
67-6727	McKenzie Palisades Water Supply Corp	30.83	-	0.14	-	30.97
45-4068	McKenzie School District 68	9,041.76	-	40.61	-	9,082.37
60-6045	Mohawk Valley Rural Fire Protection District	3,821.54	-	17.84	-	3,839.38
60-6046	Monroe Rural Fire Protection District	141.66	-	0.64	-	142.30
45-4102	Monroe School District 1J	377.88	-	1.70	-	379.58
64-0000	Noti Lighting	0.08	-	-	-	0.08
45-4076	Oakridge School District 76	7,880.13	-	35.65	-	7,915.78
55-0000	Oregon Dept. of Forestry	1,349.28	-	6.30	-	1,355.58
55-0001	Oregon Dept. of Forestry	1,568.00	-	7.33	-	1,575.33
	Oregon Dept. of Forestry	2,240.71	-	10.33	-	2,251.04
55-0003	Oregon Dept. of Forestry	2,887.28	-	13.34	-	2,900.62
45-4001	Pleasant Hill School District 1	21,262.72	-	96.21	-	21,358.93
75-0000	Port of Siuslaw	1,566.33	-	7.21	15,996.84	17,570.38
67-6735	Rainbow Water & Fire District	7,266.14	-	33.46	-	7,299.60
70-7010	River Road Park & Rec District	9,355.77	-	43.01	-	9,398.78
68-6845	River Road Water Control Subdistrict 1	65.61	-	0.30	-	65.91
67-6740	River Road Water District	4,881.46	-	22.44	-	4,903.90



Fund-Code	District Name	Tax Distribution	CG UR Taxes	Interest Income	Timber Sales	<u>Total</u>
60-6052	Santa Clara Rural Fire Protection District	5,129.71	-	23.60	-	5,153.31
67-6900	Shangri La Water District	261.03	-	1.20	-	262.23
69-6975	Siuslaw Public Library District	4,823.34	-	22.21	-	4,845.55
60-6056	Siuslaw Rural Fire Protection District	12,555.01	-	59.97	-	12,614.98
45-4097	Siuslaw School District 97J	43,805.22	-	192.78	-	43,998.00
60-6065	South Lane Co. Fire & Rescue	17,539.81	0.04	80.92	-	17,620.77
60-6064	South Lane Co. Fire Protection District	0.38	-	-	-	0.38
60-6012	South Lane Co. Fire & Rescue(Creswell RFPD)	0.30	-	-	-	0.30
45-4045	South Lane School District 45J	49,225.17	0.24	223.28	-	49,448.69
45-4019	Springfield School District 19	165,917.48	-	748.91	-	166,666.39
60-6068	Swisshome Deadwood Rural Fire Protection District	360.76	-	1.71	-	362.47
60-6075	Upper McKenzie Rural Fire Protection District	1,185.40	-	5.49	-	1,190.89
50-5043	Urban Renewal-City of Florence	2,559.41	-	11.97	-	2,571.38
50-5061	Veneta Urban Renewal Agency	3,647.08	-	16.90	-	3,663.98
65-0000	Western Lane Ambulance District	7,547.08	-	34.83	-	7,581.91
60-6080	Willakenzie Rural Fire Protection District	2,802.59	-	12.89	-	2,815.48
70-7020	Willamalane Park & Rec District	54,292.91	-	248.39	-	54,541.30
60-6084	Zumwalt Rural Fire Protection District	1,535.29	-	7.04	-	1,542.33
Total Total Sched	luled Tax Distribution (Report Total):	2,031,151.03	0.57 2,031,151.60	12,464.18	1,506,981.28	3,550,597.06

Amount to be Distributed	Current Pay Po	\$	0.57		
	No Row River Urbar	n Renewal			
City of Cottage Grove Urba	n Renewal Distribution				
		Percent of		Amount	
Taxing District		Total		Distributed	
Lane County	24-1789	7.7604103%	\$	0.04	
Lane County Bond	24-1769	0.9488338%		0.01	
City of Cottage Grove	50-5010	37.6645500%		0.20	
Lane Community College	40, 44.00	3.7800708%	"	0.02	
LCC Bond	48-4180	1.5868848%		0.01	
Lane ESD	05-0000	1.3628038%		0.01	
South Lane School Dist.	45-4045	29.0218586%	'	0.17	
South Lane SD Bond	45-4045	11.5642936%		0.07	
South Lane RFPD	60-6065	6.3102943%		0.04	
			\$	0.57	
Any amount collected for the Row River Urban Renewal that pertains to your district					
Has been added to the Fund	Revenue Distribution for yo	our LGP or Bank	Deposit Total		

State Timber S	ales Tax Revenue	for the first quarter of fy2019	
45-4032	-	MAPLETON SD # 32	
48-4180	61,128.98	LANE COMMTY COLLEGE	
05-0000	12,536.72	LANE ED SERVICE DIST	
75-0000	15,996.84	PORT OF SIUSLAW	
	771,061.51		
65-0000	-	WESTERN LANE AMBULANCE	
60-6040	6,582.26	LANE FIRE AUTHORITY	
45-4090	257,282.34	BLACHLY SD # 90	
60-6068	·		
45-4028	412,402.29	FERNRIDGE SD # 28	
45-4066	-	CROW-A SD # 66	
69-6925	4,289.55	FERN RIDGE LIBRARY	
242-576	842.53	Lane County 4-H /Extension LO	
60-6039	-	LAKE CREEK RFPD	
24-1789	308,173.94	U Lane County	
	365,100.14	454140-241-5765010 (County Schools - annual distribution)	
290-170	5,695.06	Lane County Public Safety LO	
290-170	56,950.63	Lane County Public Safety LO	
	735,919.77		
	1,506,981.28	Total Timber Sale Rev Collected	



Run: 5/5/2021 7:55:09 AM

LANE COUNTY

District	Fund	Account	Description	Year	Period Revenue
LANE C	OUNTY				
	24-1789	LANE COUNTY			
		24-1789-27101	Revenue	2020	\$163,636.88
				2019	\$15,915.74
				2018	\$9,808.22
				2017	\$11,116.27
				2016	\$342.00
				2015	\$202.23
				2014	\$81.41
				2013	\$98.94
				2012	\$55.00
				2011	\$29.75
				2010	\$5.65
				2009	\$19.47
				2008	\$5.43
				2007	\$126.89
				2006	\$150.61
				2005	\$11.49
				2004	\$4.54
				2003	\$6.97
				2002	\$4.31
				1997	\$14.32
		24-1789-27102	Interest Revenue	2020	\$2,404.82
				2019	\$2,073.12
				2018	\$2,370.57
				2017	\$3,871.81
				2016	\$170.06
				2015	\$136.35
				2014	\$55.74
				2013	\$78.62
				2012	\$49.76
				2011	\$29.68
				2010	\$6.39
				2009	\$23.69
				2008	\$7.21
				2007	\$183.66
				2006	\$233.76
				2005	\$18.77
				2004	\$8.09
				2003	\$13.18
				2002	\$8.45
				1997	(\$4.58)
		24-1789-27103	Refund Interest Revenue	2021	(\$2,939.07)
				Fund Total:	\$210,436.20
	24-1900	LATE FILING PENALTIES		i dila iotal.	Ψ210,400.20
		24-1900-27101	Revenue	2020	\$1,649.80
				2019	\$138.76
				2018	\$79.45
				2017	\$78.95
				2016	\$2.56
				2015	\$1.39
				2014	\$0.57
				2013	\$0.69

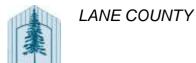


Fund Revenue Distribution For Period

From 04-01-2021 To 04-30-2021

Account	Description	Year	Period Revenu
24-1900-27101	Revenue	2012	\$0.4
		2011	\$0.2
		2010	\$0.0
		2009	\$0.1
		2008	\$0.0
			\$1.1
			\$1.1
			\$0.1
			\$0.0
			\$0.0
			\$0.0
24-1900-27102	Interest Revenue		\$24.2
_			\$18.0
			\$19.2
			\$27.5
			\$1.2
			\$0.9
			\$0.4 \$0.4
			\$0.2 \$0.5
			\$0.3
			\$0.2
			\$0.0
			\$0.:
			\$0.0
			\$1.
			\$1.
			\$0.
			\$0.0
			\$0.0
		2002	\$0.0
24-1900-27103	Refund Interest Revenue	2021	(\$27.
		Fund Total:	\$2,025.
242-5766015-27101	Revenue	2020	\$1,937.0
		2019	\$188.
		2018	\$115.9
		2017	\$131.0
		2016	\$4.0
242-5766015-27102	Interest Revenue	2020	\$28.4
		2019	\$24.4
		2018	\$28.0
			\$45.8
			\$2.0
242-5766015-27103	Refund Interest Revenue	2021	(\$34.
		Fund Total:	\$2,471.
706 LANE COUNTY LOCAL OP	TION		
290-1706-27101	Revenue	2020	\$71,027.6
		2019	\$6,903.6
			\$3,981.
		2017	\$3,336.
		2016	\$102.
		2015	\$87.2
	24-1900-27102 24-1900-27103 766015 LANE COUNTY EXT SV 242-5766015-27101 242-5766015-27102 242-5766015-27103	24-1900-27102 Interest Revenue 24-1900-27103 Refund Interest Revenue 766015 LANE COUNTY EXT SVC LOCAL OPTION 242-5766015-27101 Revenue 242-5766015-27102 Interest Revenue 242-5766015-27103 Refund Interest Revenue	2011 2010 2009 2008 2008 2007 2006 2005 2006 2005 2004 2003 2002 2009 2008 2008 2007 2006 2005 2004 2003 2002 2002 2019 2018 2018 2017 2016 2019 2019 2019 2019 2019 2019 2019 2019

Page 2



Fund Revenue Distribution For Period

From 04-01-2021 To 04-30-2021

District	Fund	Account	Description	Year	Period Revenue
		290-1706-27101	Revenue	2013	\$42.10
		290-1706-27102	Interest Revenue	2020	\$1,043.86
				2019	\$899.24
				2018	\$962.38
				2017	\$1,162.00
				2016	\$50.96
				2015	\$58.79
				2014	\$23.94
				2013	\$33.46
		290-1706-27103	Refund Interest Revenue	2021	(\$1,273.93)
				Fund Total:	\$88,476.76
	36-1706		_		40.00
		36-1706-27101	Revenue	2014	\$6.69
				2013	\$8.38
				2012	\$4.80
				2011	\$2.69
				2010	\$0.49
				2009	\$1.80
				2008	\$0.51
				2007	\$12.16
				2006	\$15.39
				2005	\$1.17
				2004	\$0.47
				2003	\$0.85
				2002	\$0.57
		00.4700.07400	L B	1997	\$3.09
		36-1706-27102	Interest Revenue	2014	\$4.59
				2013	\$6.66
				2012	\$4.34
				2011	\$2.68
				2010	\$0.57
				2009	\$2.19
				2008	\$0.69
				2007	\$17.62
				2006	\$23.88
				2005	\$1.91
				2004	\$0.83
				2003	\$1.61
				2002	\$1.11
				1997	(\$0.98)
	64-0000	NOTI LIGHTING		Fund Total:	\$126.76
	04-0000	64-0000-27101	Revenue	2018	\$0.08
				Fund Total:	\$0.08



Fund Revenue Distribution For Period

From 04-01-2021 To 04-30-2021

District	Fund	Account	Description	Year	Period Revenue
			District	Total:	\$303,536.11
			Totals by Year:	2021	(\$4,274.93)
				2020	\$241,752.82
				2019	\$26,161.37
				2018	\$17,365.74
				2017	\$19,770.25
				2016	\$675.37
				2015	\$486.93
				2014	\$208.31
				2013	\$269.39
				2012	\$114.66
				2011	\$65.28
				2010	\$13.20
				2009	\$47.55
				2008	\$13.95
				2007	\$343.02
				2006	\$426.50
				2005	\$33.60
				2004	\$14.02

\$22.71

\$14.52

\$11.85

2003 2002

1997

District	Fund	Account	Description	Year	Period Revenue
LANE C	OUNTY -	MISCELLANEOUS REVENUE			_
	01-900	0 PREPAYMENTS			
		01-9000-27101-011	Prepay Suspense	2021	\$622.59
		01-9000-27101-025	Prepay Farm Deferrals	2021	\$28,846.28
		01-9000-27101-033	Prepay Clerical Error	2021	\$7,840.15
				Fund Total:	\$37,309.02
	1001	REFUNDS & OVER/SHORT			
		01-0000-11002	Over and Short	2021	\$70.82
		01-0000-27105	Refund	2021	(\$821,614.35)
				Fund Total:	(\$821,543.53)
	24-000				
		24-0000-27101	Revenue	2019	\$280.00
				2018	\$120.00
				2017	\$20.00
				2016	\$573.30
				2015	\$523.93
				2014	\$40.00
				2013	\$60.00
				2012	\$20.00
				2009	\$20.00
				2007	\$15.00
				2003	\$15.00
		24-2710450-46652	Warrant Recording Fee Revenue	2019	\$448.00
				2018	\$192.00
				2017	\$32.00
				2016	\$64.00
				2015	\$53.43
				2014	\$64.00
				2013	\$96.00
				2012	\$32.00
				2009	\$32.00
		24-2710460-46652	HCSD Recording Fee Revenue	2016	\$42.00
			J	2015	\$35.06
				2014	\$41.99
				2013	\$63.00
				2012	\$16.00
				2009	\$16.00
				Fund Total:	\$2,914.71
	24-010	9 LC - MISC FEES			
		24-0109-43370-040	Foreclosure Fee	2016	\$150.00
				2015	\$225.00
		24-0109-44450-020	Public Information(PTM)	2021	\$690.75
		24-0109-46684-020	AT Application Fee	2021	\$2,030.00
		24-0109-48985-040	Bank Return Item Fee	2020	\$210.00
				2019	\$35.00
				2017	\$35.00
				Fund Total:	\$3,375.75



Fund Revenue Distribution For Period

From 04-01-2021 To 04-30-2021

District	Fund	Account	Description	Year	Period Revenue
				District Total:	(\$777,944.05)
				Totals by Year: 2021	(\$781,513.76)
				2020	\$210.00
				2019	\$763.00
				2018	\$312.00
				2017	\$87.00
				2016	\$829.30
				2015	\$837.42
				2014	\$145.99
				2013	\$219.00
				2012	\$68.00
				2009	\$68.00

\$15.00

\$15.00

2007 2003



Fund Revenue Distribution For Period

From 04-01-2021 To 04-30-2021

District	Fund	Account	Description	Year	Period Revenue
STATE (OF OREG	ON			
	56-0000	CAFR INTEREST TIER 1			
		56-0000-27102	Interest Revenue	2020	\$14,548.39
				2019	\$12,355.99
				2018	\$13,702.90
				2017	\$22,046.18
				2016	\$737.48
				2015	\$584.05
				2014	\$322.94
				2013	\$452.00
				2012	\$270.87
				2011	\$163.66
				2010	\$35.88
				2009	\$135.20
				2008	\$40.15
				2007	\$1,018.22
				2006	\$1,330.88
				2005	\$107.31
				2004	\$45.66
				2003	\$74.48
				2002	\$46.48
				1997	(\$24.99)
				Fund Total:	\$67,993.73
	56-0001				
		56-0001-27102	Interest Revenue	2020	\$4,656.11
				2019	\$3,998.58
				2018	\$4,486.94
				2017	\$7,228.66
				2016	\$245.35
				2015	\$194.72
				2014	\$105.74
				2013	\$149.61
				2012	\$92.94
				2011	\$55.15
				2010	\$12.10
				2009	\$45.23
				2008	\$13.07
				2007	\$331.45
				2006	\$442.64
				2005	\$36.37
				2004	\$15.69
				2003	\$25.64
				2002	\$15.02
				1997	(\$8.20)
				Fund Total:	\$22,142.81



Fund Revenue Distribution For Period

From 04-01-2021 To 04-30-2021

trict	Fund	Account	Description	Year	Period Revenue
				District Total	l: \$90,136.54
				Totals by Year: 2020	\$19,204.50
				2019	\$16,354.57
				2018	\$18,189.84
				2017	\$29,274.84
				2016	\$982.83
				2015	\$778.77
				2014	\$428.68
				2013	\$601.61
				2012	\$363.81
				2011	\$218.81
				2010	\$47.98
				2009	\$180.43
				2008	\$53.22
				2007	\$1,349.67
				2006	
				2005	
				2004	
					·

2003

2002

1997

\$100.12 \$61.50

(\$33.19)



District	Fund	Account	Description	Year	Period Revenue
CITY OF	COBUR	G			
	50-500	CITY OF COBURG			
		50-5005-27101	Revenue	2020	\$3,063.59
				2019	\$290.39
				2018	\$165.87
				2017	\$178.47
				2016	\$5.49
				2015	\$3.20
				2014	\$1.06
				2013	\$1.35
				2012	\$0.84
				2011	\$0.46
				2010	\$0.09
				2009	\$0.31
				2008	\$0.09
				2007	\$2.13
				2006	\$2.58
				2005	\$0.21
				2004	\$0.08
				2003	\$0.12
				2002	\$0.06
				1997	\$0.21
		50-5005-27102	Interest Revenue	2020	\$28.54
				2019	\$24.10
				2018	\$25.65
				2017	\$39.68
				2016	\$1.96
				2015	\$1.54
				2014	\$0.45
				2013	\$0.66
				2012	\$0.48
				2011	\$0.29
				2010	\$0.07
				2009 2008	\$0.23 \$0.08
				2007	\$0.08 \$1.96
				2007	\$1.96 \$2.55
				2005 2004	\$0.21 \$0.09
				2004	\$0.09 \$0.15
				2003	\$0.15 \$0.09
				1997	(\$0.04)
		50-5005-27103	Refund Interest Revenue	2021	(\$54.14)
				Fund Total:	\$3,791.20



Fund Revenue Distribution For Period

From 04-01-2021 To 04-30-2021

istrict	Fund	Account	Description	Year	r Perio	d Revenue
				District Tota		\$3,791.20
				Totals by Year: 2021	1	(\$54.14)
				2020)	\$3,092.13
				2019	9	\$314.49
				2018	3	\$191.52
				2017	7	\$218.15
				2016	6	\$7.45
				2015	5	\$4.74
				2014	4	\$1.51
				2013	3	\$2.01
				2012	2	\$1.32
				2011	1	\$0.75
				2010)	\$0.16
				2009	9	\$0.54
				2008	3	\$0.17
				2007	7	\$4.09
				2006	6	\$5.13
				2005	5	\$0.42
				2004	4	\$0.17

2003

2002 1997 \$0.27 \$0.15

\$0.17



District	Fund	Account	Description	Year	Period Revenue
CITY OF	COTTA	GE GROVE			
	50-5010	CITY OF COTTAGE GROVE			
		50-5010-27101	Revenue	2020	\$18,549.32
				2019	\$1,793.85
				2018	\$1,104.11
				2017	\$1,251.01
				2016	\$38.78
				2015	\$22.94
				2014	\$9.29
				2013	\$11.28
				2012	\$6.29
				2011	\$3.51
				2010	\$0.66
				2009	\$2.25
				2008	\$0.63
				2007	\$14.72
				2006	\$16.99
				2005	\$1.31
				2004	\$0.46
				2003	\$0.61
				2002	\$0.44
				1997	\$2.14
		50-5010-27102	Interest Revenue	2020	\$173.00
				2019	\$148.74
				2018	\$170.81
				2017	\$278.14
				2016	\$13.92
				2015	\$11.19
				2014	\$4.04
				2013	\$5.70
				2012	\$3.61
				2011	\$2.23
				2010	\$0.47
				2009	\$1.74
				2008	\$0.53
				2007	\$13.52
				2006	\$16.74
				2005	\$1.35
				2004	\$0.52
				2003	\$0.73
				2002	\$0.56
				1997	(\$0.43)
		50-5010-27103	Refund Interest Revenue	2021	(\$332.02)
				Fund Total:	\$23,345.68



District Fund

LANE COUNTY

Account

Fund Revenue Distribution For Period

Period Revenue

Period Revenue

Distric	t Total:	\$23,345.68
Totals by Year:	2021	(\$332.02)
	2020	\$18,722.32
	2019	\$1,942.59
	2018	\$1,274.92
	2017	\$1,529.15
	2016	\$52.70
	2015	\$34.13
	2014	\$13.33
	2013	\$16.98
	2012	\$9.90
	2011	\$5.74
	2010	\$1.13
	2009	\$3.99
	2008	\$1.16
	2007	\$28.24
	2006	\$33.73
	2005	\$2.66
	2004	\$0.98
	2003	\$1.34
	2002	\$1.00
	1997	\$1.71



District	Fund	Account	Description	Year	Period Revenue
CITY OF	CRESW	'ELL			
	50-501	CITY OF CRESWELL			
		50-5015-27101	Revenue	2020	\$3,980.83
				2019	\$390.84
				2018	\$238.18
				2017	\$265.89
				2016	\$8.18
				2015	\$4.79
				2014	\$1.94
				2013	\$2.36
				2012	\$1.31
				2011	\$0.70
				2010	\$0.13
				2009	\$0.44
				2008	\$0.13
				2007	\$2.73
				2006	\$3.10
				2005	\$0.23
				2004	\$0.08
				2003	\$0.11
				2002	\$0.06
			<u>-</u>	1997	\$0.16
		50-5015-27102	Interest Revenue	2020	\$37.15
				2019	\$32.40
				2018	\$36.85
				2017	\$59.10
				2016	\$2.95
				2015	\$2.33
				2014	\$0.83
				2013	\$1.21
				2012 2011	\$0.76 \$0.45
				2010	\$0.43 \$0.10
				2009	\$0.10 \$0.34
				2009	\$0.10
				2007	\$2.51
				2006	\$3.05
				2005	\$0.24
				2003	\$0.24
				2003	\$0.14
				2003	\$0.08
				1997	(\$0.03)
		50-5015-27103	Refund Interest Revenue	2021	(\$71.91)
				Fund Total:	\$5,010.93



Fund Revenue Distribution For Period

From 04-01-2021 To 04-30-2021

istrict	Fund	Account	Description	Year	Period Revenue
				District Total:	\$5,010.93
				Totals by Year: 2021	(\$71.91)
				2020	\$4,017.98
				2019	\$423.24
				2018	\$275.03
				2017	\$324.99
				2016	\$11.13
				2015	\$7.12
				2014	\$2.77
				2013	\$3.57
				2012	\$2.07
				2011	\$1.15
				2010	\$0.23
				2009	\$0.78
				2008	\$0.23
				2007	\$5.24
				2006	\$6.15
				2005	\$0.47
				2004	\$0.17

\$0.25

\$0.14

\$0.13

2003

2002 1997



District	Fund	Account	Description	Year	Period Revenue
CITY OF	EUGEN	E			
	50-5030	CITY OF EUGENE			
		50-5030-27101	Revenue	2020	\$482,889.03
				2019	\$46,762.43
				2018	\$29,045.49
				2017	\$32,128.60
				2016	\$992.88
				2015	\$583.80
				2014	\$233.07
				2013	\$284.97
				2012	\$158.23
				2011	\$85.58
				2010	\$16.99
				2009	\$59.11
				2008	\$15.10
				2007	\$359.90
				2006	\$469.45
				2005	\$37.13
				2004	\$14.85
				2003	\$22.88
				2002	\$12.72
				1997	\$37.76
		50-5030-27102	Interest Revenue	2020	\$4,504.23
				2019	\$3,876.87
				2018	\$4,492.93
				2017	\$7,143.48
				2016	\$356.59
				2015	\$284.15
				2014	\$101.25
				2013	\$143.59
				2012	\$90.70
				2011	\$54.06
				2010	\$12.07
				2009	\$45.50
				2008	\$12.87
				2007	\$330.50
				2006	\$462.44
				2005	\$38.47
				2004	\$16.76
				2003	\$27.16
				2002	\$15.66
		E0 E020 27402	Defund Interest Deve-	1997	(\$7.66)
		50-5030-27103	Refund Interest Revenue	2021	(\$8,650.15)
				Fund Total:	\$607,561.44



Fund Revenue Distribution For Period

From 04-01-2021 To 04-30-2021

District	Fund	Account	Description	Year	Period Revenue
			District	Total:	\$607,561.44
			Totals by Year:	2021	(\$8,650.15)
				2020	\$487,393.26
				2019	\$50,639.30
				2018	\$33,538.42
				2017	\$39,272.08
				2016	\$1,349.47
				2015	\$867.95
				2014	\$334.32
				2013	\$428.56
				2012	\$248.93
				2011	\$139.64
				2010	\$29.06
				2009	\$104.61
				2008	\$27.97
				2007	\$690.40
				2006	\$931.89
				2005	\$75.60
				2004	\$31.61

\$50.04

\$28.38

\$30.10

2003 2002

1997



District	Fund	Account	Description	Year	Period Revenue
CITY OF	FLORE	NCE			
	50-503	CITY OF FLORENCE			
		50-5035-27101	Revenue	2020	\$10,724.77
				2019	\$1,044.18
				2018	\$643.15
				2017	\$735.48
				2016	\$22.83
				2015	\$13.59
				2014	\$5.81
				2013	\$7.47
				2012	\$3.64
				2011	\$2.00
				2010	\$0.44
				2009	\$1.48
				2008	\$0.42
				2007	\$9.58
				2006	\$11.49
				2005	\$0.86
				2004	\$0.34
				2003	\$0.52
				2002	\$0.32
				1997	\$1.24
		50-5035-27102	Interest Revenue	2020	\$100.02
				2019	\$86.57
				2018	\$99.47
				2017	\$163.55
				2016	\$8.19
				2015	\$6.63
				2014	\$2.52
				2013	\$3.77
				2012	\$2.10
				2011	\$1.27
				2010	\$0.32
				2009	\$1.15
				2008	\$0.34
				2007	\$8.79
				2006	\$11.33
				2005	\$0.89
				2004	\$0.38
				2003	\$0.62
				2002	\$0.40
				1997	(\$0.25)
		50-5035-27103	Refund Interest Revenue	2021	(\$192.75)
				Fund Total:	\$13,534.92



Fund Revenue Distribution For Period

From 04-01-2021 To 04-30-2021

istrict	Fund	Account	Description		Year	Period Revenue
				Distric	t Total:	\$13,534.92
				Totals by Year:	2021	(\$192.75)
					2020	\$10,824.79
					2019	\$1,130.75
					2018	\$742.62
					2017	\$899.03
					2016	\$31.02
					2015	\$20.22
					2014	\$8.33
					2013	\$11.24
					2012	\$5.74
					2011	\$3.27
					2010	\$0.76
					2009	\$2.63
					2008	\$0.76
					2007	\$18.37
					2006	\$22.82
					2005	\$1.75
					2004	\$0.72

2003

2002 1997 \$1.14 \$0.72

\$0.99



District	Fund	Account	Description	Year	Period Revenue
CITY OF	JUNCTI	ON CITY			
	50-5040	CITY OF JUNCTION CITY			
		50-5040-27101	Revenue	2020	\$10,701.22
				2019	\$1,052.46
				2018	\$628.19
				2017	\$693.22
				2016	\$21.20
				2015	\$12.45
				2014	\$4.98
				2013	\$6.03
				2012	\$3.34
				2011	\$1.79
				2010	\$0.34
				2009	\$1.12
				2008	\$0.31
				2007	\$6.77
				2006	\$7.96
				2005	\$0.62
				2004	\$0.24
				2003	\$0.37
				2002	\$0.23
				1997	\$0.76
		50-5040-27102	Interest Revenue	2020	\$99.80
				2019	\$87.24
				2018	\$97.13
				2017	\$154.12
				2016	\$7.62
				2015	\$6.06
				2014	\$2.16
				2013	\$3.02
				2012	\$1.93
				2011	\$1.13
				2010	\$0.24
				2009	\$0.87
				2008	\$0.25
				2007	\$6.22
				2006	\$7.83
				2005	\$0.64
				2004	\$0.27
				2003	\$0.45
				2002	\$0.29
		50 50 40 07400	Defined between D	1997	(\$0.15)
		50-5040-27103	Refund Interest Revenue	2021	(\$193.44)
				Fund Total:	\$13,427.28



Fund Revenue Distribution For Period

From 04-01-2021 To 04-30-2021

istrict	Fund	Account	Description		Year	Period Revenue
				District	Total:	\$13,427.28
				Totals by Year:	2021	(\$193.44)
					2020	\$10,801.02
					2019	\$1,139.70
					2018	\$725.32
					2017	\$847.34
					2016	\$28.82
					2015	\$18.51
					2014	\$7.14
					2013	\$9.05
					2012	\$5.27
					2011	\$2.92
					2010	\$0.58
					2009	\$1.99
					2008	\$0.56
					2007	\$12.99
					2006	\$15.79
					2005	\$1.26
					2004	\$0.51

\$0.82

\$0.52

\$0.61

2003

2002 1997



District	Fund	Account	Description	Year	Period Revenue
CITY OF	LOWEL	L			
	50-504	5 CITY OF LOWELL			
		50-5045-27101	Revenue	2020	\$563.67
				2019	\$55.37
				2018	\$33.93
				2017	\$38.85
				2016	\$1.20
				2015	\$0.72
				2014	\$0.28
				2013	\$0.35
				2012	\$0.19
				2011	\$0.10
				2010	\$0.02
				2009	\$0.06
				2008	\$0.02
				2007	\$0.41
				2006	\$0.49
				2005	\$0.03
				2004	\$0.01
				2003	\$0.02
				2002	\$0.01
				1997	\$0.04
		50-5045-27102	Interest Revenue	2020	\$5.25
				2019	\$4.60
				2018	\$5.25
				2017	\$8.63
				2016	\$0.43
				2015	\$0.34
				2014	\$0.12
				2013	\$0.18
				2012	\$0.11
				2011	\$0.07
				2010 2009	\$0.01
				2009	\$0.06 \$0.02
				2007	\$0.02
				2007	\$0.37 \$0.48
				2005	\$0.48 \$0.04
				2003	\$0.04 \$0.01
				2004	\$0.01
				2003	\$0.02 \$0.02
				1997	(\$0.01)
		50-5045-27103	Refund Interest Revenue	2021	(\$10.18)
				Fund Total:	\$711.59



Fund Revenue Distribution For Period

From 04-01-2021 To 04-30-2021

District	Fund	Account	Description	Year	Period Revenue
			District	Total:	\$711.59
			Totals by Year:	2021	(\$10.18)
				2020	\$568.92
				2019	\$59.97
				2018	\$39.18
				2017	\$47.48
				2016	\$1.63
				2015	\$1.06
				2014	\$0.40
				2013	\$0.53
				2012	\$0.30
				2011	\$0.17
				2010	\$0.03
				2009	\$0.12
				2008	\$0.04
				2007	\$0.78
				2006	\$0.97
				2005	\$0.07
				2004	\$0.02
				2003	\$0.04

2003 2002

1997

\$0.03

\$0.03



District	Fund	Account	Description	Year	Period Revenue
CITY OF	OAKRIE	OGE			
	50-5050	CITY OF OAKRIDGE			
		50-5050-27101	Revenue	2020	\$4,146.82
				2019	\$406.84
				2018	\$247.83
				2017	\$282.23
				2016	\$8.70
				2015	\$5.17
				2014	\$2.23
				2013	\$2.74
				2012	\$1.55
				2011	\$0.85
				2010	\$0.15
				2009	\$0.55
				2008	\$0.16
				2007	\$3.55
				2006	\$4.27
				2005	\$0.33
				2004	\$0.13
				2003	\$0.20
				2002	\$0.12
				1997	\$0.52
		50-5050-27102	Interest Revenue	2020	\$38.69
				2019	\$33.77
				2018	\$38.30
				2017	\$62.76
				2016	\$3.12
				2015	\$2.50
				2014	\$0.98
				2013	\$1.40
				2012 2011	\$0.90 \$0.55
				2010	\$0.33 \$0.12
				2009	\$0.12 \$0.43
				2009	\$0.43
				2007	\$3.26
				2006	\$4.21
				2005	\$0.34
				2003	\$0.15
				2004	\$0.13
				2003	\$0.24
				1997	(\$0.10)
		50-5050-27103	Refund Interest Revenue	2021	(\$74.87)
				Fund Total:	\$5,231.98



Fund Revenue Distribution For Period

From 04-01-2021 To 04-30-2021

District	Fund	Account	Description	Year	Period Revenue
				District Total:	\$5,231.98
				Totals by Year: 2021	(\$74.87)
				2020	\$4,185.51
				2019	\$440.61
				2018	\$286.13
				2017	\$344.99
				2016	\$11.82
				2015	\$7.67
				2014	\$3.21
				2013	\$4.14
				2012	\$2.45

2011

2010

2009

2008

2007

2006

2005

2004

2003

2002

1997

\$1.40

\$0.27

\$0.98

\$0.29

\$6.81

\$8.48

\$0.67

\$0.28

\$0.44

\$0.28

\$0.42



District	Fund	Account	Description	Year	Period Revenue
CITY OF	SPRING	FIELD			
	50-5055	CITY OF SPRINGFIELD			
		50-5055-27101	Revenue	2020	\$128,685.74
				2019	\$12,806.70
				2018	\$7,403.76
				2017	\$8,279.11
				2016	\$260.32
				2015	\$153.30
				2014	\$66.40
				2013	\$79.95
				2012	\$44.31
				2011	\$23.91
				2010	\$4.53
				2009	\$15.73
				2008	\$4.38
				2007	\$89.23
				2006	\$103.12
				2005	\$7.75
				2004	\$3.06
				2003	\$4.83
				2002	\$2.42
				1997	\$8.85
		50-5055-27102	Interest Revenue	2020	\$1,200.34
				2019	\$1,061.79
				2018	\$1,145.33
				2017	\$1,840.82
				2016	\$93.48
				2015	\$74.64
				2014	\$28.86
				2013	\$40.32
				2012	\$25.45
				2011	\$15.15
				2010	\$3.25
				2009	\$12.16
				2008	\$3.39
				2007	\$81.95
				2006	\$101.58
				2005	\$8.03
				2004	\$3.45
				2003	\$5.79
				2002	\$3.02
				1997	(\$1.80)
		50-5055-27103	Refund Interest Revenue	2021	(\$2,342.41)
				Fund Total:	\$161,451.99



Fund Revenue Distribution For Period

From 04-01-2021 To 04-30-2021

District Fund **Period Revenue** Account Description Year **District Total:** \$161,451.99 Totals by Year: 2021 (\$2,342.41) 2020 \$129,886.08 2019 \$13,868.49 2018 \$8,549.09 2017 \$10,119.93 2016 \$353.80 2015 \$227.94 2014 \$95.26 2013 \$120.27 2012 \$69.76 2011 \$39.06 2010 \$7.78 2009 \$27.89 2008 \$7.77 2007 \$171.18

2006

2005

2004

2003

2002

1997

\$204.70

\$15.78

\$6.51

\$10.62

\$5.44 \$7.05



District	Fund	Account	Description	Year	Period Revenue
CITY OF	VENET	A			
	50-506	CITY OF VENETA			
		50-5060-27101	Revenue	2020	\$6,323.44
				2019	\$612.84
				2018	\$377.54
				2017	\$435.30
				2016	\$13.14
				2015	\$7.76
				2014	\$3.13
				2013	\$3.74
				2012	\$2.20
				2011	\$1.21
				2010	\$0.22
				2009	\$0.72
				2008	\$0.20
				2007	\$4.44
				2006	\$4.98
				2005	\$0.35
				2004	\$0.13
				2003	\$0.17
				2002	\$0.11
				1997	\$0.37
		50-5060-27102	Interest Revenue	2020	\$58.98
				2019	\$50.78
				2018	\$58.41
				2017	\$96.80
				2016	\$4.73
				2015	\$3.79
				2014	\$1.36
				2013	\$1.89
				2012	\$1.27
				2011	\$0.76
				2010 2009	\$0.15 \$0.55
				2009	\$0.55 \$0.16
				2007	\$4.09
				2007	\$4.09 \$4.91
				2005	\$0.36
				2003	\$0.36 \$0.15
				2004	\$0.13 \$0.21
				2003	\$0.21 \$0.14
				1997	(\$0.08)
		50-5060-27103	Refund Interest Revenue	2021	(\$113.32)
				Fund Total:	\$7,968.08



Fund Revenue Distribution For Period

From 04-01-2021 To 04-30-2021

District	Fund	Account	Description	Yea	ear	Period Revenue
				District Tot	otal:	\$7,968.08
				Totals by Year: 202)21	(\$113.32)
				202)20	\$6,382.42
				201)19	\$663.62
				201)18	\$435.95
				201)17	\$532.10
				201	016	\$17.87
				201)15	\$11.55
				201)14	\$4.49
				201)13	\$5.63
				201)12	\$3.47
				201)11	\$1.97
				201	010	\$0.37
				200	009	\$1.27
				200	800	\$0.36
				200	007	\$8.53
				200	006	\$9.89
				200	005	\$0.71
				200	004	\$0.28

\$0.38

\$0.25

\$0.29

2003

2002 1997



District	Fund	Account	Description	Year	Period Revenue
CITY OF	WESTF	IR			
	50-5065	CITY OF WESTFIR			
		50-5065-27101	Revenue	2020	\$499.07
				2019	\$48.91
				2018	\$30.01
				2017	\$34.57
				2016	\$1.12
				2015	\$0.68
				2014	\$0.26
				2013	\$0.30
				2012	\$0.17
				2011	\$0.09
				2010	\$0.01
				2009	\$0.06
				2008	\$0.02
				2007	\$0.39
				2006	\$0.48
				2005	\$0.04
				2004	\$0.01
				2003	\$0.02
				2002	\$0.01
				1997	\$0.04
		50-5065-27102	Interest Revenue	2020	\$4.66
				2019	\$4.07
				2018	\$4.64
				2017	\$7.72
				2016	\$0.40
				2015	\$0.32
				2014	\$0.11
				2013	\$0.16
				2012	\$0.09
				2011	\$0.06
				2010	\$0.01
				2009	\$0.04
				2008	\$0.02
				2007	\$0.36
				2006	\$0.47
				2005	\$0.04
				2004	\$0.02
				2003	\$0.03
				2002	\$0.02
				1997	(\$0.01)
		50-5065-27103	Refund Interest Revenue	2021	(\$9.02)
				Fund Total:	\$630.47



Fund Revenue Distribution For Period

From 04-01-2021 To 04-30-2021

District	Fund	Account	Description	Year	Period Revenue
				District Total:	\$630.47
				Totals by Year: 2021	(\$9.02)
				2020	\$503.73
				2019	\$52.98
				2018	\$34.65
				2017	\$42.29
				2016	\$1.52
				2015	\$1.00
				2014	\$0.37
				2013	\$0.46
				2012	\$0.26
				2011	\$0.15
				2010	\$0.02
				2009	\$0.10
				2008	\$0.04
				2007	\$0.75
				2006	\$0.95
				2005	\$0.08
				2004	

2003

2002

1997

\$0.05

\$0.03

\$0.03



Fund Revenue Distribution For Period

District Fund	Account	Description	Year	Period Revenue
EUG TAX 13				
50-503	EUG TAX 13			
	50-5036-27101	Revenue	1997	\$0.01
	50-5036-27102	Interest Revenue	1997	\$0.00
			Fund Total:	\$0.01
			District Total:	\$0.01
			Totals by Year: 1997	\$0.01



Fund Revenue Distribution For Period

District Fund Account	Description	Year	Period Revenue
EUG93-06TD			
50-5039 EUG93-06TD			
50-5039-27101	Revenue	1997	\$0.01
		Fund Total:	\$0.01
		District Total:	\$0.01
		Totals by Year: 1997	\$0.01



Fund Revenue Distribution For Period

District Fund	Account	Description	Year	Period Revenue
EUGENE 10				_
50-5037	7 EUGENE 10 - GENERAL FUND			
	50-5037-27101	Revenue	1997	\$0.01
			Fund Total:	\$0.01
			District Total:	\$0.01
			Totals by Year: 1997	\$0.01



Fund Revenue Distribution For Period

District Fund Accou	unt	Description	Year	Period Revenue
EUGENE TD93-06				
50-5038 EU	GENE TD93-06			
50-50	38-27101	Revenue	1997	\$0.04
50-50	38-27102	Interest Revenue	1997	(\$0.01)
			Fund Total:	\$0.03
			District Total:	\$0.03
			Totals by Year: 1997	\$0.03



District	Fund	Account	Description	Year	Period Revenue
BAILEY	SPENCE	R RURAL FIRE PROTECTION DIS			
	60-600	4 BAILEY SPENCER RFPD			
		60-6004-27101	Revenue	2020	\$541.45
				2019	\$53.14
				2018	\$32.93
				2017	\$37.07
				2016	\$1.12
				2015	\$0.65
				2014	\$0.27
				2013	\$0.32
				2012	\$0.17
				2011	\$0.09
				2010	\$0.01
				2009	\$0.06
				2008	\$0.02
				2007	\$0.40
				2006	\$0.48
				2005	\$0.04
				2004	\$0.01
				2003	\$0.02
				2002	\$0.01
				1997	\$0.04
		60-6004-27102	Interest Revenue	2020	\$5.05
				2019	\$4.41
				2018	\$5.09
				2017	\$8.24
				2016	\$0.41
				2015	\$0.31
				2014	\$0.11
				2013	\$0.16
				2012	\$0.10
				2011	\$0.06
				2010	\$0.01
				2009	\$0.04
				2008	\$0.02
				2007	\$0.37
				2006	\$0.48
				2005	\$0.04
				2004	\$0.02
				2003	\$0.03
				2002	\$0.02
				1997	(\$0.01)
		60-6004-27103	Refund Interest Revenue	2021	(\$9.78)
				Fund Total:	\$683.48



Fund Revenue Distribution For Period

From 04-01-2021 To 04-30-2021

District	Fund	Account	Description	,	Year	Period Revenue
				District ¹	Total:	\$683.48
				Totals by Year:	2021	(\$9.78)
				:	2020	\$546.50
					2019	\$57.55
				:	2018	\$38.02
				:	2017	\$45.31
				:	2016	\$1.53
				:	2015	\$0.96
				:	2014	\$0.38
				:	2013	\$0.48
				:	2012	\$0.27
				:	2011	\$0.15
				:	2010	\$0.02
				:	2009	\$0.10
				:	2008	\$0.04
				:	2007	\$0.77
					2006	\$0.96
					2005	\$0.08
				:	2004	\$0.03

\$0.05

\$0.03

\$0.03

2003

2002 1997



District Fund	Account	Description	Year	Period Revenue
COBURG RUR	AL FIRE PROTECTION DISTRICT			
60-60	08 COBURG RFPD			
	60-6008-27101	Revenue	2020	\$2,623.17
			2019	\$251.05
			2018	\$148.69
			2017	\$140.46
			2016	\$4.31
			2015	\$2.55
			2014	\$0.99
			2013	\$1.15
			2012	\$0.70
			2011	\$0.37
			2010	\$0.08
			2009	\$0.24
			2008	\$0.07
			2007	\$1.63
			2006	\$1.96
			2005	\$0.15
			2004	\$0.06
			2003	\$0.09
			2003	\$0.05
			1997	\$0.18
	60-6008-27102	Interest Revenue	2020	\$24.48
	00-0006-27 102	interest Revenue	2019	\$20.79
				\$20.79
			2018	
			2017	\$31.23
			2016	\$1.54
			2015	\$1.22
			2014	\$0.42
			2013	\$0.56
			2012	\$0.39
			2011	\$0.23
			2010	\$0.04
			2009	\$0.19
			2008	\$0.06
			2007	\$1.51
			2006	\$1.92
			2005	\$0.16
			2004	\$0.07
			2003	\$0.11
			2002	\$0.06
			1997	(\$0.04)
	60-6008-27103	Refund Interest Revenue	2021	(\$46.63)
			Fund Total:	\$3,239.25
62-60				
	62-6008-27101	Revenue	2017	\$17.95
			2016	\$0.50
			2015	\$0.29
			2014	\$0.13
			2013	\$0.19
			2012	\$0.12
			2011	\$0.07
			2010	\$0.01



Fund Revenue Distribution For Period

District	Fund	Account	Description		Year	Period Revenue
		62-6008-27101	Revenue		2009	\$0.06
					2008	\$0.01
					2007	\$0.38
					2006	\$0.48
					2005	\$0.04
					2004	\$0.02
					2003	\$0.03
					1997	\$0.01
		62-6008-27102	Interest Revenue		2017	\$4.00
					2016	\$0.17
					2015	\$0.14
					2014	\$0.06
					2013	\$0.10
					2012	\$0.07
					2011	\$0.04
					2010	\$0.01
					2009	\$0.04
					2008	\$0.01
					2007	\$0.35
					2006	\$0.47 \$0.05
					2005	
					2004	\$0.02 \$0.04
					2003	\$0.04
		62-6008-27103	Refund Interest Revenue		1997 2021	\$0.00
		02-0000-27 103	Refund interest Revenue	F		(\$0.01)
					d Total:	\$25.85
				Distric	t Total:	\$3,265.10
				Totals by Year:	2021	(\$46.64)
					2020	\$2,647.65
					2019	\$271.84
					2018	\$171.68
					2017	\$193.64
					2016	\$6.52
					2015	\$4.20
					2014	\$1.60
					2013	\$2.00
					2012	\$1.28
					2012	\$0.71
					2011	\$0.71
						\$0.14 \$0.53
					2009	
					2008	\$0.15
					2007	\$3.87
					2006	\$4.83
					2005	\$0.40
					2004	\$0.17
					2003	\$0.27
					2002	\$0.11
					1997	\$0.15



Fund Revenue Distribution For Period

District Fun	d Account	Description	Year	Period Revenue				
CRESWELL F	CRESWELL RURAL FIRE PROTECTION DISTRICT							
60-6	012 CRESWELL RFPD							
	60-6012-27101	Revenue	2002	\$0.06				
			1997	\$0.20				
	60-6012-27102	Interest Revenue	2002	\$0.08				
			1997	(\$0.04)				
			Fund Total:	\$0.30				
			District Total:	\$0.30				
			Totals by Year: 2002	\$0.14				
			1997	\$0.16				



District	Fund	Account	Description	Year	Period Revenue
DEXTER	RURAL	FIRE PROTECTION DISTRICT			
	60-602	DEXTER RFPD			
		60-6020-27101	Revenue	2020	\$1,390.37
				2019	\$133.97
				2018	\$82.25
				2017	\$95.26
				2016	\$2.91
				2015	\$1.72
				2014	\$0.69
				2013	\$0.82
				2012	\$0.47
				2011	\$0.33
				2010	\$0.07
				2009	\$0.21
				2008	\$0.06
				2007	\$1.38
				2006	\$1.11
				2005	\$0.08
				2004	\$0.03
				2003	\$0.05
				2002	\$0.03
				1997	\$0.11
		60-6020-27102	Interest Revenue	2020	\$12.98
				2019	\$11.08
				2018	\$12.72
				2017	\$21.18
				2016	\$1.05
				2015	\$0.84
				2014	\$0.30
				2013	\$0.42
				2012	\$0.26
				2011	\$0.20
				2010	\$0.04
				2009	\$0.16
				2008	\$0.05
				2007	\$1.27
				2006	\$1.09
				2005	\$0.09
				2004	\$0.04
				2003	\$0.06
				2002	\$0.03
		60 6020 27402	Potund Interest Devenue	1997	(\$0.02)
		60-6020-27103	Refund Interest Revenue	2021	(\$24.81)
				Fund Total:	\$1,750.95



Run: 5/5/2021 7:55:09 AM

LANE COUNTY

Fund Revenue Distribution For Period

From 04-01-2021 To 04-30-2021

District	Fund	Account	Description	Year	Period Revenue
			District	Total:	\$1,750.95
			Totals by Year:	2021	(\$24.81)
				2020	\$1,403.35
				2019	\$145.05
				2018	\$94.97
				2017	\$116.44
				2016	\$3.96
				2015	\$2.56
				2014	\$0.99
				2013	\$1.24
				2012	\$0.73
				2011	\$0.53
				2010	\$0.11
				2009	\$0.37
				2008	\$0.11
				2007	\$2.65
				2006	\$2.20
				2005	\$0.17
				2004	\$0.07

\$0.11

\$0.06

\$0.09

2003 2002

1997



District	Fund	Account	Description	Year	Period Revenue
EUGENI	E RURAL	FIRE PROTECTION DISTRICT 1			
	60-6028	B EUGENE RFPD 1			
		60-6028-27101	Revenue	2020	\$1,504.37
				2019	\$145.52
				2018	\$90.13
				2017	\$101.51
				2016	\$3.14
				2015	\$1.83
				2014	\$0.71
				2013	\$0.80
				2012	\$0.39
				2011	\$0.18
				2010	\$0.03
				2009	\$0.13
				2008	\$0.04
				2007	\$1.14
				2006	\$1.34
				2005	\$0.10
				2004	\$0.03
				2003	\$0.06
				2002	\$0.03
				1997	\$0.12
		60-6028-27102	Interest Revenue	2020	\$14.04
				2019	\$12.08
				2018	\$13.95
				2017	\$22.57
				2016	\$1.13
				2015	\$0.89
				2014	\$0.31
				2013	\$0.40
				2012	\$0.22
				2011	\$0.12
				2010	\$0.02
				2009	\$0.11
				2008	\$0.04
				2007	\$1.05
				2006	\$1.32
				2005	\$0.11
				2004	\$0.03
				2003	\$0.07
				2002	\$0.05
				1997	(\$0.03)
		60-6028-27103	Refund Interest Revenue	2021	(\$26.94)
				Fund Total:	\$1,893.14



Fund Revenue Distribution For Period

From 04-01-2021 To 04-30-2021

istrict	Fund	Account	Description	Year	Period Revenue
			Di	istrict Total:	\$1,893.14
			Totals by Y	ear: 2021	(\$26.94)
				2020	\$1,518.41
				2019	\$157.60
				2018	\$104.08
				2017	\$124.08
				2016	\$4.27
				2015	\$2.72
				2014	\$1.02
				2013	\$1.20
				2012	\$0.61
				2011	\$0.30
				2010	\$0.05
				2009	\$0.24
				2008	\$0.08
				2007	\$2.19
				2006	\$2.66
				2005	\$0.21
				2004	\$0.06

\$0.13

\$0.08

\$0.09

2003

2002 1997



District	Fund	Account	Description	Year	Period Revenue
GOSHE	N RURAL	FIRE PROTECTION DISTRICT			
	60-6032	2 GOSHEN RFPD			
		60-6032-27101	Revenue	2020	\$2,077.55
				2019	\$254.39
				2018	\$156.93
				2017	\$179.50
				2016	\$5.59
				2015	\$3.30
				2014	\$1.33
				2013	\$1.63
				2012	\$0.91
				2011	\$0.38
				2010	\$0.08
				2009	\$0.24
				2008	\$0.07
				2007	\$1.63
				2006	\$1.84
				2005	\$0.14
				2004	\$0.05
				2003	\$0.08
				2002	\$0.05
				1997	\$0.18
		60-6032-27102	Interest Revenue	2020	\$19.39
				2019	\$21.09
				2018	\$24.28
				2017	\$39.89
				2016	\$2.01
				2015	\$1.60
				2014	\$0.56
				2013	\$0.81
				2012	\$0.52
				2011	\$0.23
				2010	\$0.04
				2009	\$0.19
				2008	\$0.06
				2007	\$1.51
				2006	\$1.82
				2005	\$0.14
				2004	\$0.06
				2003	\$0.10
				2002	\$0.06
		60-6032-27103	Refund Interest Revenue	1997 2021	(\$0.04) (\$43.18)
		00-0032-21 103	Refullu IIItelest Revellue		(\$43.18)
				Fund Total:	\$2,757.01



Fund Revenue Distribution For Period

From 04-01-2021 To 04-30-2021

istrict	Fund	Account	Description		Year	Period Revenue
				District	Total:	\$2,757.01
				Totals by Year:	2021	(\$43.18)
					2020	\$2,096.94
					2019	\$275.48
					2018	\$181.21
					2017	\$219.39
					2016	\$7.60
					2015	\$4.90
					2014	\$1.89
					2013	\$2.44
					2012	\$1.43
					2011	\$0.61
					2010	\$0.12
					2009	\$0.43
					2008	\$0.13
					2007	\$3.14
					2006	\$3.66
					2005	\$0.28

2004

2003

2002 1997 \$0.11

\$0.18 \$0.11

\$0.14



District	Fund	Account	Description	Year	Period Revenue
HAZELE	DELL RU	RAL FIRE PROTECTION DISTRICT			
	60-603	4 HAZELDELL RFPD			
		60-6034-27101	Revenue	2020	\$618.16
				2019	\$59.59
				2018	\$36.84
				2017	\$42.18
				2016	\$1.29
				2015	\$0.77
				2014	\$0.21
				2013	\$0.37
				2012	\$0.20
				2011	\$0.11
				2010	\$0.02
				2009	\$0.08
				2008	\$0.02
				2007	\$0.48
				2006	\$0.59
				2005	\$0.05
				2004	\$0.02
				2003	\$0.02
		60-6034-27102	Interest Revenue	2020	\$5.76
				2019	\$4.93
				2018	\$5.71
				2017	\$9.40
				2016	\$0.45
				2015	\$0.36
				2014	\$0.08
				2013	\$0.18
				2012	\$0.11
				2011	\$0.07
				2010	\$0.01
				2009	\$0.06
				2008	\$0.02
				2007	\$0.44
				2006	\$0.58
				2005	\$0.05
				2004	\$0.02
				2003	\$0.03
		60-6034-27103	Refund Interest Revenue	2021	(\$11.05)
				Fund Total:	\$778.21



Fund Revenue Distribution For Period From 04-01-2021 To 04-30-2021

District Fund Account Description Year Period Revenue

Distric	t Total:	\$778.21
Totals by Year:	2021	(\$11.05)
	2020	\$623.92
	2019	\$64.52
	2018	\$42.55
	2017	\$51.58
	2016	\$1.74
	2015	\$1.13
	2014	\$0.29
	2013	\$0.55
	2012	\$0.31
	2011	\$0.18
	2010	\$0.03
	2009	\$0.14
	2008	\$0.04
	2007	\$0.92
	2006	\$1.17
	2005	\$0.10
	2004	\$0.04
	2003	\$0.05



District	Fund	Account	Description	Year	Period Revenue
JUNCTI	ON CITY	RURAL FIRE PROTECTION DIST			
	60-6036	JUNCTION CITY RFPD			
		60-6036-27101	Revenue	2020	\$5,226.17
				2019	\$511.34
				2018	\$308.33
				2017	\$345.82
				2016	\$10.58
				2015	\$6.32
				2014	\$3.15
				2013	\$3.82
				2012	\$2.18
				2011	\$0.81
				2010	\$0.14
				2009	\$0.53
				2008	\$0.15
				2007	\$3.88
				2006	\$4.50
				2005	\$0.36
				2004	\$0.08
				2003	\$0.12
				2002	\$0.08
				1997	\$0.16
		60-6036-27102	Interest Revenue	2020	\$48.73
				2019	\$42.38
				2018	\$47.67
				2017	\$76.91
				2016	\$3.80
				2015	\$3.09
				2014	\$1.36
				2013	\$1.93
				2012	\$1.26
				2011	\$0.52
				2010	\$0.11
				2009	\$0.41
				2008	\$0.14
				2007	\$3.57
				2006	\$4.42
				2005	\$0.37
				2004	\$0.10
				2003	\$0.15
				2002	\$0.10
				1997	(\$0.03)
		60-6036-27103	Refund Interest Revenue	2021	(\$94.18)
				Fund Total:	\$6,571.33



Fund Revenue Distribution For Period

From 04-01-2021 To 04-30-2021

istrict	Fund	Account	Description	Year	Period Revenue
			Distric	t Total:	\$6,571.33
			Totals by Year:	2021	(\$94.18)
				2020	\$5,274.90
				2019	\$553.72
				2018	\$356.00
				2017	\$422.73
				2016	\$14.38
				2015	\$9.41
				2014	\$4.51
				2013	\$5.75
				2012	\$3.44
				2011	\$1.33
				2010	\$0.25
				2009	\$0.94
				2008	\$0.29
				2007	\$7.45
				2006	\$8.92
				2005	\$0.73
				2004	\$0.18

\$0.27

\$0.18

\$0.13

2003

2002 1997



District	Fund	Account	Description	Year	Period Revenue
LAKE C	REEK RU	JRAL FIRE PROTECTION DIST			
	60-6039	LAKE CREEK RFPD			
		60-6039-27101	Revenue	2020	\$457.92
				2019	\$44.75
				2018	\$27.35
				2017	\$32.11
				2016	\$1.01
				2015	\$0.61
				2014	\$0.24
				2013	\$0.28
				2012	\$0.16
				2011	\$0.08
				2010	\$0.01
				2009	\$0.06
				2008	\$0.02
				2007	\$0.37
				2006	\$0.44
				2005	\$0.03
				2004	\$0.01
				2003	\$0.02
				2002	\$0.01
				1997	\$0.04
		60-6039-27102	Interest Revenue	2020	\$4.29
				2019	\$3.69
				2018	\$4.25
				2017	\$7.14
				2016	\$0.37
				2015	\$0.30
				2014	\$0.11
				2013	\$0.14
				2012	\$0.09
				2011	\$0.05
				2010	\$0.01
				2009	\$0.04
				2008	\$0.01
				2007	\$0.34
				2006	\$0.44
				2005	\$0.04
				2004	\$0.02
				2003	\$0.02
				2002	\$0.02
				1997	(\$0.01)
		60-6039-27103	Refund Interest Revenue	2021	(\$8.24)
				Fund Total:	\$578.64



District Fund

LANE COUNTY

Account

Fund Revenue Distribution For Period

From 04-01-2021 To 04-30-2021

Description	Year	Period Revenue
	District Total:	\$578.64
	Totals by Year: 2021	(\$8.24)
	2020	\$462.21
	2019	\$48.44
	2018	\$31.60
	2017	\$39.25
	2016	\$1.38
	2015	\$0.91
	2014	\$0.35
	2013	\$0.42
	2012	\$0.25
	2011	\$0.13
	2010	\$0.02
	2009	\$0.10
	2008	\$0.03
	2007	\$0.71
	2006	\$0.88
	2005	\$0.07
	2004	\$0.03
	2003	\$0.04
		*

2002

1997

\$0.03

\$0.03




Run: 5/5/2021 7:55:09 AM

LANE COUNTY

Fund Revenue Distribution For Period

2015 \$12.79	District	Fund	Account	Description	Year	Period Revenue
60-6030-27101 Revenue 2016 \$21.74 2014 \$5.18 2013 2013 \$3.43 2012 \$3.43 2012 \$3.43 2011 \$1.88 2010 \$0.30 2009 \$1.21 2010 \$0.30 2009 \$1.21 2010 \$0.30 2009 \$1.21 2010 \$0.30 2009 \$1.22 2006 \$0.30 2007 \$7.67 2006 \$9.33 2005 \$0.70 2004 \$0.27 2003 \$0.41 2002 \$0.20 2004 \$0.27 2003 \$0.41 2002 \$0.20 2004 \$0.27 2003 \$0.41 2002 \$0.20 2004 \$0.27 2003 \$0.41 2002 \$0.20 2004 \$0.27 2003 \$0.41 2002 \$0.20 2004 \$0.27 2003 \$0.41 2002 \$0.20 2004 \$0.27 2004 \$0.27 2004 \$0.27 2004 \$0.27 2005 \$0.20 2007 \$7.67 2006 \$0.20 2007 \$7.67 2007 \$7.67 2008 \$0.20 2009 \$0.30 2009	LANE FI	IRE AUTH	IORITY			
Section Sect		60-6030	LANE COUNTY FIRE DISTRICT #1			
2014 \$5.18 2013 \$6.24 2012 \$3.43 2011 \$1.88 2010 \$0.36 2009 \$1.27 2008 \$0.36 2009 \$1.27 2008 \$0.36 2009 \$1.27 2006 \$9.33 2005 \$0.70 2004 \$0.27 2004 \$0.27 2004 \$0.27 2004 \$0.27 2004 \$0.27 2005 \$0.70 2004 \$0.27 2005 \$0.70 2004 \$0.27 2005 \$0.70 2004 \$0.27 2005 \$0.70 2004 \$0.27 2005 \$0.70 2004 \$0.27 2005 \$0.70 2004 \$0.27 2005 \$0.70 2004 \$0.27 2005 \$0.70 2005			60-6030-27101	Revenue	2016	\$21.74
2014 \$5.18 2013 \$6.24 2012 \$3.43 2011 \$1.88 2010 \$0.36 2009 \$1.27 2008 \$0.36 2009 \$1.27 2006 \$9.33 2005 \$0.70 2004 \$0.27 2004 \$0.27 2004 \$0.27 2004 \$0.27 2004 \$0.27 2005 \$0.70 2004 \$0.27 2005 \$0.70 2004 \$0.27 2005 \$0.70 2004 \$0.27 2003 \$0.41 2002 \$0.26 \$0.26 \$0.27 2003 \$0.41 \$0.27 2003 \$0.41 \$0.27 2005 \$0.27 \$0.28 \$0.27 \$0.28						\$12.79
2012 \$3.48 2011 \$1.88 2010 \$0.36 2008 \$1.21 2008 \$0.33 2007 \$7.87 2006 \$9.33 2005 \$0.70 2004 \$0.27 2004 \$0.27 2003 \$0.41 2002 \$0.26 2003 \$0.41 2002 \$0.26 2003 \$0.41 2002 \$0.26 2015 \$6.25 2014 \$2.25 2013 \$3.16 2012 \$1.99 2011 \$1.19 2011 \$1.19 2011 \$1.19 2011 \$1.19 2011 \$1.19 2010 \$0.25 2009 \$0.33 2006 \$9.18 2011 \$1.19 2010 \$0.25 2009 \$0.33 2009 \$0.36 2009 \$0.37 2006 \$9.18 2007 \$7.23 2007 \$7.23 2008 \$0.26 2009 \$0.30 2009 \$0.30 2009 \$0.30 2009 \$0.30 2009 \$0.30 2000 \$0.50 2001 \$1.99 2001 \$1.99 2001 \$1.99 2001 \$1.99 2002 \$0.32 2003 \$0.50 2004 \$0.31 2005 \$0.72 2004 \$0.31 2005 \$0.72 2006 \$0.91 2007 \$1.48 2017 \$1.48 2018 \$1.087 2016 \$1.60 2015 \$9.40 2011 \$1.22 2010 \$0.24 2011 \$1.22 2011 \$1.23 2011 \$1.22 2011 \$1.23 2012 \$2.36 2011 \$1.23 2012 \$2.36 2013 \$4.33 2015 \$2.36 2016 \$6.57 2017 \$1.243 2018 \$1.07 2019 \$0.243 2019 \$0.243 2011 \$1.23 2011 \$1.23 2012 \$2.36 2013 \$4.33 2015 \$0.243 2016 \$1.60 2017 \$1.243 2018 \$1.07 2018 \$1.07 2019 \$1.07 2019 \$1.07 2010 \$0.243 2010						\$5.18
1					2013	\$6.24
2010 50.36					2012	\$3.43
\$1.2008 \$0.35 \$0.35 \$0.35 \$0.35 \$0.35 \$0.35 \$0.35 \$0.35 \$0.35 \$0.35 \$0.35 \$0.35 \$0.35 \$0.35 \$0.35 \$0.35 \$0.35 \$0.35 \$0.35 \$0.37 \$0.30 \$0.35 \$0.3					2011	\$1.89
2008 30.35 2007 37.87					2010	\$0.36
2007 37.87					2009	\$1.21
2006 \$9.33					2008	\$0.35
100 100					2007	\$7.87
Company Comp					2006	\$9.33
1000 1000					2005	\$0.70
60-6030-27102 Interest Revenue 2016 \$7.81 60-6030-27102 Interest Revenue 2016 \$7.81 60-6030-27102 Interest Revenue 2016 \$7.81 60-6030-27102 \$1.99					2004	\$0.27
1997 \$0.88					2003	\$0.41
Interest Revenue					2002	\$0.26
2015 \$6.25					1997	\$0.88
2014 \$2.25			60-6030-27102	Interest Revenue	2016	\$7.81
2013 \$3.16 2012 \$1.98 2011 \$1.19 2010 \$0.25 2009 \$0.93 2008 \$0.28 2007 \$7.23 2006 \$9.19 2005 \$0.27 2004 \$0.31 2003 \$0.50 2004 \$0.31 2003 \$0.50 2002 \$0.32 2002 \$0.32 2002 \$0.32 2002 \$0.32 2002 \$0.32 2002 \$0.32 \$0.50 2002 \$0.32 \$0.50 \$0.28 \$0.20 \$0.28 \$0.28 \$0.28 \$0.29 \$0.28 \$0.20 \$0.28 \$0.20 \$0.28 \$0.20 \$0.28 \$0.20 \$0.28 \$0.20 \$0.28 \$0.20					2015	\$6.25
2012 \$1.98 2011 \$1.19 2010 \$0.25 2009 \$0.93 2008 \$0.22 2006 \$9.19 2005 \$0.72 2006 \$9.19 2005 \$0.72 2006 \$9.19 2005 \$0.72 2006 \$9.19 2005 \$0.72 2006 \$9.19 2007 \$0.28 2002 \$0.32 2002 \$0.32 2002 \$0.32 2002 \$0.32 2002 \$0.32 2002 \$0.32 2002 \$0.32 2002 \$0.32 2002 \$0.32 2002 \$0.32 2002 \$0.32 2002 \$0.32 2002 \$1.01 2002 \$1.01 2014 \$1.759.07 2016 \$1.610 2017 \$1.243.10 2016 \$1.610 2017 \$1.243.10 2018 \$1.087.82 2019 \$1.573 2010 \$0.24 2011 \$1.27 2010 \$0.24 2011 \$1.27 2010 \$0.24 2011 \$1.27 2010 \$0.24 2011 \$0.24 2011 \$0.24 2012 \$2.36 2011 \$0.24 2019 \$0.85 2008 \$0.24 2007 \$5.53 2008 \$0.24 2007 \$5.53 2007 \$5.53 2007 \$5.55 2008 \$0.24 2007 \$5.55						\$2.25
2012 \$1.98 2011 \$1.19 2010 \$0.25 2009 \$0.93 2008 \$0.22 2006 \$9.19 2005 \$0.72 2006 \$9.19 2005 \$0.72 2006 \$9.19 2005 \$0.72 2006 \$9.19 2005 \$0.72 2006 \$9.19 2007 \$0.28 2002 \$0.32 2002 \$0.32 2002 \$0.32 2002 \$0.32 2002 \$0.32 2002 \$0.32 2002 \$0.32 2002 \$0.32 2002 \$0.32 2002 \$0.32 2002 \$0.32 2002 \$0.32 2002 \$1.01 2002 \$1.01 2014 \$1.759.07 2016 \$1.610 2017 \$1.243.10 2016 \$1.610 2017 \$1.243.10 2018 \$1.087.82 2019 \$1.573 2010 \$0.24 2011 \$1.27 2010 \$0.24 2011 \$1.27 2010 \$0.24 2011 \$1.27 2010 \$0.24 2011 \$0.24 2011 \$0.24 2012 \$2.36 2011 \$0.24 2019 \$0.85 2008 \$0.24 2007 \$5.53 2008 \$0.24 2007 \$5.53 2007 \$5.53 2007 \$5.55 2008 \$0.24 2007 \$5.55					2013	\$3.16
2011 \$1.19 2010 \$0.25 2009 \$0.39 2008 \$0.28 2007 \$7.23 2006 \$9.19 2005 \$0.77 2006 \$9.19 2005 \$0.77 2006 \$0.28 2007 \$7.23 2006 \$0.28 2007 \$0.28 2007 \$0.28 2002 \$0.32 2002 \$0.32 2002 \$0.32 2002 \$0.32 2002 \$0.32 2002 \$0.32 2002 \$0.32 \$0.50 \$0.28 \$						\$1.98
2010 \$0.25 2009 \$0.93 2008 \$0.28 2007 \$7.23 2006 \$9.19 2005 \$0.72 2004 \$0.31 2003 \$0.50 2002 \$0.32 2002 \$0.32 2002 \$0.32 2002 \$0.32 2002 \$0.32 2002 \$0.32 2003 \$0.50 2002 \$0.32 2002 \$0.32 2003 \$0.50 2002 \$0.32 2003 \$0.50 2002 \$0.32 2002 \$0.32 2003 \$0.50 2002 \$0.32 2002 \$0.32 2002 \$0.32 2002 \$0.32 2002 \$0.32 2002 \$0.32 2002 \$0.32 2013 \$1.759.07 2016 \$1.61 2017 \$1.24 2016 \$1.61 2017 \$1.24 2018 \$0.94 2019 \$0.85 2010 \$0.24 2011 \$1.27 2010 \$0.24 2010 \$0.24 2011 \$1.27 2010 \$0.24 2010 \$0.24 2010 \$0.24 2010 \$0.24 2010 \$0.24 2010 \$0.24 2010 \$0.24 2010 \$0.25 2000 \$0.85 2008 \$0.24 2007 \$5.53						
2009 \$0.93						
2008 \$0.28 2007 \$7.23 2006 \$9.19 2005 \$0.72 2004 \$0.31 2003 \$0.50 2002 \$0.32 2002 \$0.32 2004 \$0.31 2003 \$0.50 2002 \$0.32 2002 \$0.32 2002 \$0.32 \$0.28 \$0.28 \$0.60 \$						\$0.93
2007 \$7.23 2006 \$9.19 2005 \$0.72 2004 \$0.31 2003 \$0.50 2002 \$0.32 2004 \$0.31 2003 \$0.50 2002 \$0.32 1997 \$0.18 \$0.60						\$0.28
Company						\$7.23
Company of the comp						\$9.19
Company of the comp						\$0.72
Company of the Comp						
Refund Interest Revenue 2002 1997 (\$0.18 1997						
1997 (\$0.18 60-6030-27103 Refund Interest Revenue 2021 (\$0.28 14.82 14						
Refund Interest Revenue 2021 (\$0.28						
Fund Total: \$114.82			60-6030-27103	Refund Interest Revenue		(\$0.28)
60-6040 LANE FIRE AUTHORITY 60-6040-27101 Revenue 2020 \$18,018.03 2019 \$1,759.07 2018 \$1,087.82 2017 \$1,243.10 2016 \$16.10 2015 \$9.40 2014 \$3.52 2013 \$4.33 2012 \$2.36 2011 \$1.27 2010 \$0.24 2011 \$1.27 2010 \$0.24 2010 \$0.24 2010 \$0.24 2010 \$0.24 2010 \$0.24 2010 \$0.25 2010 \$0.2						
2019 \$1,759.07 2018 \$1,087.82 2017 \$1,243.10 2016 \$16.10 2015 \$9.40 2014 \$3.52 2013 \$4.33 2012 \$2.36 2011 \$1.27 2010 \$0.24 2009 \$0.85 2008 \$0.24 2007 \$5.53 2006 \$6.57		60-6040	LANE FIRE AUTHORITY		i dila rotai.	ψ114.02
2019 \$1,759.07 2018 \$1,087.82 2017 \$1,243.10 2016 \$16.10 2015 \$9.40 2014 \$3.52 2013 \$4.33 2012 \$2.36 2011 \$1.27 2010 \$0.24 2009 \$0.85 2008 \$0.24 2007 \$5.53 2006 \$6.57			60-6040-27101	Revenue	2020	\$18,018.03
2018 \$1,087.82 2017 \$1,243.10 2016 \$16.10 2015 \$9.40 2014 \$3.52 2013 \$4.33 2012 \$2.36 2011 \$1.27 2010 \$0.24 2009 \$0.85 2008 \$0.24 2007 \$5.53 2006 \$6.57						
2017 \$1,243.10 2016 \$16.10 2015 \$9.40 2014 \$3.52 2013 \$4.33 2012 \$2.36 2011 \$1.27 2010 \$0.24 2009 \$0.85 2008 \$0.24 2007 \$5.53 2006 \$6.57						
2016 \$16.10 2015 \$9.40 2014 \$3.52 2013 \$4.33 2012 \$2.36 2011 \$1.27 2010 \$0.24 2009 \$0.85 2008 \$0.24 2007 \$5.53 2006 \$6.57						
2015 \$9.40 2014 \$3.52 2013 \$4.33 2012 \$2.36 2011 \$1.27 2010 \$0.24 2009 \$0.85 2008 \$0.24 2007 \$5.53 2006 \$6.57						
2014 \$3.52 2013 \$4.33 2012 \$2.36 2011 \$1.27 2010 \$0.24 2009 \$0.85 2008 \$0.24 2007 \$5.53 2006 \$6.57						
2013 \$4.33 2012 \$2.36 2011 \$1.27 2010 \$0.24 2009 \$0.85 2008 \$0.24 2007 \$5.53 2006 \$6.57						\$3.52
2012 \$2.36 2011 \$1.27 2010 \$0.24 2009 \$0.85 2008 \$0.24 2007 \$5.53 2006 \$6.57						
2011 \$1.27 2010 \$0.24 2009 \$0.85 2008 \$0.24 2007 \$5.53 2006 \$6.57						
2010 \$0.24 2009 \$0.85 2008 \$0.24 2007 \$5.53 2006 \$6.57						\$1.27
2009 \$0.85 2008 \$0.24 2007 \$5.53 2006 \$6.57						\$0.24
2008 \$0.24 2007 \$5.53 2006 \$6.57						
2007 \$5.53 2006 \$6.57						
2006 \$6.57						
						·



Fund Revenue Distribution For Period

District	Fund	Account	Description		Year	Period Revenue
		60-6040-27101	Revenue		2004	\$0.20
					2003	\$0.29
					2002	\$0.20
					1997	\$0.68
		60-6040-27102	Interest Revenue		2020	\$168.03
					2019	\$145.83
					2018	\$168.29
					2017	\$276.38
					2016	\$5.78
					2015	\$4.59
					2014	\$1.54
					2013	\$2.18
					2012	\$1.36
					2011	\$0.80
					2010	\$0.19
					2009	\$0.67
					2008	\$0.20
					2007	\$5.10
					2006	\$6.48
					2005	\$0.53
					2004	\$0.22
					2003	\$0.37
					2002	\$0.24
		60 6040 07400	Defined Interest Devenue		1997	(\$0.14)
		60-6040-27103	Refund Interest Revenue	-	2021	(\$324.09)
					d Total:	\$22,624.86
					t Total:	\$22,739.68
				Totals by Year:	2021	(\$324.37)
					2020	\$18,186.06
					2019	\$1,904.90
					2018	\$1,256.11
					2017	\$1,519.48
					2016	\$51.43
					2015	\$33.03
					2014	\$12.49
					2013	\$15.91
					2012	\$9.13
					2011	\$5.15
					2010	\$1.04
						\$3.66
					2009	
					2008	\$1.07
					2007	\$25.73
					2006	\$31.57
					2005	\$2.46
					2004	\$1.00
					2003	\$1.57
					2002	\$1.02
					1997	\$1.24



District	Fund	Account	Description	Year	Period Revenue
LORANI	E RURAL	FIRE PROTECTION DISTRICT			
	60-6042	LORANE RFPD			
		60-6042-27101	Revenue	2020	\$410.03
				2019	\$40.03
				2018	\$25.11
				2017	\$28.72
				2016	\$1.00
				2015	\$0.60
				2014	\$0.25
				2013	\$0.30
				2012	\$0.16
				2011	\$0.09
				2010	\$0.01
				2009	\$0.06
				2008	\$0.02
				2007	\$0.59
				2006	\$0.72
				2005	\$0.06
				2004	\$0.02
				2003	\$0.04
				2002	\$0.02
				1997	\$0.06
		60-6042-27102	Interest Revenue	2020	\$3.85
				2019	\$3.33
				2018	\$3.87
				2017	\$6.39
				2016	\$0.36
				2015	\$0.29
				2014	\$0.11
				2013	\$0.15
				2012	\$0.09
				2011	\$0.06
				2010	\$0.01
				2009	\$0.05
				2008	\$0.02
				2007	\$0.54
				2006	\$0.72
				2005	\$0.06
				2004	\$0.02
				2003	\$0.04
				2002	\$0.03
				1997	(\$0.01)
		60-6042-27103	Refund Interest Revenue	2021	(\$7.39)
				Fund Total:	\$520.48



Fund Revenue Distribution For Period

From 04-01-2021 To 04-30-2021

istrict	Fund	Account	Description		Year	Period Revenue
				Distric	t Total:	\$520.48
				Totals by Year:	2021	(\$7.39)
					2020	\$413.88
					2019	\$43.36
					2018	\$28.98
					2017	\$35.11
					2016	\$1.36
					2015	\$0.89
					2014	\$0.36
					2013	\$0.45
					2012	\$0.25
					2011	\$0.15
					2010	\$0.02
					2009	\$0.11
					2008	\$0.04
					2007	\$1.13
					2006	\$1.44
					2005	\$0.12
					2004	\$0.04

2003

2002

1997

\$0.08

\$0.05

\$0.05



District	Fund	Account	Description	Year	Period Revenue
LOWELI	L RURAL	FIRE PROTECTION DISTRICT			
	60-604	4 LOWELL RFPD			
		60-6044-27101	Revenue	2020	\$1,893.74
				2019	\$183.93
				2018	\$112.45
				2017	\$128.17
				2016	\$3.90
				2015	\$2.29
				2014	\$0.93
				2013	\$1.13
				2012	\$0.65
				2011	\$0.35
				2010	\$0.08
				2009	\$0.25
				2008	\$0.07
				2007	\$1.69
				2006	\$2.02
				2005	\$0.15
				2004	\$0.06
				2003	\$0.09
				2002	\$0.06
				1997	\$0.16
		60-6044-27102	Interest Revenue	2020	\$17.64
				2019	\$15.25
				2018	\$17.42
				2017	\$28.49
				2016	\$1.41
				2015	\$1.11
				2014	\$0.40
				2013	\$0.56
				2012	\$0.36
				2011	\$0.21
				2010	\$0.04
				2009	\$0.19
				2008	\$0.06
				2007	\$1.56
				2006	\$1.99
				2005	\$0.16
				2004	\$0.07
				2003	\$0.11
				2002	\$0.08
				1997	(\$0.03)
		60-6044-27103	Refund Interest Revenue	2021	(\$33.98)
				Fund Total:	\$2,385.27



Fund Revenue Distribution For Period

From 04-01-2021 To 04-30-2021

District	Fund	Account	Description	Year	Period Revenue
				District Total	\$2,385.27
				Totals by Year: 2021	(\$33.98)
				2020	\$1,911.38
				2019	\$199.18
				2018	\$129.87
				2017	\$156.66
				2016	\$5.31
				2015	\$3.40
				2014	\$1.33

2013

2012

2011

2010

2009

2008

2007

2006

2005

2004

2003

2002

1997

\$1.69

\$1.01

\$0.56

\$0.12

\$0.44

\$0.13

\$3.25

\$4.01

\$0.31

\$0.13

\$0.20

\$0.14

\$0.13



District Fur	nd Account	Description	Year	Period Revenue
MAPLETON	FIRE DEPARTMENT			
60-	6060 MAPLETON FIRE DISTRICT			
	60-6060-27101	Revenue	2020	\$343.43
			2019	\$33.83
			2018	\$21.25
			2017	\$36.02
			2016	\$1.12
			2015	\$0.65
			2014	\$0.25
			2013	\$0.32
			2012	\$0.18
			2011	\$0.09
			2010	\$0.02
			2009	\$0.06
			2008	\$0.02
			2007	\$0.44
			2006	\$0.35
			2005	\$0.03
			2004	\$0.01
			2003	\$0.02
			2002	\$0.01
			1997	\$0.03
	60-6060-27102	Interest Revenue	2020	\$3.22
			2019	\$2.79
			2018	\$3.29
			2017	\$8.04
			2016	\$0.41
			2015	\$0.31
			2014	\$0.11
			2013	\$0.16
			2012	\$0.10
			2011	\$0.06
			2010	\$0.01
			2009	\$0.06
			2008	\$0.02
			2007	\$0.41
			2006	\$0.35
			2005	\$0.03
			2004	\$0.01
			2003	\$0.02
			2002	\$0.01
	00 0000 07400	Defee distance : D	1997	(\$0.01)
	60-6060-27103	Refund Interest Revenue	2021	(\$6.24)
			Fund Total:	\$451.29



Fund Revenue Distribution For Period

From 04-01-2021 To 04-30-2021

District	Fund	Account	Description	Year	Period Revenue
			District	Total:	\$451.29
			Totals by Year:	2021	(\$6.24)
				2020	\$346.65
				2019	\$36.62
				2018	\$24.54
				2017	\$44.06
				2016	\$1.53
				2015	\$0.96
				2014	\$0.36
				2013	\$0.48
				2012	\$0.28
				2011	\$0.15
				2010	\$0.03
				2009	\$0.12
				2008	\$0.04
				2007	\$0.85
				2006	\$0.70
				2005	\$0.06
				2004	\$0.02

\$0.04

\$0.02

\$0.02

2003

2002 1997



District Fund	Account	Description	Year	Period Revenue
	RAL FIRE PROTECTION DISTRICT			
60-60				
	60-6072-27101	Revenue	2020	\$6,114.33
			2019	\$553.30
			2018	\$342.78
			2017	\$390.42
			2016	\$12.10
			2015	\$7.13
			2014	\$2.89
			2013	\$3.52
			2012	\$1.96
			2011	\$1.07
			2010	\$0.20
			2009	\$0.74
			2008	\$0.21
			2007	\$5.00
			2006	\$5.93
			2005	\$0.45
			2004	\$0.18
			2003	\$0.27
			2002	\$0.18
			1997	\$0.42
	60-6072-27102	Interest Revenue	2020	\$57.03
			2019	\$45.88
			2018	\$53.02
			2017	\$86.78
			2016	\$4.35
			2015	\$3.47
			2014	\$1.25
			2013	\$1.78
			2012	\$1.12
			2011	\$0.67
			2010	\$0.14
			2009	\$0.58
			2008	\$0.18
			2007	\$4.59
			2006	\$5.84
			2005	\$0.47
			2004	\$0.20
			2003	\$0.33
			2002	\$0.22
			1997	(\$0.08)
	60-6072-27103	Refund Interest Revenue	2021	(\$105.20)
60.00	72 MCKENZIE RFPD - BOND		Fund Total:	\$7,605.70
62-60		Davanua	4007	#0.00
	62-6072-27101	Revenue	1997	\$0.02
	62-6072-27102	Interest Revenue	1997	\$0.00
			Fund Total:	\$0.02



District Fund

LANE COUNTY

Account

Fund Revenue Distribution For Period

From 04-01-2021 To 04-30-2021

Description

Year

Period Revenue

District Total:		\$7,605.72
Totals by Year:	2021	(\$105.20)
	2020	\$6,171.36
	2019	\$599.18
	2018	\$395.80
	2017	\$477.20
	2016	\$16.45
	2015	\$10.60
	2014	\$4.14
	2013	\$5.30
	2012	\$3.08
	2011	\$1.74
	2010	\$0.34
	2009	\$1.32
	2008	\$0.39
	2007	\$9.59
	2006	\$11.77
	2005	\$0.92
	2004	\$0.38
	2003	\$0.60
	2002	\$0.40
	1997	\$0.36



District	Fund	Account	Description	Year	Period Revenue
MOHAW	/K VALLI	EY RURAL FIRE PROTECTION DIST			
	60-604	MOHAWK VALLEY RFPD			
		60-6045-27101	Revenue	2020	\$3,071.14
				2019	\$299.70
				2018	\$183.59
				2017	\$171.96
				2016	\$5.26
				2015	\$3.10
				2014	\$1.25
				2013	\$1.50
				2012	\$0.83
				2011	\$0.45
				2010	\$0.09
				2009	\$0.28
				2008	\$0.10
				2007	\$2.36
				2006	\$2.89
				2005	\$0.23
				2004	\$0.09
				2003	\$0.13
				2002	\$0.09
				1997	\$0.22
		60-6045-27102	Interest Revenue	2020	\$28.63
				2019	\$24.85
				2018	\$28.42
				2017	\$38.26
				2016	\$1.88
				2015	\$1.50
				2014	\$0.53
				2013	\$0.74
				2012	\$0.47
				2011	\$0.27
				2010	\$0.07
				2009	\$0.21
				2008	\$0.09
				2007	\$2.18
				2006	\$2.86
				2005	\$0.24
				2004	\$0.10
				2003	\$0.17
				2002	\$0.11
				1997	(\$0.04)
		60-6045-27103	Refund Interest Revenue	2021	(\$55.26)
				Fund Total:	\$3,821.54



Fund Revenue Distribution For Period

From 04-01-2021 To 04-30-2021

District	Fund	Account	Description	Ye	ear	Period Revenue
				District To	otal:	\$3,821.54
				Totals by Year: 20	021	(\$55.26)
				20	020	\$3,099.77
				20	019	\$324.55
				20	018	\$212.01
				20	017	\$210.22
				20	016	\$7.14
				20	015	\$4.60
				20	014	\$1.78
				20	013	\$2.24
				20	012	\$1.30
				20	011	\$0.72
				20	010	\$0.16
				20	009	\$0.49
				20	800	\$0.19
				20	007	\$4.54
				20	006	\$5.75
				20	005	\$0.47
					004	\$0.19

\$0.30

\$0.20

\$0.18

2003

2002 1997



District	Fund	Account	Description	Year	Period Revenue
		FIRE PROTECTION DISTRICT 5J			
(60-6046				
		60-6046-27101	Revenue	2020	
				2019	
				2018	
				2017	
				2016	
				2015	
				2014	
				2013	
				2012	
				2011	\$0.02
				2009	
				2007	
				2006	
				2005	
				1997	
		60-6046-27102	Interest Revenue	2020	
				2019	
				2018	
				2017	
				2016	
				2015	
				2014	
				2013	
				2012	
				2011	\$0.01
				2009	
				2007	
				2006	
				2005	
		00 00 10 07100	B (11) . B	1997	
		60-6046-27103	Refund Interest Revenue	2021	(\$2.04)
				Fund Total	: \$141.66
				District Total	: \$141.66
				Totals by Year: 2021	(\$2.04)
				2020	\$111.60
				2019	\$12.14
				2018	\$8.42
				2017	\$10.18
				2016	
				2015	
				2014	
				2013	
				2012	
				2012	\$0.03
				2009	
				2007	
				2006	
				2005	
				1997	\$0.01



District Fund	Account	Description	Year	Period Revenue
OREGON DEPT.	OF FORESTRY			
55-000	O OREGON DEPT. OF FORESTRY			
	55-0000-27101	Revenue	2020	\$1,084.13
			2019	\$103.34
			2018	\$66.76
			2017	\$60.48
			2016	\$1.88
			2015	\$1.11
			2014	\$0.46
			2013	\$0.62
			2012	\$0.34
			2011	\$0.18
			2010	\$0.03
			2009	\$0.12
			2008	\$0.04
			2007	\$0.81
			2006	\$0.98
			2005	\$0.07
			2004	\$0.03
			2003	\$0.05
			2002	\$0.03
			1997	\$0.68
	55-0000-27102	Interest Revenue	2020	\$10.12
			2019	\$8.54
			2018	\$10.33
			2017	\$13.43
			2016	\$0.68
			2015	\$0.54
			2014	\$0.21
			2013	\$0.32
			2012	\$0.20
			2011	\$0.11
			2010	\$0.02
			2009	\$0.09
			2008	\$0.03
			2007	\$0.74
			2006	\$0.96
			2005	\$0.08
			2004	\$0.03
			2003	\$0.06
			2002	\$0.03
			1997	(\$0.14)
	55-0000-27103	Refund Interest Revenue	2021	(\$19.24)
			Fund Total:	
55-000°	1 OREGON DEPT. OF FORESTRY		runa rotai:	\$1,349.28
00 000	55-0001-27101	Revenue	2020	\$1,261.51
			2019	\$126.56
			2018	\$80.80
			2017	\$62.54
			2016	\$1.98
			2015	\$1.21
			2014	\$0.50
			2013	\$0.62
				+ 3 =



District	Fund	Account	Description	Year	Period Revenue
		55-0001-27101	Revenue	2012	\$0.35
				2011	\$0.19
				2010	\$0.03
				2009	\$0.13
				2008	\$0.06
				2007	\$0.75
				2006	\$0.92
				2005	\$0.07
				2004	\$0.03
				2003	\$0.05
				2002	\$0.03
		55-0001-27102	Interest Revenue	2020	\$11.76
				2019	\$10.46
				2018	\$12.50
				2017	\$13.92
				2016	\$0.71
				2015	\$0.59
				2014	\$0.22
				2013	\$0.32
				2012	\$0.20
				2011	\$0.12
				2010	\$0.02
				2009	\$0.10
				2008	\$0.04
				2007	\$0.69
				2006	\$0.91
				2005	\$0.08
				2004	\$0.03
				2003 2002	\$0.06 \$0.03
		55-0001-27103	Refund Interest Revenue	2002	(\$23.09)
				Fund Total:	\$1,568.00
	55-000	2 OREGON DEPT. OF FORESTRY		i uliu Total.	ψ1,500.00
	33-000	55-0002-27101	Revenue	2020	\$1,779.12
		33-0002-27 101	Revenue	2019	\$1,779.12 \$176.01
				2019	\$97.54
				2017	\$125.22
				2016	\$3.80
				2015	\$2.23
				2014	\$0.94
				2013	\$1.17
				2012	\$0.64
				2011	\$0.34
				2010	\$0.07
				2009	\$0.22
				2008	\$0.07
				2007	\$1.48
				2006	\$1.84
				2005	\$0.14
				2004	\$0.06
				2003	\$0.09
				2002	\$0.05
		55-0002-27102	Interest Revenue	2020	\$16.61
			-	2019	\$14.59



District	Fund	Account	Description	Year	Period Revenue
		55-0002-27102	Interest Revenue	2018	\$15.11
				2017	\$27.82
				2016	\$1.37
				2015	\$1.08
				2014	\$0.41
				2013	\$0.58
				2012	\$0.35
				2011	\$0.21
				2010	\$0.04
				2009	\$0.18
				2008	\$0.05
				2007	\$1.36
				2006	\$1.82
				2005	\$0.14
				2004	\$0.06
				2003	\$0.11
				2002	\$0.07
		55-0002-27103	Refund Interest Revenue	2021	(\$32.28)
			•	Fund Total:	\$2,240.71
	55-0003	OREGON DEPT. OF FORESTR 55-0003-27101	Y Revenue	2020	\$2,296.15
		33 0003 27 101	Revenue	2019	\$229.14
				2018	\$129.43
				2017	\$154.02
				2016	\$4.91
				2015	\$2.85
				2014	\$1.17
				2013	\$1.45
				2012	\$0.82
				2011	\$0.45
				2010	\$0.09
				2009	\$0.30
				2008	\$0.13
				2007	\$1.65
				2006	\$2.05
				2005	\$0.16
				2004	\$0.06
				2003	\$0.10
				2002	\$0.06
		55-0003-27102	Interest Revenue	2020	\$21.43
		33 3333 2 2		2019	\$19.00
				2018	\$20.00
				2017	\$34.24
				2016	\$1.77
				2015	\$1.38
				2014	\$0.49
				2013	\$0.72
				2012	\$0.47
				2011	\$0.27
				2010	\$0.07
				2009	\$0.22
				2008	\$0.08
				2007	\$1.53
					Ψ1.00



Fund Revenue Distribution For Period

From 04-01-2021 To 04-30-2021

DRESON			110111 01 01 2021 10 01 00 2021			
District	Fund	Account	Description		Year	Period Revenue
		55-0003-27102	Interest Revenue		2005	\$0.17
					2004	\$0.07
					2003	\$0.12
					2002	\$0.08
		55-0003-27103	Refund Interest Revenue		2021	(\$41.84)
				Fund	l Total:	\$2,887.28
				Distric	t Total:	\$8,045.27
				Totals by Year:	2021	(\$116.45)
					2020	\$6,480.83
					2019	\$687.64
					2018	\$432.47
					2017	\$491.67
					2016	\$17.10
					2015	\$10.99
					2014	\$4.40
					2013	\$5.80
					2012	\$3.37
					2011	\$1.87
					2010	\$0.37
					2009	\$1.36
					2008	\$0.50
					2007	\$9.01
					2006	\$11.50
					2005	\$0.91
					2004	\$0.37
					2003	\$0.64
					2002	\$0.38

1997

\$0.54



District	Fund	Account	Description	Year	Period Revenue
PLEASA	NT HILL	RURAL FIRE PROTECTION DIST			
	60-6048	B PLEASANT HILL RFPD			
		60-6048-27101	Revenue	2020	\$1,551.44
				2019	\$149.45
				2018	\$92.14
				2017	\$107.35
				2016	\$3.28
				2015	\$1.92
				2014	\$0.76
				2013	\$0.93
				2012	\$0.52
				2011	\$0.27
				2010	\$0.04
				2009	\$0.18
				2008	\$0.05
				2007	\$1.14
				2006	\$1.35
				2005	\$0.11
				2004	\$0.04
				2003	\$0.06
				2002	\$0.04
				1997	\$0.14
		60-6048-27102	Interest Revenue	2020	\$14.47
				2019	\$12.39
				2018	\$14.26
				2017	\$23.86
				2016	\$1.18
				2015	\$0.96
				2014	\$0.34
				2013	\$0.48
				2012	\$0.29
				2011	\$0.17
				2010	\$0.03
				2009 2008	\$0.13 \$0.04
				2007 2006	\$1.06 \$1.34
					\$1.34 \$0.11
				2005 2004	\$0.11 \$0.05
				2004	\$0.05 \$0.08
				2003	\$0.05 \$0.05
				2002 1997	(\$0.03)
		60-6048-27103	Refund Interest Revenue	2021	(\$27.73)
				Fund Total:	\$1,954.74



Fund Revenue Distribution For Period

From 04-01-2021 To 04-30-2021

istrict	Fund	Account	Description	Year	Period Revenue
				oistrict Total:	\$1,954.74
			Totals by Y	ear: 2021	(\$27.73)
				2020	\$1,565.91
				2019	\$161.84
				2018	\$106.40
				2017	\$131.21
				2016	\$4.46
				2015	\$2.88
				2014	\$1.10
				2013	\$1.41
				2012	\$0.81
				2011	\$0.44
				2010	\$0.07
				2009	\$0.31
				2008	\$0.09
				2007	\$2.20
				2006	\$2.69
				2005	\$0.22
				2004	\$0.09

\$0.14

\$0.09

\$0.11

2003

2002 1997



District	Fund	Account	Description	Year	Period Revenue
SANTA	CLARA F	RURAL FIRE PROTECTION DIST			
	60-605	2 SANTA CLARA RFPD			
		60-6052-27101	Revenue	2020	\$4,063.62
				2019	\$397.43
				2018	\$246.20
				2017	\$281.51
				2016	\$8.73
				2015	\$5.17
				2014	\$1.47
				2013	\$2.83
				2012	\$1.55
				2011	\$0.84
				2010	\$0.15
				2009	\$0.53
				2008	\$0.09
				2007	\$2.33
				2006	\$2.84
				2005	\$0.22
				2004	\$0.09
				2003	\$0.13
				2002	\$0.08
				1997	\$0.34
		60-6052-27102	Interest Revenue	2020	\$37.91
				2019	\$32.94
				2018	\$38.09
				2017	\$62.60
				2016	\$3.14
				2015	\$2.50
				2014	\$0.63
				2013	\$1.44
				2012	\$0.90
				2011	\$0.54
				2010	\$0.12
				2009	\$0.41
				2008	\$0.08
				2007	\$2.14
				2006	\$2.81
				2005	\$0.23
				2004	\$0.10
				2003	\$0.17
				2002	\$0.11
		00 0050 07400	Defined between D	1997	(\$0.07)
		60-6052-27103	Refund Interest Revenue	2021	(\$73.23)
				Fund Total:	\$5,129.71



Fund Revenue Distribution For Period

From 04-01-2021 To 04-30-2021

District	Fund	Account	Description	Year	Period Revenue
			Distric	t Total:	\$5,129.71
			Totals by Year:	2021	(\$73.23)
				2020	\$4,101.53
				2019	\$430.37
				2018	\$284.29
				2017	\$344.11
				2016	\$11.87
				2015	\$7.67
				2014	\$2.10
				2013	\$4.27
				2012	\$2.45
				2011	\$1.38
				2010	\$0.27
				2009	\$0.94
				2008	\$0.17
				2007	\$4.47
				2006	\$5.65
				2005	\$0.45

2004

2003

2002 1997 \$0.19

\$0.30 \$0.19

\$0.27



District	Fund	Account	Description	Year	Period Revenue
SIUSLA	W VALLE	Y FIRE & RESCUE			
	60-6056	S SIUSLAW VALLEY FIRE & RESCUE			
		60-6056-27101	Revenue	2020	\$10,324.26
				2019	\$1,005.37
				2018	\$456.72
				2017	\$516.18
				2016	\$16.00
				2015	\$9.47
				2014	\$3.84
				2013	\$3.90
				2012	\$2.06
				2011	\$1.12
				2010	\$0.16
				2009	\$0.56
				2008	\$0.17
				2007	\$3.86
				2006	\$4.58
				2005	\$0.34
				2004	\$0.13
				2003	\$0.20
				2002	\$0.12
				1997	\$0.46
		60-6056-27102	Interest Revenue	2020	\$96.33
				2019	\$83.34
				2018	\$70.63
				2017	\$114.81
				2016	\$5.76
				2015	\$4.62
				2014	\$1.68
				2013	\$1.96
				2012	\$1.18
				2011	\$0.70
				2010	\$0.12
				2009	\$0.44
				2008	\$0.14
				2007	\$3.54
				2006	\$4.52
				2005	\$0.36
				2004	\$0.15
				2003	\$0.25
				2002	\$0.16
				1997	(\$0.09)
		60-6056-27103	Refund Interest Revenue	2021	(\$185.09)
				Fund Total:	\$12,555.01



Fund Revenue Distribution For Period

From 04-01-2021 To 04-30-2021

istrict	Fund	Account	Description	Yea	ear	Period Revenue
				District Tot	otal:	\$12,555.01
				Totals by Year: 202	21	(\$185.09)
				202	20	\$10,420.59
				201	19	\$1,088.71
				201	18	\$527.35
				201	17	\$630.99
				201	16	\$21.76
				201	15	\$14.09
				201	14	\$5.52
				201	13	\$5.86
				201	12	\$3.24
				201	11	\$1.82
				201	10	\$0.28
				200	009	\$1.00
				200	800	\$0.31
				200	07	\$7.40
				200	006	\$9.10
				200	05	\$0.70
				200	004	\$0.28

2003

2002 1997 \$0.45 \$0.28

\$0.37



Fund Revenue Distribution For Period

From 04-01-2021 To 04-30-2021

District	Fund	Account	Description	Year	Period Revenue
SOUTH	LANE CO	OUNTY FIRE & RESCU	E		
	60-6065	SOUTH LANE COU	INTY FIRE & RESCUE		
		60-6065-27101	Revenue	2020	\$13,930.05
				2019	\$1,350.43
				2018	\$842.00
				2017	\$962.26
				2016	\$29.61
				2015	\$14.44
				2014	\$5.73
				2013	\$6.98
				2012	\$2.75
				2011	\$1.49
				2010	\$0.28
				2009	\$0.94
				2008	\$0.27
				2007	\$6.22
				2006	\$7.33
				2005	\$0.56
				2004	\$0.21
				2003	\$0.33
		60-6065-27102	Interest Revenue	2020	\$129.94
				2019	\$111.95
				2018	\$130.24
				2017	\$213.96
				2016	\$10.64
				2015	\$7.04
				2014	\$2.48
				2013	\$3.53
				2012	\$1.56
				2011	\$0.95
				2010	\$0.21
				2009	\$0.74
				2008	\$0.22
				2007	\$5.72
				2006	\$7.23
				2005	\$0.58
				2004	\$0.24
				2003	\$0.38
		60-6065-27103	Refund Interest Revenue	2021	(\$249.68)
				Fund Total:	\$17,539.81



Fund Revenue Distribution For Period From 04-01-2021 To 04-30-2021

District Fund Account Description Year Period Revenue

t Total:	\$17,539.81
2021	(\$249.68)
2020	\$14,059.99
2019	\$1,462.38
2018	\$972.24
2017	\$1,176.22
2016	\$40.25
2015	\$21.48
2014	\$8.21
2013	\$10.51
2012	\$4.31
2011	\$2.44
2010	\$0.49
2009	\$1.68
2008	\$0.49
2007	\$11.94
2006	\$14.56
2005	\$1.14
2004	\$0.45
2003	\$0.71
	2020 2019 2018 2017 2016 2015 2014 2013 2012 2011 2010 2009 2008 2007 2006 2005 2004



Fund Revenue Distribution For Period

From 04-01-2021 To 04-30-2021

District	Fund	Account	Description	Year	Period Revenue
SOUTHE	RN LAN	E COUNTY FIRE PROTE	CTION DIS		
	60-6064	SOUTHERN LANE C	OUNTY FIRE PROTECTION DISTRICT		
		60-6064-27101	Revenue	2002	\$0.07
				1997	\$0.27
		60-6064-27102	Interest Revenue	2002	\$0.09
				1997	(\$0.05)
				Fund Total:	\$0.38
				District Total:	\$0.38
				Totals by Year: 2002	\$0.16
				1997	\$0.22



District	Fund	Account	Description	Year	Period Revenue
SWISSH	IOME DE	ADWOOD RURAL FIRE PROTECTION			
	60-6068	S SWISSHOME DEADWOOD RFPD			
		60-6068-27101	Revenue	2020	\$294.05
				2019	\$28.72
				2018	\$13.83
				2017	\$15.92
				2016	\$0.50
				2015	\$0.29
				2014	\$0.11
				2013	\$0.14
				2012	\$0.08
				2011	\$0.04
				2010	\$0.01
				2009	\$0.02
				2008	\$0.01
				2007	\$0.22
				2006	\$0.24
				2005	\$0.02
				2004	\$0.01
				2003	\$0.01
				1997	\$0.03
		60-6068-27102	Interest Revenue	2020	\$2.74
				2019	\$2.38
				2018	\$2.10
				2017	\$3.55
				2016	\$0.17
				2015	\$0.14
				2014	\$0.05
				2013	\$0.08
				2012	\$0.05
				2011	\$0.03
				2010	\$0.01
				2009	\$0.02
				2007	\$0.20
				2006	\$0.24
				2005	\$0.02
				2004	\$0.01
				2003	\$0.01
				2002	\$0.01
				1997	(\$0.01)
		60-6068-27103	Refund Interest Revenue	2021	(\$5.29)
				Fund Total:	\$360.76



District Fund

LANE COUNTY

Account

Fund Revenue Distribution For Period

Description

From 04-01-2021 To 04-30-2021

District To	tal:	\$360.7	6
Totals by Year: 20	21	(\$5.2	9)
20	20	\$296.7	9
20	19	\$31.1	0
20	18	\$15.9	3
20	17	\$19.4	7
20	16	\$0.6	7
20	15	\$0.4	3
20	14	\$0.1	6
20	13	\$0.2	2
20	12	\$0.1	3
20	11	\$0.0	7
20	10	\$0.0	2
20	09	\$0.0	4
20	80	\$0.0	1
20	07	\$0.4	2
20	06	\$0.4	8
20	05	\$0.0	4
20	04	\$0.0	2
20	03	\$0.0	2
20	02	\$0.0	1
19	97	\$0.0	2

Year

Period Revenue



District	Fund	Account	Description	Year	Period Revenue
UPPER	MCKENZ	ZIE RURAL FIRE PROTECTION DIS			
	60-607	5 UPPER MCKENZIE RFPD			
		60-6075-27101	Revenue	2020	\$945.35
				2019	\$89.54
				2018	\$55.14
				2017	\$64.47
				2016	\$2.00
				2015	\$1.17
				2014	\$0.47
				2013	\$0.58
				2012	\$0.22
				2011	\$0.12
				2010	\$0.02
				2009	\$0.06
				2008	\$0.02
				2007	\$0.44
				2006	\$0.31
				2005	\$0.04
				2004	\$0.02
				2003	\$0.02
				2002	\$0.02
				1997	\$0.04
		60-6075-27102	Interest Revenue	2020	\$8.83
				2019	\$7.46
				2018	\$8.55
				2017	\$14.34
				2016	\$0.71
				2015	\$0.57
				2014	\$0.22
				2013	\$0.30
				2012	\$0.13
				2011	\$0.08
				2010	\$0.01
				2009	\$0.06
				2008	\$0.02
				2007	\$0.41
				2006	\$0.30
				2005	\$0.04
				2004	\$0.02
				2003	\$0.03
				2002	\$0.02
		60-6075-27103	Refund Interest Revenue	1997 2021	(\$0.01) (\$16.74)
		00-00/3-2/103	Keluliu liitelest Kevellue		 -
				Fund Total:	\$1,185.40



Fund Revenue Distribution For Period

From 04-01-2021 To 04-30-2021

istrict	Fund	Account	Description	Year	Period Revenue
				District Total:	\$1,185.40
				Totals by Year: 2021	(\$16.74)
				2020	\$954.18
				2019	\$97.00
				2018	\$63.69
				2017	\$78.81
				2016	\$2.71
				2015	\$1.74
				2014	\$0.69
				2013	\$0.88
				2012	\$0.35
				2011	\$0.20
				2010	\$0.03
				2009	\$0.12
				2008	\$0.04
				2007	\$0.85
				2006	\$0.61
				2005	\$0.08
				2004	\$0.04

\$0.05

\$0.04

\$0.03

2003

2002 1997



District	Fund	Account	Description	Year	Period Revenue
WILLAK	ENZIE R	URAL FIRE PROTECTION DIST			
	60-6080) WILLAKENZIE RFPD			
		60-6080-27101	Revenue	2020	\$2,218.63
				2019	\$216.73
				2018	\$134.04
				2017	\$152.97
				2016	\$4.74
				2015	\$2.82
				2014	\$1.17
				2013	\$1.50
				2012	\$0.83
				2011	\$0.45
				2010	\$0.09
				2009	\$0.29
				2008	\$0.08
				2007	\$1.92
				2006	\$2.33
				2005	\$0.18
				2004	\$0.07
				2003	\$0.12
				2002	\$0.06
				1997	\$0.28
		60-6080-27102	Interest Revenue	2020	\$20.64
				2019	\$17.97
				2018	\$20.76
				2017	\$34.00
				2016	\$1.69
				2015	\$1.36
				2014	\$0.49
				2013	\$0.74
				2012	\$0.47
				2011	\$0.27
				2010	\$0.07
				2009	\$0.22
				2008	\$0.06
				2007	\$1.77
				2006	\$2.30
				2005	\$0.19
				2004	\$0.08
				2003	\$0.15
				2002	\$0.08
				1997	(\$0.06)
		60-6080-27103	Refund Interest Revenue	2021	(\$39.96)
				Fund Total:	\$2,802.59



Fund Revenue Distribution For Period

From 04-01-2021 To 04-30-2021

istrict	Fund	Account	Description	Year	Period Revenue
			Distric	t Total:	\$2,802.59
			Totals by Year:	2021	(\$39.96)
				2020	\$2,239.27
				2019	\$234.70
				2018	\$154.80
				2017	\$186.97
				2016	\$6.43
				2015	\$4.18
				2014	\$1.66
				2013	\$2.24
				2012	\$1.30
				2011	\$0.72
				2010	\$0.16
				2009	\$0.51
				2008	\$0.14
				2007	\$3.69
				2006	\$4.63
				2005	\$0.37
				2004	\$0.15

\$0.27

\$0.14

\$0.22

2003

2002 1997



District	Fund	Account	Description	Year	Period Revenue
ZUMWA	LT RUR	AL FIRE PROTECTION DISTRICT			
	60-6084	ZUMWALT RFPD			
		60-6084-27101	Revenue	2020	\$1,212.06
				2019	\$118.80
				2018	\$75.25
				2017	\$85.28
				2016	\$2.72
				2015	\$1.53
				2014	\$0.58
				2013	\$0.72
				2012	\$0.40
				2011	\$0.21
				2010	\$0.03
				2009	\$0.13
				2008	\$0.04
				2007	\$0.96
				2006	\$1.18
				2005	\$0.09
				2004	\$0.04
				2003	\$0.06
				2002	\$0.03
				1997	\$0.12
		60-6084-27102	Interest Revenue	2020	\$11.30
				2019	\$9.86
				2018	\$11.66
				2017	\$18.96
				2016	\$0.98
				2015	\$0.76
				2014	\$0.27
				2013	\$0.36
				2012	\$0.23
				2011	\$0.13
				2010	\$0.02
				2009	\$0.11
				2008	\$0.03
				2007	\$0.88
				2006	\$1.17
				2005	\$0.10
				2004	\$0.04
				2003	\$0.06
				2002	\$0.05
				1997	(\$0.03)
		60-6084-27103	Refund Interest Revenue	2021	(\$21.88)
				Fund Total:	\$1,535.29



Run: 5/5/2021 7:55:09 AM

LANE COUNTY

Fund Revenue Distribution For Period

From 04-01-2021 To 04-30-2021

District	Fund	Account	Description	`	Year	Period Revenue
				District 1	Total:	\$1,535.29
				Totals by Year: 2	2021	(\$21.88)
				2	2020	\$1,223.36
				2	2019	\$128.66
				2	2018	\$86.91
				2	2017	\$104.24
				2	2016	\$3.70
				2	2015	\$2.29
				2	2014	\$0.85
				2	2013	\$1.08
				2	2012	\$0.63
				2	2011	\$0.34
				2	2010	\$0.05
				2	2009	\$0.24
				2	2008	\$0.07
				2	2007	\$1.84
				2	2006	\$2.35
				2	2005	\$0.19
				2	2004	\$0.08

\$0.12

\$0.08

\$0.09

2003

2002 1997



District	Fund	Account	Description	Year	Period Revenue
FERN R	IDGE LIE	BRARY DISTRICT			
	69-692	FERN RIDGE LIBRARY DISTRICT			
		69-6925-27101	Revenue	2020	\$2,671.60
				2019	\$258.64
				2018	\$158.87
				2017	\$181.68
				2016	\$4.80
				2015	\$2.77
				2014	\$1.12
				2013	\$1.30
				2012	\$0.74
				2011	\$0.41
				2010	\$0.08
				2009	\$0.27
				2008	\$0.07
				2007	\$1.72
				2006	\$2.04
				2005	\$0.15
				2004	\$0.03
				2003	\$0.05
				2002	\$0.05
				1997	\$0.11
		69-6925-27102	Interest Revenue	2020	\$24.92
				2019	\$21.43
				2018	\$24.59
				2017	\$40.41
				2016	\$1.72
				2015	\$1.34
				2014	\$0.48
				2013	\$0.64
				2012 2011	\$0.42 \$0.25
				2010	\$0.25 \$0.05
				2010	\$0.05 \$0.21
				2009	\$0.06
				2007	\$1.59
				2006	\$2.01
				2005	\$0.16
				2003	\$0.04
				2004	\$0.04
				2003	\$0.06
				1997	(\$0.02)
		69-6925-27103	Refund Interest Revenue	2021	(\$47.85)
				Fund Total:	\$3,359.07



Fund Revenue Distribution For Period

From 04-01-2021 To 04-30-2021

istrict	Fund	Account	Description	Year	Period Revenue
			Distric	t Total:	\$3,359.07
			Totals by Year:	2021	(\$47.85)
				2020	\$2,696.52
				2019	\$280.07
				2018	\$183.46
				2017	\$222.09
				2016	\$6.52
				2015	\$4.11
				2014	\$1.60
				2013	\$1.94
				2012	\$1.16
				2011	\$0.66
				2010	\$0.13
				2009	\$0.48
				2008	\$0.13
				2007	\$3.31
				2006	\$4.05
				2005	\$0.31
				2004	\$0.07

\$0.11

\$0.11

\$0.09

2003 2002

1997



District Fun	d Account	Description	Year	Period Revenue
LANE LIBRAF	RY DISTRICT			
69-6	950 LANE LIBRARY DISTRIC	ст		
	69-6950-27101	Revenue	2020	\$1,651.06
			2019	\$161.21
			2018	\$99.01
			2017	\$111.18
			2016	\$3.42
			2015	\$2.00
			2014	\$0.79
			2013	\$0.98
			2012	\$0.56
			2011	\$0.28
			2010	\$0.04
			2009	\$0.18
			2008	\$0.05
			2007	\$1.17
			2006	\$1.38
			2005	\$0.10
	69-6950-27102	Interest Revenue	2020	\$15.41
			2019	\$13.36
			2018	\$15.32
			2017	\$24.72
			2016	\$1.23
			2015	\$0.98
			2014	\$0.34
			2013	\$0.50
			2012	\$0.30
			2011	\$0.18
			2010	\$0.03
			2009	\$0.13
			2008	\$0.05
			2007	\$1.08
			2006	\$1.37
			2005	\$0.11
	69-6950-27103	Refund Interest Revenue	2021	(\$29.74)
			Fund Total:	\$2,078.78



Fund Revenue Distribution For Period

From 04-01-2021 To 04-30-2021

District	Fund	Account	Description	Year	Period Revenue
			District 1	Total:	\$2,078.78
			Totals by Year: 2	2021	(\$29.74)
				2020	\$1,666.47
				2019	\$174.57
				2018	\$114.33
				2017	\$135.90
				2016	\$4.65
				2015	\$2.98
				2014	\$1.13
				2013	\$1.48
				2012	\$0.86
				2011	\$0.46
				2010	\$0.07
				2009	\$0.31
				2008	\$0.10
				2007	\$2.25

2006

2005

\$2.75

\$0.21



District	Fund	Account	Description	Year	Period Revenue
SIUSLA	W PUBLI	C LIBRARY DISTRICT			
	69-6975	S SIUSLAW PUBLIC LIBRARY DISTRIC	СТ		
		69-6975-27101	Revenue	2020	\$3,823.98
				2019	\$372.91
				2018	\$228.61
				2017	\$260.62
				2016	\$8.06
				2015	\$4.76
				2014	\$1.95
				2013	\$2.39
				2012	\$1.33
				2011	\$0.73
				2010	\$0.13
				2009	\$0.46
				2008	\$0.16
				2007	\$3.51
				2006	\$4.22
				2005	\$0.32
				2004	\$0.12
				2003	\$0.19
				2002	\$0.11
				1997	\$0.44
		69-6975-27102	Interest Revenue	2020	\$35.68
				2019	\$30.91
				2018	\$35.38
				2017	\$57.95
				2016	\$2.89
				2015	\$2.32
				2014	\$0.83
				2013	\$1.22
				2012	\$0.76
				2011	\$0.47
				2010	\$0.10
				2009	\$0.36
				2008	\$0.13
				2007	\$3.24
				2006	\$4.15
				2005	\$0.33
				2004	\$0.14
				2003	\$0.23
				2002	\$0.15
				1997	(\$0.09)
		69-6975-27103	Refund Interest Revenue	2021	(\$68.81)
				Fund Total:	\$4,823.34



Fund Revenue Distribution For Period

From 04-01-2021 To 04-30-2021

District	Fund	Account	Description	Year	Period Revenue
			Distric	t Total:	\$4,823.34
			Totals by Year:	2021	(\$68.81)
				2020	\$3,859.66
				2019	\$403.82
				2018	\$263.99
				2017	\$318.57
				2016	\$10.95
				2015	\$7.08
				2014	\$2.78
				2013	\$3.61
				2012	\$2.09
				2011	\$1.20
				2010	\$0.23
				2009	\$0.82
				2008	\$0.29
				2007	\$6.75
				2006	\$8.37
				2005	\$0.65

2004

2003

2002 1997 \$0.26

\$0.42 \$0.26

\$0.35



District	Fund	Account	Description	Year	Period Revenue
RIVER F	ROAD PA	RK & RECREATION DISTRI	ст		
	70-701	0 RIVER ROAD PARK & R	ECREATION DISTRICT		
		70-7010-27101	Revenue	2020	\$7,404.23
				2019	\$722.98
				2018	\$449.94
				2017	\$510.90
				2016	\$15.91
				2015	\$9.41
				2014	\$4.16
				2013	\$5.18
				2012	\$2.87
				2011	\$1.56
				2010	\$0.31
				2009	\$0.98
				2008	\$0.25
				2007	\$5.99
				2006	\$7.31
				2005	\$0.58
				2004	\$0.23
				2003	\$0.36
				2002	\$0.23
				1997	\$0.92
		70-7010-27102	Interest Revenue	2020	\$69.04
				2019	\$59.93
				2018	\$69.57
				2017	\$113.60
				2016	\$5.71
				2015	\$4.59
				2014	\$1.80
				2013	\$2.60
				2012	\$1.65
				2011	\$0.99
				2010	\$0.21
				2009	\$0.76
				2008	\$0.22
				2007	\$5.51
				2006	\$7.21
				2005	\$0.60
				2004	\$0.27
				2003	\$0.44
				2002	\$0.29
				1997	(\$0.19)
		70-7010-27103	Refund Interest Revenue	2021	(\$133.33)
				Fund Total:	\$9,355.77



Fund Revenue Distribution For Period

From 04-01-2021 To 04-30-2021

istrict	Fund	Account	Description	Yea	ar	Period Revenue
				District Tota	tal:	\$9,355.77
				Totals by Year: 202	21	(\$133.33)
				2020	20	\$7,473.27
				2019	19	\$782.91
				2018	18	\$519.51
				2017	17	\$624.50
				2016	16	\$21.62
				2015	15	\$14.00
				2014	14	\$5.96
				2013	13	\$7.78
				2012	12	\$4.52
				201	11	\$2.55
				2010	10	\$0.52
				2009	09	\$1.74
				2008	08	\$0.47
				2007	07	\$11.50
				2006	06	\$14.52
				2009	05	\$1.18
				2004	04	\$0.50

\$0.80

\$0.52

\$0.73

2003

2002 1997



District Fund	Account	Description	Year	Period Revenue
WILLAMALANE	E PARK & RECREATION DIST	RICT		
70-70	20 WILLAMALANE PARK 8	RECREATION DISTRICT		
	70-7020-27101	Revenue	2020	\$42,760.37
			2019	\$4,263.76
			2018	\$2,659.85
			2017	\$3,047.79
			2016	\$95.28
			2015	\$56.13
			2014	\$23.79
			2013	\$29.41
			2012	\$13.54
			2011	\$7.29
			2010	\$1.37
			2009	\$4.71
			2008	\$1.40
			2007	\$33.29
			2006	\$39.49
			2005	\$3.18
			2004	\$1.26
			2003	\$1.99
			2002	\$1.24
			1997	\$3.94
	70-7020-27102	Interest Revenue	2020	\$398.82
			2019	\$353.48
			2018	\$411.48
			2017	\$677.64
			2016	\$34.22
			2015	\$27.35
			2014	\$10.33
			2013	\$14.84
			2012	\$7.76
			2011	\$4.63
			2010	\$0.98
			2009	\$3.64
			2008	\$1.20
			2007	\$30.59
			2006	\$38.89
			2005	\$3.30
			2004	\$1.42
			2003	\$2.39
			2002	\$1.54
			1997	(\$0.80)
	70-7020-27103	Refund Interest Revenue	2021	(\$779.87)
			Fund Total:	\$54,292.91



Fund Revenue Distribution For Period

From 04-01-2021 To 04-30-2021

istrict	Fund	Account	Description	Year	Period Revenue
			Dist	rict Total:	\$54,292.91
			Totals by Yea	ır: 2021	(\$779.87)
				2020	\$43,159.19
				2019	\$4,617.24
				2018	\$3,071.33
				2017	\$3,725.43
				2016	\$129.50
				2015	\$83.48
				2014	\$34.12
				2013	\$44.25
				2012	\$21.30
				2011	\$11.92
				2010	\$2.35
				2009	\$8.35
				2008	\$2.60
				2007	\$63.88
				2006	\$78.38
				2005	\$6.48

2004

2003

2002 1997 \$2.68

\$4.38 \$2.78

\$3.14



Fund Revenue Distribution For Period

From 04-01-2021 To 04-30-2021

CRESCH			10111 04-01-2021 10 04-30-2021		
District	Fund	Account	Description	Year	Period Revenue
ALSEA S	SCHOOL	DISTRICT 7J			
	45-4114	ALSEA SCHOOL DISTRICT 7J			
		45-4114-27101	Revenue	2020	\$37.38
				2019	\$3.62
				2018	\$2.26
				2017	\$2.61
				2016	\$0.08
				2015	\$0.04
				2014	\$0.01
				2013	\$0.02
				2012	\$0.01
				2011	\$0.01
				2007	\$0.03
			_	2006	\$0.04
		45-4114-27102	Interest Revenue	2020	\$0.53
				2019	\$0.46
				2018	\$0.53
				2017	\$0.90
				2016	\$0.04
				2015	\$0.03
				2014	\$0.01
				2013 2012	\$0.02 \$0.01
				2012	\$0.01 \$0.01
				2017	\$0.01
				2007	\$0.04
				2005	\$0.00
		45-4114-27103	Refund Interest Revenue	2021	(\$0.66)
		40 4114 27 100	resulta interest revende		
				Fund Total:	\$48.10
				District Total:	\$48.10
				Totals by Year: 2021	(\$0.66)
				2020	\$37.91
				2019	\$4.08
				2018	\$2.79
				2017	\$3.51
				2016	\$0.12
				2015	\$0.07
				2014	\$0.02
				2013	\$0.02
				2013	\$0.04
				2011	\$0.02
				2007	\$0.07
				2006	\$0.10
				2005	\$0.01



Run: 5/5/2021 7:55:09 AM

LANE COUNTY

District Fun	d Account	Description	Year	Period Revenue
BETHEL SCH	OOL DISTRICT 52			
45-4	052 BETHEL SCHOOL DISTRIC	CT 52		
	45-4052-27101	Revenue	2020	\$62,563.28
			2019	\$6,105.90
			2018	\$3,750.97
			2017	\$4,200.04
			2016	\$126.41
			2015	\$99.91
			2014	\$40.16
			2013	\$48.14
			2012	\$27.13
			2011	\$14.65
			2010	\$2.81
			2009	\$10.89
			2008	\$3.14
			2007	\$69.38
			2006	\$82.75
			2005	\$6.29
			2004	\$2.54
			2003	\$3.92
			2002	\$2.48
			1997	\$8.61
	45-4052-27102	Interest Revenue	2020	\$919.47
			2019	\$795.32
			2018	\$906.59
			2017	\$1,462.91
			2016	\$62.86
			2015	\$67.34
			2014	\$27.48
			2013	\$38.26
			2012	\$24.55
			2011	\$14.61
			2010	\$3.18
			2009	\$13.26
			2008	\$4.02
			2007	\$100.42
			2006	\$128.46
			2005	\$10.28
			2004	\$4.52
			2003	\$7.42
			2002	\$4.86
			1997	(\$2.75)
	45-4052-27103	Refund Interest Revenue	2021	(\$1,126.27)
			Fund Total:	\$80,636.19
47-4				
	47-4521-27101	Revenue	2020	\$22,934.53
			2019	\$1,907.35
			2018	\$1,160.88
			2017	\$1,342.02
			2016	\$40.84
	47-4521-27102	Interest Revenue	2020	\$337.05
			2019	\$248.44
			2018	\$280.57



Run: 5/5/2021 7:55:09 AM

LANE COUNTY

Fund Revenue Distribution For Period

From 04-01-2021 To 04-30-2021

DRESCH	-		From 04-01-2021 10 04-30-2021		
District	Fund	Account	Description	Year	Period Revenue
		47-4521-27102	Interest Revenue	2017	\$467.47
				2016	\$20.32
		47-4521-27103	Refund Interest Revenue	2021	(\$375.35)
				Fund Total:	\$28,364.12
				District Total:	\$109,000.31
				Totals by Year: 2021	(\$1,501.62)
				2020	\$86,754.33
				2019	\$9,057.01
				2018	\$6,099.01
				2017	\$7,472.44
				2016	\$250.43
				2015	\$167.25
				2014	\$67.64
				2013	\$86.40
				2012	\$51.68
				2011	\$29.26
				2010	\$5.99
				2009	\$24.15
				2008	\$7.16
				2007	\$169.80
				2006	\$211.21
				2005	\$16.57
				2004	\$7.06
				2003	\$11.34

2002

1997

\$7.34

\$5.86



District	Fund	Account	Description	Year	Period Revenue
BLACHI	LY SCHO	OL DISTRICT 90			
	45-4090	BLACHLY SCHOOL DISTRICT			
		45-4090-27101	Revenue	2020	\$1,177.16
				2019	\$115.29
				2018	\$69.75
				2017	\$79.68
				2016	\$2.47
				2015	\$1.47
				2014	\$0.57
				2013	\$0.69
				2012	\$0.40
				2011	\$0.20
				2010	\$0.03
				2009	\$0.13
				2008	\$0.04
				2007	\$0.95
				2006	\$1.14
				2005	\$0.09
				2004	\$0.03
				2003	\$0.05
				2002	\$0.03
				1997	\$0.11
		45-4090-27102	Interest Revenue	2020	\$17.29
				2019	\$15.00
				2018	\$16.86
				2017	\$27.76
				2016	\$1.23
				2015	\$0.99
				2014	\$0.40
				2013	\$0.54
				2012	\$0.36
				2011	\$0.20
				2010	\$0.04
				2009	\$0.18
				2008	\$0.05
				2007	\$1.38
				2006	\$1.76
				2005	\$0.14
				2004	\$0.06
				2003	\$0.10
				2002	\$0.06
				1997	(\$0.03)
		45-4090-27103	Refund Interest Revenue	2021	(\$21.23)
				Fund Total:	\$1,513.42



Fund Revenue Distribution For Period

From 04-01-2021 To 04-30-2021

istrict	Fund	Account	Description		Year	Period Revenue
				District	Total:	\$1,513.42
			Totals by	y Year:	2021	(\$21.23)
					2020	\$1,194.45
					2019	\$130.29
					2018	\$86.61
					2017	\$107.44
					2016	\$3.70
					2015	\$2.46
					2014	\$0.97
					2013	\$1.23
					2012	\$0.76
					2011	\$0.40
					2010	\$0.07
					2009	\$0.31
					2008	\$0.09
					2007	\$2.33
					2006	\$2.90
					2005	\$0.23
					2004	\$0.09

\$0.15

\$0.09

\$0.08

2003 2002

1997



District	Fund	Account	Description	Year	Period Revenue
CRESW	ELL SCH	IOOL DISTRICT 40			
	45-4040	CRESWELL SCHOOL DISTRICT 40			
		45-4040-27101	Revenue	2020	\$18,266.62
				2019	\$1,846.16
				2018	\$1,174.40
				2017	\$1,335.05
				2016	\$45.84
				2015	\$27.07
				2014	\$11.18
				2013	\$13.51
				2012	\$7.56
				2011	\$4.13
				2010	\$0.78
				2009	\$2.63
				2008	\$0.77
				2007	\$17.14
				2006	\$16.67
				2005	\$1.26
				2004	\$0.55
				2003	\$0.85
				2002	\$0.49
				1997	\$1.05
		45-4040-27102	Interest Revenue	2020	\$268.45
				2019	\$240.50
				2018	\$283.82
				2017	\$465.00
				2016	\$22.80
				2015	\$18.28
				2014	\$7.65
				2013	\$10.73
				2012	\$6.84
				2011	\$4.12
				2010	\$0.89
				2009	\$3.17
				2008	\$0.99
				2007	\$24.79
				2006	\$25.87
				2005	\$2.06
				2004	\$0.98
				2003	\$1.61
				2002	\$0.96
				1997	(\$0.34)
		45-4040-27103	Refund Interest Revenue	2021	(\$336.03)
				Fund Total:	\$23,826.85



Fund Revenue Distribution For Period

From 04-01-2021 To 04-30-2021

Period Revenue District Fund Description Account Year **District Total:** \$23,826.85 Totals by Year: 2021 (\$336.03) 2020 \$18,535.07 2019 \$2,086.66 2018 \$1,458.22 2017 \$1,800.05 2016 \$68.64 2015 \$45.35 2014 \$18.83 2013 \$24.24 2012 \$14.40 2011 \$8.25 2010 \$1.67 2009 \$5.80 2008 \$1.76 2007 \$41.93 2006 \$42.54 2005 \$3.32

2004

2003

2002

1997

\$1.53

\$2.46

\$1.45

\$0.71



District	Fund	Account	Description	Year	Period Revenue
CROW-	APPLEG	ATE-LORANE SCHOOL DIS	STRICT 66		
	45-406	6 CROW-APPLEGATE-LO	ORANE SCHOOL DISTRICT 66		
		45-4066-27101	Revenue	2020	\$6,774.25
				2019	\$645.10
				2018	\$395.59
				2017	\$432.81
				2016	\$11.40
				2015	\$6.53
				2014	\$2.59
				2013	\$3.12
				2012	\$1.73
				2011	\$1.03
				2010	\$0.20
				2009	\$0.70
				2008	\$0.21
				2007	\$4.87
				2006	\$5.77
				2005	\$0.41
				2004	\$0.16
				2003	\$0.23
				2002	\$0.19
				1997	\$0.60
		45-4066-27102	Interest Revenue	2020	\$99.56
				2019	\$84.03
				2018	\$95.58
				2017	\$150.76
				2016	\$5.67
				2015	\$4.39
				2014	\$1.77
				2013	\$2.46
				2012	\$1.55
				2011	\$1.03
				2010	\$0.23
				2009	\$0.86
				2008	\$0.28
				2007	\$7.04
				2006	\$8.96
				2005	\$0.67
				2004 2003	\$0.29 \$0.47
				2003	\$0.47 \$0.37
				2002 1997	(\$0.19)
		45-4066-27103	Refund Interest Revenue	2021	(\$0.19) (\$120.09)
				Fund Total:	\$8,633.18



Fund Revenue Distribution For Period

From 04-01-2021 To 04-30-2021

istrict	Fund	Account	Description	Year	Period Revenue
				District Total:	\$8,633.18
				Totals by Year: 2021	(\$120.09)
				2020	\$6,873.81
				2019	\$729.13
				2018	\$491.17
				2017	\$583.57
				2016	\$17.07
				2015	\$10.92
				2014	\$4.36
				2013	\$5.58
				2012	\$3.28
				2011	\$2.06
				2010	\$0.43
				2009	\$1.56
				2008	\$0.49
				2007	\$11.91
				2006	\$14.73
				2005	\$1.08
				2004	\$0.45

\$0.70

\$0.56

\$0.41

2003 2002



District	Fund	Account	Description	Year	Period Revenue
EUGEN	E SCHOO	OL DISTRICT 4J			
	45-4004				
		45-4004-27101	Revenue	2020	\$479,507.18
				2019	\$46,420.31
				2018	\$26,261.15
				2017	\$29,223.11
				2016	\$886.20
				2015	\$519.82
				2014	\$207.32
				2013	\$245.02
				2012	\$127.04
				2011	\$72.59
				2010	\$14.16
				2009	\$51.93
				2008	\$14.49
				2007	\$337.43
				2006	\$410.53
				2005	\$30.32
				2004	\$11.03
				2003	\$16.63
				2002	\$10.73
				1997	\$32.59
		45-4004-27102	Interest Revenue	2020	\$7,046.95
				2019	\$6,046.58
				2018	\$6,347.12
				2017	\$10,178.41
				2016	\$440.74
				2015	\$350.45
				2014	\$141.98
				2013	\$194.68
				2012	\$114.93
				2011	\$72.40
				2010	\$16.05
				2009	\$63.22
				2008	\$19.18
				2007	\$488.36
				2006	\$637.22
				2005	\$49.51
				2004	\$19.65
				2003	\$31.40
				2002	\$21.04
				1997	(\$10.42)
		45-4004-27103	Refund Interest Revenue	2021	(\$8,580.50)
				Fund Total:	\$608,088.53



Fund Revenue Distribution For Period

From 04-01-2021 To 04-30-2021

 District
 Fund
 Account
 Description
 Year
 Period Revenue

 Totals by Year:
 2021
 (\$8,580.50)

 2020
 \$486,554.13

 2019
 \$52,466.89

2018

2017

2016 2015

2014

2013

2012

2011

2010

2009

2008

2007

2006

2005

2004

2003

2002

1997

\$32,608.27

\$39,401.52 \$1,326.94

\$870.27

\$349.30

\$439.70

\$241.97

\$144.99

\$30.21

\$115.15

\$33.67

\$825.79

\$79.83

\$30.68

\$48.03

\$31.77

\$22.17

\$1,047.75



Fund Revenue Distribution For Period

From 04-01-2021 To 04-30-2021

District	Fund	Account	Description	Year	Period Revenue
FERN R	IDGE SC	HOOL DISTRICT 28J			
	45-4028	FERN RIDGE SCHOOL DISTRICT 28J			
		45-4028-27101	Revenue	2020	\$24,458.30
				2019	\$2,432.37
				2018	\$1,487.55
				2017	\$1,686.48
				2016	\$51.49
				2015	\$30.46
				2014	\$12.18
				2013	\$14.91
				2012	\$8.17
				2011	\$4.51
				2010	\$0.84
				2009	\$2.83
				2008	\$0.81
				2007	\$17.99
				2006	\$22.38
				2005	\$1.71
				2004	\$0.68
				2003	\$1.06
				2002	\$0.63
				1997	\$1.46
		45-4028-27102	Interest Revenue	2020	\$359.44
				2019	\$316.83
				2018	\$359.52
				2017	\$587.39
				2016	\$25.63
				2015	\$20.54
				2014	\$8.35
				2013	\$11.85
				2012	\$7.38
				2011	\$4.50
				2010	\$0.95
				2009	\$3.44
				2008	\$1.04
				2007	\$26.04
				2006	\$34.74
				2005	\$2.79
				2004	\$1.21
				2003	\$1.99
				2002	\$1.22
				1997	(\$0.47)
		45-4028-27103	Refund Interest Revenue	2021	(\$445.25)
				Fund Total:	\$31,565.94



Fund Revenue Distribution For Period

From 04-01-2021 To 04-30-2021

District	Fund	Account	Description	Year	Period Revenue
			District	Total:	\$31,565.94
			Totals by Year:	2021	(\$445.25)
				2020	\$24,817.74
				2019	\$2,749.20
				2018	\$1,847.07
				2017	\$2,273.87
				2016	\$77.12
				2015	\$51.00
				2014	\$20.53
				2013	\$26.76
				2012	\$15.55
				2011	\$9.01
				2010	\$1.79
				2009	\$6.27
				2008	\$1.85
				2007	\$44.03
				2006	\$57.12
				2005	\$4.50
				2004	\$1.89

2003

2002

1997

\$3.05

\$1.85

\$0.99



Run: 5/5/2021 7:55:09 AM

LANE COUNTY

Fund Revenue Distribution For Period

From 04-01-2021 To 04-30-2021

District	Fund	Account	Description	Year	Period Revenue
HARRISI	BURG SC	CHOOL DISTRICT 7			
	45-4055	HARRISBURG SCHOOL DISTRICT/W	VYATT		
		45-4055-27101	Revenue	1997	\$0.01
		45-4055-27102	Interest Revenue	1997	\$0.00
				Fund Total:	\$0.01
	45-4155	HARRISBURG SCHOOL DISTRICT			
		45-4155-27101	Revenue	2020	\$695.88
				2019	\$67.81
				2018	\$53.81
				2017	\$59.08
				2016	\$1.82
				2015	\$1.10
				2014	\$0.44
				2013	\$0.51
				2012	\$0.30
				2011	\$0.16
				2010	\$0.03
				2009	\$0.10
				2008	\$0.03
				2007	\$0.72
				2006	\$0.87
				2005	\$0.06
				2004	\$0.03
				2003	\$0.05
				2002	\$0.03
				1997	\$0.07
		45-4155-27102	Interest Revenue	2020	\$10.20
				2019	\$8.85
				2018	\$13.02
				2017	\$20.58
				2016	\$0.91
				2015	\$0.74
				2014	\$0.30
				2013	\$0.41
				2012	\$0.27
				2011	\$0.16
				2010	\$0.03
				2009	\$0.13
				2008	\$0.04
				2007	\$1.04
				2006	\$1.35
				2005	\$0.11
				2004	\$0.05
				2003	\$0.09
				2002	\$0.05
				1997	(\$0.02)
		45-4155-27103	Refund Interest Revenue	2021	(\$12.54)
				Fund Total:	\$928.67
	47-4111				
		47-4111-27101	Revenue	2020	\$238.89
				2019	\$25.20
		47-4111-27102	Interest Revenue	2020	\$3.51
				2019	\$3.29



Fund Revenue Distribution For Period

COUNTY			From 04-01-2021 To 04-30-2021			
District	Fund	Account	Description		Year	Period Revenue
		47-4111-27103	Refund Interest Revenue		2021	(\$4.46)
				Fund	d Total:	\$266.43
				Distric	t Total:	\$1,195.11
				Totals by Year:	2021	(\$17.00)
					2020	\$948.48
					2019	\$105.15
					2018	\$66.83
					2017	\$79.66
					2016	\$2.73
					2015	\$1.84
					2014	\$0.74
					2013	\$0.92
					2012	\$0.57
					2011	\$0.32
					2010	\$0.06

2009

2008

2007

2006

2005

2004

2003

2002

1997

\$0.23

\$0.07

\$1.76

\$2.22

\$0.17

\$0.08

\$0.14

\$0.08

\$0.06



District	Fund	Account	Description	Year	Period Revenue
JUNCTI	ON CITY	SCHOOL DISTRICT 69			
	45-4069	JUNCTION CITY SCHOOL DISTRIC	Т 69		
		45-4069-27101	Revenue	2020	\$27,169.65
				2019	\$2,660.96
				2018	\$1,624.93
				2017	\$1,836.28
				2016	\$56.38
				2015	\$24.52
				2014	\$9.87
				2013	\$11.57
				2012	\$6.40
				2011	\$3.49
				2010	\$0.67
				2009	\$2.29
				2008	\$0.65
				2007	\$14.69
				2006	\$17.47
				2005	\$1.33
				2004	\$0.52
				2003	\$1.10
				2002	\$0.66
				1997	\$2.32
		45-4069-27102	Interest Revenue	2020	\$399.27
				2019	\$346.62
				2018	\$392.74
				2017	\$639.56
				2016	\$28.03
				2015	\$16.53
				2014	\$6.76
				2013	\$9.18
				2012	\$5.78
				2011	\$3.48
				2010	\$0.75
				2009	\$2.77
				2008	\$0.84
				2007	\$21.26
				2006	\$27.11
				2005	\$2.16
				2004	\$0.93
				2003	\$2.05
				2002	\$1.29
				1997	(\$0.74)
		45-4069-27103	Refund Interest Revenue	2021	(\$489.88)
				Fund Total:	\$34,862.24



Fund Revenue Distribution For Period

From 04-01-2021 To 04-30-2021

District	Fund	Account	Description	Year	Period Revenue
			District	Total:	\$34,862.24
			Totals by Year:	2021	(\$489.88)
				2020	\$27,568.92
				2019	\$3,007.58
				2018	\$2,017.67
				2017	\$2,475.84
				2016	\$84.41
				2015	\$41.05
				2014	\$16.63
				2013	\$20.75
				2012	\$12.18
				2011	\$6.97
				2010	\$1.42
				2009	\$5.06
				2008	\$1.49
				2007	\$35.95
				2006	\$44.58
				2005	\$3.49
				2004	\$1.45

\$3.15

\$1.95

\$1.58

2003 2002



District	Fund	Account	Description	Year	Period Revenue
LANE C	оммині	TY COLLEGE			
	48-4180	LANE COMMUNITY COLLEGE			
		48-4180-27101	Revenue	2020	\$122,799.08
				2019	\$10,412.91
				2018	\$6,443.94
				2017	\$7,307.42
				2016	\$222.94
				2015	\$128.24
				2014	\$54.24
				2013	\$65.60
				2012	\$36.48
				2011	\$20.20
				2010	\$3.76
				2009	\$12.88
				2008	\$3.67
				2007	\$81.65
				2006	\$99.17
				2005	\$7.85
				2004	\$3.11
				2003	\$4.77
				2002	\$2.95
				1997	\$9.74
		48-4180-27102	Interest Revenue	2020	\$1,804.70
				2019	\$1,356.37
				2018	\$1,557.42
				2017	\$2,545.19
				2016	\$110.88
				2015	\$86.44
				2014	\$37.14
				2013	\$52.13
				2012	\$32.98
				2011	\$20.15
				2010	\$4.26
				2009	\$15.69
				2008	\$4.72
				2007	\$118.15
				2006	\$153.94
				2005	\$12.82
				2004	\$5.54
				2003	\$8.98
				2002	\$5.80
				1997	(\$3.12)
		48-4180-27103	Refund Interest Revenue	2021	(\$2,034.06)
				Fund Total:	\$153,616.72



Fund Revenue Distribution For Period

From 04-01-2021 To 04-30-2021

istrict	Fund	Account	Description	Year	Period Revenue
				District Total:	\$153,616.72
				Totals by Year: 2021	(\$2,034.06)
				2020	\$124,603.78
				2019	\$11,769.28
				2018	\$8,001.36
				2017	\$9,852.61
				2016	\$333.82
				2015	\$214.68
				2014	\$91.38
				2013	\$117.73
				2012	\$69.46
				2011	\$40.35
				2010	\$8.02
				2009	\$28.57
				2008	\$8.39
				2007	\$199.80
				2006	\$253.11
				2005	\$20.67
				ll .	

2004

2003 2002

1997

\$8.65 \$13.75

\$8.75

\$6.62



District	Fund	Account	Description	Year	Period Revenue
LANE E	DUCATIO	N SERVICE DISTRICT			
	05-0000	LANE EDUCATION SERVICE DISTRIC	СТ		
		05-0000-27101	Revenue	2020	\$28,214.46
				2019	\$2,744.67
				2018	\$1,690.26
				2017	\$1,913.08
				2016	\$58.65
				2015	\$34.62
				2014	\$13.91
				2013	\$16.74
				2012	\$9.31
				2011	\$5.10
				2010	\$0.96
				2009	\$3.35
				2008	\$0.93
				2007	\$21.85
				2006	\$25.94
				2005	\$1.98
				2004	\$0.78
				2003	\$1.21
				2002	\$0.74
				1997	\$2.51
		05-0000-27102	Interest Revenue	2020	\$414.66
				2019	\$357.56
				2018	\$408.50
				2017	\$666.35
				2016	\$29.15
				2015	\$23.36
				2014	\$9.55
				2013	\$13.29
				2012	\$8.41
				2011	\$5.08
				2010	\$1.10
				2009	\$4.08
				2008	\$1.24
				2007	\$31.62
				2006	\$40.26
				2005	\$3.23
				2004	\$1.39
				2003	\$2.26
				2002	\$1.45
				1997	(\$0.80)
		05-0000-27103	Refund Interest Revenue	2021	(\$506.81)
				Fund Total:	\$36,275.98



Fund Revenue Distribution For Period

From 04-01-2021 To 04-30-2021

District F	und	Account	Description	Yea	ear	Period Revenue
				District Tot	otal:	\$36,275.98
				Totals by Year: 202)21	(\$506.81)
				202	20	\$28,629.12
				201	19	\$3,102.23
				201	18	\$2,098.76
				201	17	\$2,579.43
				201	16	\$87.80
				201	15	\$57.98
				201	14	\$23.46
				201	13	\$30.03
				201	12	\$17.72
				201	11	\$10.18
				201	10	\$2.06
				200	009	\$7.43
				200	800	\$2.17
				200	07	\$53.47
				200	006	\$66.20
				200	05	\$5.21
				200		\$2.17
				200	003	\$3.47

2002

1997

\$2.19

\$1.71



District	Fund	Account	Description	Year	Period Revenue
LINCOLI	N COUN	TY SCHOOL DISTRICT 143			
	45-414	3 LINCOLN COUNTY SCHOOL	DISTRICT		
		45-4143-27101	Revenue	2020	\$957.03
				2019	\$90.14
				2018	\$57.29
				2017	\$65.04
				2016	\$2.00
				2015	\$1.21
				2014	\$0.46
				2013	\$0.57
				2012	\$0.31
				2011	\$0.18
				2010	\$0.03
				2009	\$0.12
				2008	\$0.03
				2007	\$0.76
				2006	\$0.91
				2005	\$0.07
				2004	\$0.02
				2003	\$0.04
				2002	\$0.02
				1997	\$0.09
		45-4143-27102	Interest Revenue	2020	\$14.05
				2019	\$11.78
				2018	\$13.87
				2017	\$22.65
				2016	\$1.00
				2015	\$0.81
				2014	\$0.33
				2013	\$0.46
				2012	\$0.28
				2011	\$0.18
				2010	\$0.03
				2009	\$0.15
				2008	\$0.05
				2007	\$1.10
				2006	\$1.41
				2005	\$0.12
				2004	\$0.04
				2003	\$0.06
				2002	\$0.05
				1997	(\$0.03)
		45-4143-27103	Refund Interest Revenue	2021	(\$16.88)
				Fund Total:	\$1,227.83
	45-416				
		45-4165-27101	Revenue	1997	\$0.01
				Fund Total:	\$0.01



Fund Revenue Distribution For Period

From 04-01-2021 To 04-30-2021

istrict	Fund	Account	Description	Year	Period Revenue
				District Total:	\$1,227.84
				Totals by Year: 2021	(\$16.88)
				2020	\$971.08
				2019	\$101.92
				2018	\$71.16
				2017	\$87.69
				2016	\$3.00
				2015	\$2.02
				2014	\$0.79
				2013	\$1.03
				2012	\$0.59
				2011	\$0.36
				2010	\$0.06
				2009	\$0.27
				2008	\$0.08
				2007	\$1.86
				2006	\$2.32
				2005	\$0.19
				2004	\$0.06

2003

2002

1997

\$0.10

\$0.07

\$0.07



District	Fund	Account	Description	Year	Period Revenue
LINN-BE	NTON-L	INCOLN ESD			
	45-4170	LINN-BENTON-LINCOLN ESD			
		45-4170-27101	Revenue	2020	\$113.95
				2019	\$10.96
				2018	\$6.83
				2017	\$7.84
				2016	\$0.25
				2015	\$0.15
				2014	\$0.05
				2013	\$0.07
				2012	\$0.03
				2011	\$0.02
				2009	\$0.01
				2007	\$0.09
				2006	\$0.11
				2005	\$0.01
				1997	\$0.01
		45-4170-27102	Interest Revenue	2020	\$1.67
				2019	\$1.43
				2018	\$1.66
				2017	\$2.75
				2016	\$0.12
				2015	\$0.09
				2014	\$0.04
				2013	\$0.06
				2012	\$0.03
				2011	\$0.02
				2009	\$0.01
				2007	\$0.13
				2006	\$0.17
				2005	\$0.01
				2004	\$0.01
				1997	\$0.00
		45-4170-27103	Refund Interest Revenue	2021	(\$2.03)
				Fund Total:	\$146.55



Fund Revenue Distribution For Period

From 04-01-2021 To 04-30-2021

District	Fund	Account	Description	Year	Period Revenue
			District	Total:	\$146.55
			Totals by Year:	2021	(\$2.03)
				2020	\$115.62
				2019	\$12.39
				2018	\$8.49
				2017	\$10.59
				2016	\$0.37
				2015	\$0.24
				2014	\$0.09
				2013	\$0.13
				2012	\$0.06
				2011	\$0.04
				2009	\$0.02
				2007	\$0.22
				2006	\$0.28
				2005	\$0.02

2004

1997

\$0.01

\$0.01



District	Fund	Account	Description	Year	Period Revenue
LOWEL	L SCHO	OL DISTRICT 71			
	45-407	1 LOWELL SCHOOL DISTRICT 71			
		45-4071-27101	Revenue	2020	\$5,558.91
				2019	\$541.33
				2018	\$330.40
				2017	\$308.75
				2016	\$8.98
				2015	\$5.23
				2014	\$2.05
				2013	\$2.46
				2012	\$1.45
				2011	\$0.79
				2010	\$0.14
				2009	\$0.51
				2008	\$0.15
				2007	\$3.40
				2006	\$4.01
				2005	\$0.30
				2004	\$0.13
				2003	\$0.19
				2002	\$0.12
				1997	\$0.42
		45-4071-27102	Interest Revenue	2020	\$81.69
				2019	\$70.50
				2018	\$79.88
				2017	\$107.53
				2016	\$4.48
				2015	\$3.53
				2014	\$1.40
				2013	\$1.96
				2012	\$1.31
				2011	\$0.78
				2010	\$0.16
				2009	\$0.62
				2008	\$0.19
				2007	\$4.92
				2006	\$6.23
				2005	\$0.48
				2004	\$0.23
				2003	\$0.37
				2002	\$0.25
				1997	(\$0.13)
		45-4071-27103	Refund Interest Revenue	2021	(\$99.84)
				Fund Total:	\$7,036.26



Fund Revenue Distribution For Period

From 04-01-2021 To 04-30-2021

District	Fund	Account	Description	Year	Period Revenue
			District	Total:	\$7,036.26
			Totals by Year:	2021	(\$99.84)
				2020	\$5,640.60
				2019	\$611.83
				2018	\$410.28
				2017	\$416.28
				2016	\$13.46
				2015	\$8.76
				2014	\$3.45
				2013	\$4.42
				2012	\$2.76
				2011	\$1.57
				2010	\$0.30
				2009	\$1.13
				2008	\$0.34
				2007	\$8.32
				2006	\$10.24
				2005	\$0.78
				2004	\$0.36

\$0.56

\$0.37

\$0.29

2003 2002



District	Fund	Account	Description	Year	Period Revenue
MAPLE	TON SCH	IOOL DISTRICT 32			
	45-4032	MAPLETON SCHOOL DISTRICT 32			
		45-4032-27101	Revenue	2020	\$3,272.70
				2019	\$323.39
				2018	\$197.59
				2017	\$225.64
				2016	\$6.92
				2015	\$3.18
				2014	\$1.26
				2013	\$1.55
				2012	\$0.90
				2011	\$0.48
				2010	\$0.10
				2009	\$0.33
				2008	\$0.09
				2007	\$2.22
				2006	\$2.65
				2005	\$0.20
				2004	\$0.08
				2003	\$0.12
				2002	\$0.08
				1997	\$0.28
		45-4032-27102	Interest Revenue	2020	\$48.09
				2019	\$42.14
				2018	\$47.78
				2017	\$78.61
				2016	\$3.43
				2015	\$2.13
				2014	\$0.85
				2013	\$1.25
				2012	\$0.81
				2011	\$0.49
				2010	\$0.11
				2009	\$0.40
				2008	\$0.13
				2007	\$3.22
				2006	\$4.12
				2005	\$0.33
				2004	\$0.14
				2003	\$0.23
				2002	\$0.16
				1997	(\$0.09)
		45-4032-27103	Refund Interest Revenue	2021	(\$59.34)
				Fund Total:	\$4,214.75



Fund Revenue Distribution For Period

From 04-01-2021 To 04-30-2021

istrict	Fund	Account	Description	Year	Period Revenue
				District Total	l: \$4,214.75
				Totals by Year: 2021	(\$59.34)
				2020	\$3,320.79
				2019	\$365.53
				2018	\$245.37
				2017	\$304.25
				2016	\$10.35
				2015	\$5.31
				2014	\$2.11
				2013	\$2.80
				2012	\$1.71
				2011	\$0.97
				2010	\$0.21
				2009	\$0.73
				2008	\$0.22
				2007	\$5.44
				2006	\$6.77
				2005	\$0.53
				2004	\$0.22

\$0.35

\$0.24

\$0.19

2003



District	Fund	Account	Description	Year	Period Revenue
MARCO	LA SCHO	OOL DISTRICT 79J			
	45-4079	MARCOLA SCHOOL DISTRICT 79J			
		45-4079-27101	Revenue	2020	\$4,898.22
				2019	\$477.67
				2018	\$292.25
				2017	\$329.34
				2016	\$10.17
				2015	\$5.96
				2014	\$1.64
				2013	\$1.95
				2012	\$1.09
				2011	\$0.59
				2010	\$0.11
				2009	\$0.38
				2008	\$0.10
				2007	\$2.48
				2006	\$3.01
				2005	\$0.23
				2004	\$0.09
				2003	\$0.13
				2002	\$0.09
				1997	\$0.40
		45-4079-27102	Interest Revenue	2020	\$71.98
				2019	\$62.23
				2018	\$70.63
				2017	\$114.70
				2016	\$5.07
				2015	\$4.03
				2014	\$1.13
				2013	\$1.56
				2012	\$0.99
				2011	\$0.59
				2010	\$0.13
				2009	\$0.46
				2008	\$0.14
				2007	\$3.61
				2006	\$4.65
				2005	\$0.37
				2004	\$0.16
				2003	\$0.26
				2002	\$0.18
				1997	(\$0.13)
		45-4079-27103	Refund Interest Revenue	2021	(\$88.12)
				Fund Total:	\$6,280.52



Fund Revenue Distribution For Period

From 04-01-2021 To 04-30-2021

istrict	Fund	Account	Description	Year	Period Revenue
			Dis	trict Total:	\$6,280.52
			Totals by Ye	ar: 2021	(\$88.12)
				2020	\$4,970.20
				2019	\$539.90
				2018	\$362.88
				2017	\$444.04
				2016	\$15.24
				2015	\$9.99
				2014	\$2.77
				2013	\$3.51
				2012	\$2.08
				2011	\$1.18
				2010	\$0.24
				2009	\$0.84
				2008	\$0.24
				2007	\$6.09
				2006	\$7.66
				2005	\$0.60

\$0.25

\$0.39 \$0.27

\$0.27

2004 2003



District	Fund	Account	Description	Year	Period Revenue
MCKEN	ZIE SCH	OOL DISTRICT 68			
	45-4068	MCKENZIE SCHOOL DISTRICT 68			
		45-4068-27101	Revenue	2020	\$6,990.96
				2019	\$680.02
				2018	\$422.22
				2017	\$478.12
				2016	\$21.19
				2015	\$12.53
				2014	\$5.09
				2013	\$6.23
				2012	\$3.50
				2011	\$1.85
				2010	\$0.35
				2009	\$1.19
				2008	\$0.34
				2007	\$8.05
				2006	\$9.49
				2005	\$0.73
				2004	\$0.29
				2003	\$0.44
				2002	\$0.29
				1997	\$0.66
		45-4068-27102	Interest Revenue	2020	\$102.76
				2019	\$88.57
				2018	\$102.05
				2017	\$166.52
				2016	\$10.53
				2015	\$8.45
				2014	\$3.48
				2013	\$4.94
				2012	\$3.17
				2011	\$1.84
				2010	\$0.39
				2009	\$1.46
				2008	\$0.46
				2007	\$11.66
				2006	\$14.72
				2005	\$1.19
				2004	\$0.52
				2003	\$0.82
				2002	\$0.57
		45 4000 07400	B (11) 1B	1997	(\$0.21)
		45-4068-27103	Refund Interest Revenue	2021	(\$125.67)
				Fund Total:	\$9,041.76



Fund Revenue Distribution For Period From 04-01-2021 To 04-30-2021

District Fund Account Description Year Period Revenue

Total: 2021	\$9,041.76
2021	(0.105.07)
	(\$125.67)
2020	\$7,093.72
2019	\$768.59
2018	\$524.27
2017	\$644.64
2016	\$31.72
2015	\$20.98
2014	\$8.57
2013	\$11.17
2012	\$6.67
2011	\$3.69
2010	\$0.74
2009	\$2.65
2008	\$0.80
2007	\$19.71
2006	\$24.21
2005	\$1.92
2004	\$0.81
2003	\$1.26
2002	\$0.86
1997	\$0.45
	2020 2019 2018 2017 2016 2015 2014 2013 2012 2011 2010 2009 2008 2007 2006 2005 2004 2003 2002



District	Fund	Account	Description	Year	Period Revenue
MONRO	E SCHO	OL DISTRICT 1J			
	45-4102	MONROE SCHOOL DISTRICT 1J			
		45-4102-27101	Revenue	2020	\$293.48
				2019	\$29.09
				2018	\$22.17
				2017	\$16.14
				2016	\$0.51
				2015	\$0.29
			2014	\$0.12	
			2013	\$0.14	
				2012	\$0.08
				2011	\$0.04
				2010	\$0.01
				2009	\$0.02
				2008	\$0.01
				2007	\$0.19
				2006	\$0.23
				2005	\$0.02
				2004	\$0.01
				2003	\$0.01
				2002	\$0.01
				1997	\$0.03
		45-4102-27102	Interest Revenue	2020	\$4.32
				2019	\$3.78
				2018	\$5.37
				2017	\$5.63
				2016	\$0.24
				2015	\$0.20
				2014	\$0.08
				2013	\$0.12
				2012	\$0.07
				2011	\$0.04
				2010	\$0.01
				2009	\$0.04
				2008	\$0.01
				2007	\$0.28 \$0.36
				2006 2005	\$0.36
				2005	\$0.03
				2004	\$0.01
				2003	\$0.02
				1997	(\$0.01)
		45-4102-27103	Refund Interest Revenue	2021	(\$5.34)
				Fund Total:	\$377.88



Fund Revenue Distribution For Period

From 04-01-2021 To 04-30-2021

District	Fund	Account	Description	Year	Period Revenue
			District	Total:	\$377.88
			Totals by Year:	2021	(\$5.34)
				2020	\$297.80
				2019	\$32.87
				2018	\$27.54
				2017	\$21.77
				2016	\$0.75
				2015	\$0.49
				2014	\$0.20
				2013	\$0.26
				2012	\$0.15
				2011	\$0.08
				2010	\$0.02
				2009	\$0.06
				2008	\$0.02
				2007	\$0.47
				2006	\$0.59
				2005	\$0.05
				2004	\$0.02

\$0.03

\$0.03

\$0.02

2003 2002



District	Fund	Account	Description	Year	Period Revenue
OAKRID	GE SCH	OOL DISTRICT 76			
	45-4076	OAKRIDGE SCHOOL DISTRICT 76			
		45-4076-27101	Revenue	2020	\$6,137.39
				2019	\$599.38
				2018	\$358.39
				2017	\$413.08
				2016	\$12.87
				2015	\$7.49
				2014	\$2.94
				2013	\$3.64
				2012	\$2.07
				2011	\$1.05
				2010	\$0.20
				2009	\$0.80
				2008	\$0.23
				2007	\$5.12
				2006	\$6.09
				2005	\$0.45
				2004	\$0.19
				2003	\$0.28
				2002	\$0.19
				1997	\$0.52
		45-4076-27102	Interest Revenue	2020	\$90.19
				2019	\$78.07
				2018	\$86.65
				2017	\$143.88
				2016	\$6.40
				2015	\$5.05
				2014	\$2.02
				2013	\$2.88
				2012	\$1.88
				2011	\$1.05
				2010	\$0.22
				2009	\$0.98
				2008	\$0.30
				2007	\$7.41
				2006	\$9.45
				2005	\$0.73
				2004	\$0.33
				2003	\$0.53
				2002	\$0.37
		45 4070 07400	B (11)	1997	(\$0.16)
		45-4076-27103	Refund Interest Revenue	2021	(\$110.47)
				Fund Total:	\$7,880.13



Fund Revenue Distribution For Period

From 04-01-2021 To 04-30-2021

District	Fund	Account	Description	Year	Period Revenue
			District	Total:	\$7,880.13
			Totals by Year:	2021	(\$110.47)
				2020	\$6,227.58
				2019	\$677.45
				2018	\$445.04
				2017	\$556.96
				2016	\$19.27
				2015	\$12.54
				2014	\$4.96
				2013	\$6.52
				2012	\$3.95
				2011	\$2.10
				2010	\$0.42
				2009	\$1.78
				2008	\$0.53
				2007	\$12.53
				2006	\$15.54
				2005	\$1.18
				2004	\$0.52

\$0.81

\$0.56

\$0.36

2003 2002



District	Fund	Account	Description	Year	Period Revenue
PLEASA	NT HILL	SCHOOL DISTRICT 1			_
	45-4001	PLEASANT HILL SCHOOL DISTRICT	1		
		45-4001-27101	Revenue	2020	\$16,562.18
				2019	\$1,558.03
				2018	\$1,008.99
				2017	\$1,123.63
				2016	\$34.26
				2015	\$19.94
				2014	\$7.77
				2013	\$9.29
				2012	\$5.14
				2011	\$2.83
				2010	\$0.56
				2009	\$2.03
				2008	\$0.56
				2007	\$13.08
				2006	\$16.43
				2005	\$1.27
				2004	\$0.49
				2003	\$0.69
				2002	\$0.43
				1997	\$1.71
		45-4001-27102	Interest Revenue	2020	\$243.40
				2019	\$202.96
				2018	\$243.88
				2017	\$391.36
				2016	\$17.04
				2015	\$13.44
				2014	\$5.31
				2013	\$7.38
				2012	\$4.64
				2011	\$2.82
				2010	\$0.64
				2009	\$2.46
				2008	\$0.74
				2007	\$18.92
				2006	\$25.49
				2005	\$2.07
				2004	\$0.87
				2003	\$1.33
				2002	\$0.86
				1997	(\$0.54)
		45-4001-27103	Refund Interest Revenue	2021	(\$291.66)
				Fund Total:	\$21,262.72



Fund Revenue Distribution For Period

From 04-01-2021 To 04-30-2021

istrict	Fund	Account	Description	Year	Period Revenue	
				Distric	t Total:	\$21,262.72
			Totals by Year:	2021	(\$291.66)	
				2020	\$16,805.58	
				2019	\$1,760.99	
				2018	\$1,252.87	
				2017	\$1,514.99	
				2016	\$51.30	
				2015	\$33.38	
				2014	\$13.08	
				2013	\$16.67	
				2012	\$9.78	
				2011	\$5.65	
				2010	\$1.20	
				2009	\$4.49	
				2008	\$1.30	
				2007	\$32.00	
				2006	\$41.92	
				2005	\$3.34	
				2004	\$1.36	

\$2.02

\$1.29

\$1.17

2003 2002



District	Fund	Account	Description	Year	Period Revenue
SIUSLA	w scho	OL DISTRICT 97J			
	45-4097	7 SIUSLAW SCHOOL DISTRICT 97J			
		45-4097-27101	Revenue	2020	\$33,187.39
				2019	\$3,230.27
				2018	\$2,351.28
				2017	\$2,697.21
				2016	\$82.79
				2015	\$48.54
				2014	\$19.77
				2013	\$24.18
				2012	\$13.53
				2011	\$7.50
				2010	\$1.50
				2009	\$5.08
				2008	\$1.28
				2007	\$29.11
				2006	\$34.98
				2005	\$2.66
				2004	\$1.07
				2003	\$1.63
				2002	\$1.00
				1997	\$2.84
		45-4097-27102	Interest Revenue	2020	\$487.76
				2019	\$420.78
				2018	\$568.30
				2017	\$939.44
				2016	\$41.18
				2015	\$32.73
				2014	\$13.54
				2013	\$19.20
				2012	\$12.23
				2011	\$7.49
				2010	\$1.71
				2009	\$6.18
				2008	\$1.67
				2007	\$42.12
				2006	\$54.30
				2005	\$4.34
				2004	\$1.90
				2003	\$3.08
				2002	\$1.97
				1997	(\$0.91)
		45-4097-27103	Refund Interest Revenue	2021	(\$597.40)
				Fund Total:	\$43,805.22



Fund Revenue Distribution For Period

From 04-01-2021 To 04-30-2021

istrict	Fund	Account	Description	Yea	ar	Period Revenue
				District Tota	District Total:	
				Totals by Year: 202	21	(\$597.40)
				2020	20	\$33,675.15
				2019	19	\$3,651.05
				2018	18	\$2,919.58
				2017	17	\$3,636.65
				2016	16	\$123.97
				2019	15	\$81.27
				2014	14	\$33.31
				2013	13	\$43.38
				2012	12	\$25.76
				201	11	\$14.99
				2010	10	\$3.21
				2009)9	\$11.26
				2008	08	\$2.95
				2007)7	\$71.23
				2000	06	\$89.28
				2009)5	\$7.00
				2004)4	\$2.97

2003

2002

1997

\$4.71

\$2.97

\$1.93



District	Fund	Account	Description	Year	Period Revenue
SOUTH	LANE SC	HOOL DISTRICT 45J			_
	45-4045	SOUTH LANE SCHOOL DISTRICT 45	J		
		45-4045-27101	Revenue	2020	\$38,437.94
				2019	\$3,529.53
				2018	\$2,297.21
				2017	\$2,628.11
				2016	\$84.26
				2015	\$44.47
				2014	\$17.93
				2013	\$22.53
				2012	\$12.15
				2011	\$6.80
				2010	\$1.32
				2009	\$4.50
				2008	\$1.26
				2007	\$29.40
				2006	\$35.03
				2005	\$2.69
				2004	\$1.07
				2003	\$1.60
				2002	\$1.03
				1997	\$2.56
		45-4045-27102	Interest Revenue	2020	\$564.89
				2019	\$459.74
				2018	\$555.19
				2017	\$915.35
				2016	\$41.91
				2015	\$29.97
				2014	\$12.26
				2013	\$17.91
				2012	\$10.99
				2011	\$6.80
				2010	\$1.49
				2009	\$5.49
				2008	\$1.67
				2007	\$42.54
				2006	\$54.36
				2005	\$4.40
				2004	\$1.89
				2003	\$3.01
				2002	\$2.02
				1997	(\$0.82)
		45-4045-27103	Refund Interest Revenue	2021	(\$667.28)
				Fund Total:	\$49,225.17



District Fund

LANE COUNTY

Account

Fund Revenue Distribution For Period

From 04-01-2021 To 04-30-2021

Description

Year

Period Revenue

Distric	t Total:	\$49,225.17
Totals by Year:	2021	(\$667.28)
	2020	\$39,002.83
	2019	\$3,989.27
	2018	\$2,852.40
	2017	\$3,543.46
	2016	\$126.17
	2015	\$74.44
	2014	\$30.19
	2013	\$40.44
	2012	\$23.14
	2011	\$13.60
	2010	\$2.81
	2009	\$9.99
	2008	\$2.93
	2007	\$71.94
	2006	\$89.39
	2005	\$7.09
	2004	\$2.96
	2003	\$4.61
	2002	\$3.05
	1997	\$1.74



Fund Revenue Distribution For Period

District	Fund	Account	Description	Year	Period Revenue
SPRING	FIELD S	CHOOL DISTRICT 19			
	45-4019	SPRINGFIELD SCHOOL DISTRICT 19)		
		45-4019-27101	Revenue	2020	\$128,925.95
				2019	\$12,567.46
				2018	\$7,710.60
				2017	\$8,858.13
				2016	\$273.18
				2015	\$158.88
				2014	\$63.62
				2013	\$74.67
				2012	\$42.18
				2011	\$23.20
				2010	\$4.33
				2009	\$14.77
				2008	\$4.19
				2007	\$97.43
				2006	\$115.14
				2005	\$8.75
				2004	\$3.50
				2003	\$5.33
				2002	\$3.29
				1997	\$12.67
		45-4019-27102	Interest Revenue	2020	\$1,894.71
				2019	\$1,637.03
				2018	\$1,863.60
				2017	\$3,085.29
				2016	\$135.85
				2015	\$107.12
				2014	\$43.57
				2013	\$59.33
				2012	\$38.15
				2011	\$23.14
				2010	\$4.91
				2009	\$17.97
				2008	\$5.54
				2007	\$141.01
				2006	\$178.72
				2005	\$14.29
				2004	\$6.24
				2003	\$10.06
				2002	\$6.45
				1997	(\$4.05)
		45-4019-27103	Refund Interest Revenue	2021	(\$2,318.72)
				Fund Total:	\$165,917.48



Fund Revenue Distribution For Period

From 04-01-2021 To 04-30-2021

District	Fund	Account	Description	Year	Period Revenue
			Distric	t Total:	\$165,917.48
			Totals by Year:	2021	(\$2,318.72)
				2020	\$130,820.66
				2019	\$14,204.49
				2018	\$9,574.20
				2017	\$11,943.42
				2016	\$409.03
				2015	\$266.00
				2014	\$107.19
				2013	\$134.00
				2012	\$80.33
				2011	\$46.34
				2010	\$9.24
				2009	\$32.74
				2008	\$9.73
				2007	\$238.44
				2006	\$293.86
				2005	\$23.04

2004

2003

2002

1997

\$9.74

\$15.39

\$9.74

\$8.62



Fund Revenue Distribution For Period

District	Fund	Account	Description	Year	Period Revenue
LANE C	OUNTY I	METROPOLITAN WW SER DISTICT			
	81-810	LC METROPOLITAN WW SERVICE D	DISTRICT		
		81-8101-27101	Revenue	1997	\$1.72
		81-8101-27102	Interest Revenue	1997	(\$0.35)
				Fund Total:	\$1.37
				District Total:	\$1.37
				Totals by Year: 1997	\$1.37



District	Fund	Account	Description	Year	Period Revenue
PORT O	F SIUSL	AW			
	75-0000	PORT OF SIUSLAW			
		75-0000-27101	Revenue	2020	\$1,242.03
				2019	\$121.24
				2018	\$74.33
				2017	\$84.89
				2016	\$2.62
				2015	\$1.54
				2014	\$0.63
				2013	\$0.77
				2012	\$0.42
				2011	\$0.23
				2010	\$0.04
				2009	\$0.14
				2008	\$0.04
				2007	\$1.01
				2006	\$1.18
				2005	\$0.09
				2004	\$0.03
				2003	\$0.05
				2002	\$0.03
				1997	\$0.11
		75-0000-27102	Interest Revenue	2020	\$11.59
				2019	\$10.04
				2018	\$11.53
				2017	\$18.85
				2016	\$0.96
				2015	\$0.77
				2014	\$0.27
				2013	\$0.38
				2012	\$0.25
				2011	\$0.15
				2010	\$0.03
				2009	\$0.12
				2008	\$0.03
				2007	\$0.92
				2006	\$1.17
				2005	\$0.09
				2004	\$0.04
				2003	\$0.06
				2002	\$0.05
		7F 0000 07400	Defined Interest Devices	1997	(\$0.02)
		75-0000-27103	Refund Interest Revenue	2021	(\$22.37)
				Fund Total:	\$1,566.33



Fund Revenue Distribution For Period

From 04-01-2021 To 04-30-2021

District	Fund	Account	Description	Year	Period Revenue
			District	Total:	\$1,566.33
			Totals by Year:	2021	(\$22.37)
				2020	\$1,253.62
				2019	\$131.28
				2018	\$85.86
				2017	\$103.74
				2016	\$3.58
				2015	\$2.31
				2014	\$0.90
				2013	\$1.15
				2012	\$0.67
				2011	\$0.38
				2010	\$0.07
				2009	\$0.26
				2008	\$0.07
				2007	\$1.93
				2006	\$2.35
				2005	\$0.18
				2004	\$0.07

2003

2002

1997

\$0.11

\$0.08

\$0.09



District	Fund	Account	Description	Year	Period Revenue
WESTE	RN LANE	AMBULANCE DISTRICT			
	65-0000	WESTERN LANE AMBULANCE DIST	RICT		
		65-0000-27101	Revenue	2020	\$5,996.30
				2019	\$584.85
				2018	\$358.44
				2017	\$408.10
				2016	\$12.62
				2015	\$7.46
				2014	\$3.03
				2013	\$3.76
				2012	\$2.08
				2011	\$0.84
				2010	\$0.15
				2009	\$0.53
				2008	\$0.16
				2007	\$2.60
				2006	\$3.08
				2005	\$0.23
				2004	\$0.07
				2003	\$0.11
				2002	\$0.06
				1997	\$0.22
		65-0000-27102	Interest Revenue	2020	\$55.92
				2019	\$48.49
				2018	\$55.45
				2017	\$90.76
				2016	\$4.52
				2015	\$3.65
				2014	\$1.32
				2013	\$1.90
				2012	\$1.20
				2011	\$0.54
				2010	\$0.12
				2009	\$0.41
				2008	\$0.11
				2007	\$2.38
				2006	\$3.03
				2005	\$0.24
				2004	\$0.08
				2003	\$0.12
				2002	\$0.08
				1997	(\$0.04)
		65-0000-27103	Refund Interest Revenue	2021	(\$107.89)
				Fund Total:	\$7,547.08



Fund Revenue Distribution For Period

From 04-01-2021 To 04-30-2021

istrict	Fund	Account	Description	Year	Period Revenue
			Distric	t Total:	\$7,547.08
			Totals by Year:	2021	(\$107.89)
				2020	\$6,052.22
				2019	\$633.34
				2018	\$413.89
				2017	\$498.86
				2016	\$17.14
				2015	\$11.11
				2014	\$4.35
				2013	\$5.66
				2012	\$3.28
				2011	\$1.38
				2010	\$0.27
				2009	\$0.94
				2008	\$0.27
				2007	\$4.98
				2006	\$6.11
				2005	\$0.47
				2004	\$0.15

\$0.23

\$0.14

\$0.18

2003 2002

1997



Fund Revenue Distribution For Period

District	Fund	Account	Description		Year	Period Revenue
DEARBO	ORN ISLA	AND WATER CONTROL DISTRI				
	68-9010	DEARBORN ISLAND WATE	R CONTROL DISTRICT			
		68-9010-27101	Revenue		2020	\$18.26
					2019	\$1.84
					2018	\$1.17
					2017	\$1.37
					2016	\$0.07
					2015	\$0.04
					2014	\$0.01
					2013	\$0.02
					2012	\$0.01
			<u>-</u>		2011	\$0.01
		68-9010-27102	Interest Revenue		2020	\$0.16
					2019	\$0.13
					2018	\$0.14
					2017	\$0.29
					2016	\$0.03 \$0.02
					2015 2013	\$0.02 \$0.02
					2013	\$0.02 \$0.01
					2012	\$0.01 \$0.01
		68-9010-27103	Refund Interest Revenue		2011	(\$0.33)
		08-9010-27103	Refulld Interest Revenue		2021	(\$0.33)
				Fund	d Total:	\$23.28
				Distric	t Total:	\$23.28
				Totals by Year:	2021	(\$0.33)
					2020	\$18.42
					2019	\$1.97
					2018	\$1.31
					2017	\$1.66
					2016	\$0.10
					2015	\$0.06
					2014	\$0.01
					2013	\$0.04
					2012	\$0.02
					2011	\$0.02



Fund Revenue Distribution For Period

District	Fund	Account	Description		Year	Period Revenue
DEXTER	SANITA	RY DISTRICT				
	74-0000	DEXTER SANITARY DISTRICT				
		74-0000-27101	Revenue		2020	\$48.21
					2019	\$5.02
					2018	\$2.65
					2015	\$0.04
					2014	\$0.04
					2013	\$0.03
					2012	\$0.01
					2011	\$0.01
					2007	\$0.06
		74 0000 07400	5		2006	\$0.05
		74-0000-27102	Interest Revenue		2020	\$0.44
					2019 2018	\$0.40 \$0.44
					2015	\$0.44 \$0.02
					2013	\$0.02 \$0.01
					2014	\$0.02
					2012	\$0.01
					2007	\$0.06
					2006	\$0.05
		74-0000-27103	Refund Interest Revenue		2021	(\$0.90)
				Fund	d Total:	\$56.67
				Distric	t Total:	\$56.67
			To	otals by Year:	2021	(\$0.90)
					2020	\$48.65
					2019	\$5.42
					2018	\$3.09
					2015	\$0.06
					2014	\$0.05
					2013	\$0.05
					2012	\$0.02
					2011	\$0.01
					2007	\$0.12
					2006	\$0.10



Fund Revenue Distribution For Period

District Fund	Account	Description	Year	Period Revenue
FERTILE DISTRI	CT IMPROVEMENT			
68-683	FERTILE DISTRICT IMPROVEMENT			
	68-6830-27101	Revenue	2020	\$5.80
			2019	\$0.56
			2018	\$0.37
			2017	\$0.44
			2016	\$0.01
			2015	\$0.01
			2006	\$0.01
	68-6830-27102	Interest Revenue	2020	\$0.02
			2018	\$0.03
			2017	\$0.06
			2006	\$0.01
	68-6830-27103	Refund Interest Revenue	2021	(\$0.09)
			Fund Total:	\$7.23
		D	istrict Total:	\$7.23
		Totals by Y	ear: 2021	(\$0.09)
			2020	\$5.82
			2019	\$0.56
			2018	\$0.40
			2017	\$0.50
			2016	\$0.01
			2015	\$0.01
			2006	\$0.02



District	Fund	Account	Description	Year	Period Revenue
M S PA	RK COM	MUNITY RELATIONS PROGRAM			
	57-0000	M S PARK COMMUNITY RELATIONS	S FEE		
		57-0000-27101	Revenue	2020	\$171.46
				2019	\$16.98
				2018	\$11.05
				2017	\$12.50
				2016	\$0.38
				2015	\$0.27
				2014	\$0.11
				2013	\$0.14
				2012	\$0.08
				2011	\$0.05
				2010	\$0.01
				2009	\$0.03
				2008	\$0.01
				2007	\$0.25
				2006	\$0.32
				2005	\$0.03
				2004	\$0.01
				2003	\$0.02
				2002	\$0.01
				1997	\$0.03
		57-0000-27102	Interest Revenue	2020	\$1.60
				2019	\$1.42
				2018	\$1.73
				2017	\$2.78
				2016	\$0.13
				2015	\$0.13
				2014	\$0.05
				2013	\$0.08
				2012	\$0.05
				2011	\$0.03
				2010	\$0.01
				2009	\$0.02
				2008	\$0.01
				2007	\$0.24
				2006	\$0.32
				2005	\$0.03
				2004	\$0.01
				2003	\$0.02
				2002	\$0.02
		57,0000,07400	Defined between B	1997	(\$0.01)
		57-0000-27103	Refund Interest Revenue	2021	(\$3.11)
				Fund Total:	\$219.30



Fund Revenue Distribution For Period From 04-01-2021 To 04-30-2021

District Fund Account Description Year Period Revenue

Distric	t Total:	\$219.30
Totals by Year:	2021	(\$3.11)
	2020	\$173.06
	2019	\$18.40
	2018	\$12.78
	2017	\$15.28
	2016	\$0.51
	2015	\$0.40
	2014	\$0.16
	2013	\$0.22
	2012	\$0.13
	2011	\$0.08
	2010	\$0.02
	2009	\$0.05
	2008	\$0.02
	2007	\$0.49
	2006	\$0.64
	2005	\$0.06
	2004	\$0.02
	2003	\$0.04
	2002	\$0.03
	1997	\$0.02



Fund Revenue Distribution For Period

District	Fund	Account	Description	Year	Period Revenue
COBUR	G URBA	N RENEWAL DISTRICT			
	50-5006	COBURG URBAN RENEW	AL AGENCY		
		50-5006-27101	Revenue	2020	\$1,470.63
				2019	\$145.77
				2018	\$92.17
				2017	\$102.44
				2016	\$3.10
				2015	\$1.33
				2014	\$0.69
				2013	\$0.59
				2012	\$0.52
				2011	\$0.30
				2010	\$0.07
				2009	\$0.22
				2008	\$0.06
				2007	\$1.53
				2006	\$1.71
				2005	\$0.15
				2004	\$0.06
				2003	\$0.09
		50-5006-27102	Interest Revenue	2020	\$13.74
				2019	\$12.11
				2018	\$14.27
				2017	\$22.78
				2016	\$1.11
				2015	\$0.66
				2014	\$0.30
				2013	\$0.30
				2012	\$0.29
				2011	\$0.18
				2010	\$0.03
				2009	\$0.18
				2008	\$0.06
				2007	\$1.41
				2006	\$1.69
				2005	\$0.16
				2004	\$0.06
		50 5000 07400	Defendance 12	2003	\$0.11
		50-5006-27103	Refund Interest Revenue	2021	(\$26.73)
				Fund Total:	\$1,864.14



Fund Revenue Distribution For Period

From 04-01-2021 To 04-30-2021

District	Fund	Account	Description	Year	Period Revenue
			District	Total:	\$1,864.14
			Totals by Year:	2021	(\$26.73)
				2020	\$1,484.37
				2019	\$157.88
				2018	\$106.44
				2017	\$125.22
				2016	\$4.21
				2015	\$1.99
				2014	\$0.99
				2013	\$0.89
				2012	\$0.81
				2011	\$0.48
				2010	\$0.10
				2009	\$0.40
				2008	\$0.12
				2007	\$2.94
				2006	\$3.40
				2005	\$0.31

2004

2003

\$0.12

\$0.20



Fund Revenue Distribution For Period

District	Fund	Account	Description		Year	Period Revenue
COTTAG	E GROV	E URBAN RENEWAL				
	50-5011	COTTAGE GROVE URBAN RENEWA	L			
		50-5011-27101	Revenue		2003	\$0.16
					2002	\$0.09
		50-5011-27102	Interest Revenue		2003	\$0.20
					2002	\$0.12
				Fund	Total:	\$0.57
				District	Total:	\$0.57
				Totals by Year:	2003	\$0.36
					2002	\$0.21



Fund Revenue Distribution For Period

District	Fund	Account	Description	Year	Period Revenue
CRESW	ELL URE	AN RENEWAL DISTRICT			
	50-5160	CRESWELL URBAN RENEWAL			
		50-5160-27101	Revenue	2020	\$67.77
		50-5160-27102	Interest Revenue	2020	\$0.62
		50-5160-27103	Refund Interest Revenue	2021	(\$0.48)
				Fund Total:	\$67.91
				District Total:	\$67.91
			Т	otals by Year: 2021	(\$0.48)
				2020	\$68.39



District	Fund	Account	Description	Year	Period Revenue
EUGEN	E URBAN	I RENEWAL DOWNTOW	/N		
	50-5031	EUGENE URBAN RE	ENEWAL DOWNTOWN		
		50-5031-27101	Revenue	2020	\$9,418.05
				2019	\$908.96
				2018	\$592.51
				2017	\$608.06
				2016	\$19.30
				2015	\$11.16
				2014	\$4.44
				2013	\$5.38
				2012	\$2.99
				2011	\$1.74
				2010	\$0.33
				2009	\$1.08
				2008	\$0.33
				2007	\$8.23
				2006	\$9.77
				2005	\$0.78
				2004	\$0.41
				2003	\$0.57
				2002	\$0.44
			-	1997	\$1.34
		50-5031-27102	Interest Revenue	2020	\$87.88
				2019	\$75.31
				2018	\$91.63
				2017	\$135.20
				2016	\$6.93
				2015	\$5.44 \$4.00
				2014	\$1.92
				2013	\$2.70 \$4.73
				2012 2011	\$1.72 \$1.10
				2010	\$0.23
				2010	\$0.23 \$0.83
				2009	\$0.29
				2007	\$7.56
				2006	\$9.62
				2005	\$0.80
				2003	\$0.46
				2004	\$0.48 \$0.69
				2002	\$0.56
				1997	(\$0.27)
		50-5031-27103	Refund Interest Revenue	2021	(\$168.42)
				Fund Total:	\$11,858.05



Fund Revenue Distribution For Period

From 04-01-2021 To 04-30-2021

District	Fund	Account	Description	Year	Period Revenue
			District	Total:	\$11,858.05
			Totals by Year:	2021	(\$168.42)
				2020	\$9,505.93
				2019	\$984.27
				2018	\$684.14
				2017	\$743.26
				2016	\$26.23
				2015	\$16.60
				2014	\$6.36
				2013	\$8.08
				2012	\$4.71
				2011	\$2.84
				2010	\$0.56
				2009	\$1.91
				2008	\$0.62
				2007	\$15.79
				2006	\$19.39
				2005	\$1.58
				2004	\$0.87

\$1.26

\$1.00

\$1.07

2003 2002

1997



District	Fund	Account	Description	Year	Period Revenue
EUGENI	E URBAN	RENEWAL RIVERFRONT			
	50-5033	B EUGENE URBAN RENE	WAL RIVERFRONT		
		50-5033-27101	Revenue	2020	\$11,192.83
				2019	\$986.05
				2018	\$549.59
				2017	\$622.14
				2016	\$17.99
				2015	\$8.40
				2014	\$2.91
				2013	\$3.56
				2012	\$1.54
				2011	\$0.79
				2010	\$0.14
				2009	\$0.46
				2008	\$0.13
				2007	\$2.72
				2006	\$3.22
				2005	\$0.24
				2004	\$0.10
				2003	\$0.13
				2002	\$0.09
				1997	\$0.36
		50-5033-27102	Interest Revenue	2020	\$104.38
				2019	\$81.77
				2018	\$85.03
				2017	\$138.35
				2016	\$6.46
				2015	\$4.09
				2014	\$1.27
				2013	\$1.80
				2012	\$0.89
				2011	\$0.51
				2010	\$0.11
				2009	\$0.36
				2008	\$0.10
				2007	\$2.50
				2006	\$3.17
				2005	\$0.25
				2004	\$0.11
				2003	\$0.17
				2002	\$0.11
				1997	(\$0.07)
		50-5033-27103	Refund Interest Revenue	2021	(\$189.33)
			Fund Total:	\$13,635.42	



Fund Revenue Distribution For Period

From 04-01-2021 To 04-30-2021

istrict	Fund	Account	Description	Ye	ear	Period Revenue
				District To	otal:	\$13,635.42
				Totals by Year: 202)21	(\$189.33)
				202	20	\$11,297.21
				20)19	\$1,067.82
				20)18	\$634.62
				20)17	\$760.49
				20	16	\$24.45
				20)15	\$12.49
				20)14	\$4.18
				20)13	\$5.36
				20)12	\$2.43
				20)11	\$1.30
				20)10	\$0.25
				200	009	\$0.82
				200	800	\$0.23
				200	007	\$5.22
				200	006	\$6.39
				200	005	\$0.49
				200	004	\$0.21

2003

2002 1997 \$0.30 \$0.20

\$0.29



Fund Revenue Distribution For Period

District	Fund	Account	Description	Year	Period Revenue
EUGENE	URBAN	RENEWAL SL DOWNTOWN			_
	50-5032	EUGENE URBAN RENEWAL SPECIA	L LEVY - DOWNTOWN		
		50-5032-27101	Revenue	1997	\$1.16
		50-5032-27102	Interest Revenue	1997	(\$0.23)
				Fund Total:	\$0.93
				District Total:	\$0.93
				Totals by Year: 1997	\$0.93



Fund Revenue Distribution For Period

District Fund	Account	Description	Year	Period Revenue
EUGENE URBAN	RENEWAL SL RIVERFRONT			
50-5034	4 EUGENE URBAN RENEWAL SPECIA	L LEVY - RIVERFRONT		
	50-5034-27101	Revenue	1997	\$0.30
	50-5034-27102	Interest Revenue	1997	(\$0.06)
			Fund Total:	\$0.24
			District Total:	\$0.24
			Totals by Year: 1997	\$0.24



Fund Revenue Distribution For Period From 04-01-2021 To 04-30-2021

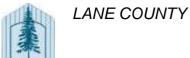
District Fund	d Account	Description	Year	Period Revenue
SPRINGFIELD	ECONOMIC DEVELOPMENT AG	BENCY		
50-5	056 SPRINGFIELD DOWNTOW	N URBAN RENEWAL		
	50-5056-27101	Revenue	2020	\$3,073.81
			2019	\$287.80
			2018	\$178.87
			2017	\$145.50
			2016	\$3.44
			2015	\$1.85
			2014	\$0.94
			2013	\$0.77
			2012	\$0.23
			2011	\$0.15
			2010	\$0.03
			2009	\$0.13
			2008	\$0.02
	50-5056-27102	Interest Revenue	2020	\$28.66
			2019	\$23.88
			2018	\$27.68
			2017	\$32.33
			2016	\$1.23
			2015	\$0.90
			2014	\$0.40
			2013	\$0.38
			2012	\$0.14
			2011	\$0.10
			2010	\$0.02
			2009	\$0.11
			2008	\$0.01
	50-5056-27103	Refund Interest Revenue	2021	(\$53.90)
			Fund Total:	\$3,755.48
50-5				
	50-5057-27101	Revenue	2020	\$3,892.76
			2019	\$367.32
			2018	\$239.73
			2017	\$248.54
			2017 2016	\$248.54 \$8.03
			2017 2016 2015	\$248.54 \$8.03 \$4.62
			2017 2016 2015 2014	\$248.54 \$8.03 \$4.62 \$1.86
			2017 2016 2015 2014 2013	\$248.54 \$8.03 \$4.62 \$1.86 \$2.06
			2017 2016 2015 2014 2013 2012	\$248.54 \$8.03 \$4.62 \$1.86 \$2.06 \$1.15
			2017 2016 2015 2014 2013 2012 2011	\$248.54 \$8.03 \$4.62 \$1.86 \$2.06 \$1.15 \$0.25
			2017 2016 2015 2014 2013 2012 2011 2010	\$248.54 \$8.03 \$4.62 \$1.86 \$2.06 \$1.15 \$0.25 \$0.04
			2017 2016 2015 2014 2013 2012 2011 2010 2009	\$248.54 \$8.03 \$4.62 \$1.86 \$2.06 \$1.15 \$0.25 \$0.04 \$0.18
			2017 2016 2015 2014 2013 2012 2011 2010 2009 2008	\$248.54 \$8.03 \$4.62 \$1.86 \$2.06 \$1.15 \$0.25 \$0.04 \$0.18
			2017 2016 2015 2014 2013 2012 2011 2010 2009 2008 2007	\$248.54 \$8.03 \$4.62 \$1.86 \$2.06 \$1.15 \$0.25 \$0.04 \$0.18 \$0.06 \$1.51
			2017 2016 2015 2014 2013 2012 2011 2010 2009 2008 2007 2006	\$248.54 \$8.03 \$4.62 \$1.86 \$2.06 \$1.15 \$0.25 \$0.04 \$0.18 \$0.06 \$1.51
			2017 2016 2015 2014 2013 2012 2011 2010 2009 2008 2007 2006 2005	\$248.54 \$8.03 \$4.62 \$1.86 \$2.06 \$1.15 \$0.25 \$0.04 \$0.18 \$0.06 \$1.51 \$1.09 \$0.04
	50-5057-27102	Interest Revenue	2017 2016 2015 2014 2013 2012 2011 2010 2009 2008 2007 2006 2005 2020	\$248.54 \$8.03 \$4.62 \$1.86 \$2.06 \$1.15 \$0.25 \$0.04 \$0.18 \$0.06 \$1.51 \$1.09 \$0.04
	50-5057-27102	Interest Revenue	2017 2016 2015 2014 2013 2012 2011 2010 2009 2008 2007 2006 2005 2020 2019	\$248.54 \$8.03 \$4.62 \$1.86 \$2.06 \$1.15 \$0.25 \$0.04 \$0.18 \$0.06 \$1.51 \$1.09 \$0.04 \$36.31 \$30.44
	50-5057-27102	Interest Revenue	2017 2016 2015 2014 2013 2012 2011 2010 2009 2008 2007 2006 2005 2020 2019 2018	\$248.54 \$8.03 \$4.62 \$1.86 \$2.06 \$1.15 \$0.25 \$0.04 \$0.18 \$0.06 \$1.51 \$1.09 \$0.04 \$36.31 \$30.44 \$37.11
	50-5057-27102	Interest Revenue	2017 2016 2015 2014 2013 2012 2011 2010 2009 2008 2007 2006 2005 2020 2019 2018 2017	\$248.54 \$8.03 \$4.62 \$1.86 \$2.06 \$1.15 \$0.25 \$0.04 \$0.18 \$0.06 \$1.51 \$1.09 \$0.04 \$36.31 \$30.44 \$37.11
	50-5057-27102	Interest Revenue	2017 2016 2015 2014 2013 2012 2011 2010 2009 2008 2007 2006 2005 2020 2019 2018	\$248.54 \$8.03 \$4.62 \$1.86 \$2.06 \$1.15 \$0.25 \$0.04 \$0.18 \$0.06 \$1.51 \$1.09 \$0.04 \$36.31 \$30.44 \$37.11

Page 1



Fund Revenue Distribution For Period

District Fund	Account	Description	Year	Period Revenue
	50-5057-27102	Interest Revenue	2014	\$0.80
			2013	\$1.05
			2012	\$0.67
			2011	\$0.16
			2010	\$0.03
			2009	\$0.13
			2008	\$0.06
			2007	\$1.39
			2006	\$1.08
			2005	\$0.04
	50-5057-27103	Refund Interest Revenue	2021	(\$68.67)
			Fund Total:	\$4,870.23
			District Total:	\$8,625.71
			Totals by Year: 2021	(\$122.57)
			2020	\$7,031.54
			2019	\$709.44
			2018	\$483.39
			2017	\$481.63
			2016	\$15.58
			2015	\$9.62
			2014	\$4.00
			2013	\$4.26
			2012	\$2.19
			2011	\$0.66
			2010	\$0.12
			2009	\$0.55
			2008	\$0.15
			2007	\$2.90
			2006	\$2.17
			2005	\$0.08



District	Fund	Account	Description		Year	Period Revenue
URBAN	RENEWA	AL AGENCY OF CITY OF FLORENCE				
	50-5043	FLORENCE URBAN RENEWAL				
		50-5043-27101	Revenue		2020	\$2,061.42
					2019	\$198.82
					2018	\$120.76
					2017	\$122.22
					2016	\$3.21
					2015	\$1.77
					2014	\$0.70
					2013	\$0.81
					2012	\$0.40
					2011	\$0.25
					2010	\$0.04
					2009	\$0.14
					2008	\$0.03
		50 5042 07400	Interest Devenue		2007	\$0.40
		50-5043-27102	Interest Revenue		2020	\$19.23
					2019	\$16.47 \$18.67
					2018 2017	\$18.67 \$27.19
					2017	\$27.19 \$1.16
					2015	\$0.86
					2013	\$0.31
					2013	\$0.42
					2012	\$0.23
					2011	\$0.16
					2010	\$0.03
					2009	\$0.12
					2008	\$0.02
					2007	\$0.37
		50-5043-27103	Refund Interest Revenue		2021	(\$36.80)
				Fund	Total:	\$2,559.41
				District	Total:	\$2,559.41
				Totals by Year:	2021	(\$36.80)
					2020	\$2,080.65
					2019	\$215.29
					2018	\$139.43
					2017	\$149.41
					2016	\$4.37
					2015	\$2.63
					2013	\$1.01
					2013	\$1.23
					2013	\$0.63
					2012	\$0.63
					2011	\$0.41
					2009	\$0.26
					2008	\$0.05
					2007	\$0.77



District	Fund	Account	Description	Year	Period Revenue
VENETA	URBAN	RENEWAL AGENCY			
	50-5061	VENETA URBAN RENEWAL AGENCY	•		
		50-5061-27101	Revenue	2020	\$2,909.48
				2019	\$281.59
				2018	\$168.84
				2017	\$187.37
				2016	\$5.89
				2015	\$3.71
				2014	\$1.63
				2013	\$1.89
				2012	\$1.05
				2011	\$0.60
				2010	\$0.11
				2009	\$0.40
				2008	\$0.11
				2007	\$2.34
				2006	\$2.74
				2005	\$0.21
				2004	\$0.08
				2003	\$0.12
				2002	\$0.08
				1997	\$0.21
		50-5061-27102	Interest Revenue	2020	\$27.14
				2019	\$23.34
				2018	\$26.12
				2017	\$41.66
				2016	\$2.14
				2015	\$1.80
				2014	\$0.70
				2013	\$0.94
				2012	\$0.62
				2011	\$0.38
				2010	\$0.09
				2009	\$0.31
				2008	\$0.08
				2007	\$2.16
				2006	\$2.71
				2005	\$0.22
				2004	\$0.10
				2003	\$0.15
				2002	\$0.09
				1997	(\$0.04)
		50-5061-27103	Refund Interest Revenue	2021	(\$52.08)
				Fund Total:	\$3,647.08



Fund Revenue Distribution For Period

From 04-01-2021 To 04-30-2021

Totals by Year: 2021 (\$52.08	strict	Fund	Account	Description	<u> </u>	Year	Period Revenue
2020 \$2,936.62 2019 \$304.93 2018 \$194.96 2017 \$229.03 2016 \$8.03 2015 \$5.51 2014 \$2.33 2013 \$2.83 2012 \$1.67 2011 \$0.98 2010 \$0.20 2009 \$0.71 2008 \$0.19 2007 \$4.50 2006 \$5.45 2005 \$0.43					District	Total:	\$3,647.08
2019 \$304.93 2018 \$194.96 2017 \$229.03 2016 \$8.03 2015 \$5.51 2014 \$2.33 2013 \$2.83 2012 \$1.67 2011 \$0.98 2010 \$0.20 2009 \$0.71 2008 \$0.19 2007 \$4.50 2006 \$5.45 2006 \$5.45					Totals by Year:	2021	(\$52.08)
2018 \$194.96 2017 \$229.03 2016 \$8.03 2015 \$5.51 2014 \$2.33 2013 \$2.83 2012 \$1.67 2011 \$0.98 2010 \$0.20 2009 \$0.71 2008 \$0.19 2007 \$4.50 2006 \$5.45 2006 \$5.45						2020	\$2,936.62
2017 \$229.03 2016 \$8.03 2015 \$5.51 2014 \$2.33 2013 \$2.83 2012 \$1.67 2011 \$0.98 2010 \$0.20 2009 \$0.71 2008 \$0.19 2007 \$4.50 2006 \$5.45 2005 \$0.43						2019	\$304.93
2016 \$8.03 2015 \$5.51 2014 \$2.33 2013 \$2.83 2012 \$1.67 2011 \$0.98 2010 \$0.20 2009 \$0.71 2008 \$0.19 2007 \$4.50 2006 \$5.45 2005 \$0.43						2018	\$194.96
2015 \$5.51 2014 \$2.33 2013 \$2.83 2012 \$1.67 2011 \$0.98 2010 \$0.20 2009 \$0.71 2008 \$0.19 2007 \$4.50 2006 \$5.45 2005 \$0.43						2017	\$229.03
2014 \$2.33 2013 \$2.83 2012 \$1.67 2011 \$0.98 2010 \$0.20 2009 \$0.71 2008 \$0.19 2007 \$4.50 2006 \$5.45 2005 \$0.43						2016	\$8.03
2013 \$2.83 2012 \$1.67 2011 \$0.98 2010 \$0.20 2009 \$0.71 2008 \$0.19 2007 \$4.50 2006 \$5.45 2005 \$0.43						2015	\$5.51
2012 \$1.67 2011 \$0.98 2010 \$0.20 2009 \$0.71 2008 \$0.19 2007 \$4.50 2006 \$5.45 2005 \$0.43						2014	\$2.33
2011 \$0.98 2010 \$0.20 2009 \$0.71 2008 \$0.19 2007 \$4.50 2006 \$5.45 2005 \$0.43						2013	\$2.83
2010 \$0.20 2009 \$0.71 2008 \$0.19 2007 \$4.50 2006 \$5.45 2005 \$0.43						2012	\$1.67
2009 \$0.71 2008 \$0.19 2007 \$4.50 2006 \$5.45 2005 \$0.43						2011	\$0.98
2008 \$0.19 2007 \$4.50 2006 \$5.45 2005 \$0.43						2010	\$0.20
2007 \$4.50 2006 \$5.45 2005 \$0.43						2009	\$0.71
2006 \$5.45 2005 \$0.43						2008	\$0.19
2005 \$0.43						2007	\$4.50
						2006	\$5.45
2004 \$0.18						2005	\$0.43
						2004	\$0.18

2003

2002

1997

\$0.27

\$0.17

\$0.17



Fund Revenue Distribution For Period

District	Fund	Account	Description	Year	Period Revenue
CRESW	ELL WAT	ER CONTROL DISTRICT			
	67-6707	CRESWELL WATER CONTROL DIST	RICT		
		67-6707-27101	Revenue	2020	\$13.11
				2019	\$1.33
				2018	\$0.20
				2017	\$0.25
				2007	\$0.01
				2006	\$0.01
		67-6707-27102	Interest Revenue	2020	\$0.11
				2019	\$0.11
				2017	\$0.03
				2006	\$0.01
		67-6707-27103	Refund Interest Revenue	2021	(\$0.23)
			Fu	ınd Total:	\$14.94
			Dist	rict Total:	\$14.94
			Totals by Yea	r: 2021	(\$0.23)
				2020	\$13.22
				2019	\$1.44
				2018	\$0.20
				2017	\$0.28
				2007	\$0.01
				2006	\$0.02



District Fund	Account	Description	Year	Period Revenue
JUNCTION CITY	WATER CONTROL-SPECIA	AL		
68-6830	6 JUNCTION CITY WATE	R CONTROL - SPECIAL DISTRICT		
	68-6836-27101	Revenue	2020	\$131.93
			2019	\$13.28
			2018	\$8.92
			2017	\$10.06
			2016	\$0.32
			2015	\$0.20
			2014	\$0.07
			2013	\$0.06
			2012	\$0.02
			2011	\$0.01
			2009	\$0.01
			2007	\$0.11
			2006	\$0.14
			2005	\$0.01
			2004	\$0.01
			2003	\$0.01
	68-6836-27102	Interest Revenue	2020	\$1.22
			2019	\$1.10
			2018	\$1.38
			2017	\$2.25
			2016	\$0.11
			2015	\$0.10
			2014	\$0.03
			2013	\$0.04
			2012	\$0.01
			2011	\$0.01
			2009	\$0.01
			2007	\$0.10
			2006	\$0.14
			2005	\$0.01
			2004	\$0.01
			2003	\$0.01
			2002	\$0.01
	68-6836-27103	Refund Interest Revenue	2021	(\$2.43)
			Fund Total:	\$169.27



Fund Revenue Distribution For Period

From 04-01-2021 To 04-30-2021

District	Fund	Account	Description	Year	Period Revenue
				District Total:	\$169.27
				Totals by Year: 2021	(\$2.43)
				2020	\$133.15
				2019	\$14.38
				2018	\$10.30
				2017	\$12.31
				2016	\$0.43
				2015	\$0.30
				2014	\$0.10
				2013	\$0.10
				2012	\$0.03
				2011	\$0.02
				2009	\$0.02
				2007	\$0.21
				2006	\$0.28
				2005	\$0.02
				2004	\$0.02

2003

2002

\$0.02

\$0.01



District	Fund	Account	Description		Year	Period Revenue
RIVER R	OAD WA	TER CONTROL SUBDISTRICT 1				
	68-6845	RIVER ROAD WATER CONTROL S	SUBDISTRICT 1			
		68-6845-27101	Revenue		2020	\$52.07
					2019	\$5.02
					2018	\$3.09
					2017	\$3.63
					2016	\$0.12
					2015	\$0.07
					2014	\$0.01
					2013	\$0.02
					2012	\$0.01
					2011	\$0.01
					2007	\$0.04
			<u>-</u>		2006	\$0.05
		68-6845-27102	Interest Revenue		2020	\$0.51
					2019	\$0.40
					2018	\$0.48
					2017	\$0.81
					2016	\$0.03
					2015	\$0.03 \$0.01
					2014 2013	\$0.02
					2013	\$0.02
					2012	\$0.01
					2007	\$0.04
					2007	\$0.04
		68-6845-27103	Refund Interest Revenue		2021	(\$0.93)
				Fund	d Total:	\$65.61
				Distric	t Total:	\$65.61
				Totals by Year:	2021	(\$0.93)
					2020	\$52.58
					2019	\$5.42
					2018	\$3.57
					2017	\$4.44
					2016	\$0.15
					2015	\$0.10
					2014	\$0.02
					2013	\$0.04
					2012	\$0.02
					2011	\$0.02
					2007	\$0.08
					2007	\$0.10



Fund Revenue Distribution For Period From 04-01-2021 To 04-30-2021

District Fund Account Description Year **Period Revenue BLUE RIVER WATER DISTRICT** 67-6705 BLUE RIVER WATER DISTRICT 67-6705-27101 Revenue 2020 \$85.11 2019 \$8.32 2018 \$5.30 2017 \$5.65 2016 \$0.17 2015 \$0.10 2014 \$0.04 2013 \$0.04 2012 \$0.02 2011 \$0.01 2007 \$0.06 2006 \$0.07 2005 \$0.01 1997 \$0.01 67-6705-27102 Interest Revenue 2020 \$0.78 2019 \$0.69 2018 \$0.81 2017 \$1.26 2016 \$0.04 2015 \$0.05 2014 \$0.01 2013 \$0.02 2012 \$0.01 2011 \$0.01 2007 \$0.06 2006 \$0.07 2005 \$0.01 67-6705-27103 Refund Interest Revenue 2021 (\$1.54)**Fund Total:** \$107.19 \$107.19 **District Total:** 2021 (\$1.54) Totals by Year: 2020 \$85.89 2019 \$9.01 2018 \$6.11 2017 \$6.91 2016 \$0.21 2015 \$0.15 2014 \$0.05 2013 \$0.06 2012 \$0.03 2011 \$0.02 2007 \$0.12 2006 \$0.14 2005 \$0.02 1997 \$0.01



District	Fund	Account	Description	Year	Period Revenue
GLENW	OOD WA	TER DISTRICT			
	67-6710	GLENWOOD WATER DISTRICT			
		67-6710-27101	Revenue	2020	\$663.29
				2019	\$66.78
				2018	\$42.77
				2017	\$50.42
				2016	\$1.63
				2015	\$0.99
				2014	\$0.41
				2013	\$0.52
				2012	\$0.29
				2011	\$0.16
				2010	\$0.03
				2009	\$0.12
				2008	\$0.03
				2007	\$0.84
				2006	\$1.08
				2005	\$0.08
				2004	\$0.03
				2003	\$0.05
				2002	\$0.02
				1997	\$0.19
		67-6710-27102	Interest Revenue	2020	\$6.18
				2019	\$5.53
				2018	\$6.62
				2017	\$11.22
				2016	\$0.60
				2015	\$0.47
				2014	\$0.18
				2013	\$0.26
				2012	\$0.17
				2011	\$0.10
				2010	\$0.02
				2009	\$0.09
				2008	\$0.03
				2007	\$0.77
				2006	\$1.07
				2005	\$0.09
				2004	\$0.04
				2003	\$0.06
				2002	\$0.02
				1997	(\$0.04)
		67-6710-27103	Refund Interest Revenue	2021	(\$12.18)
				Fund Total:	\$851.03



Fund Revenue Distribution For Period

From 04-01-2021 To 04-30-2021

istrict	Fund	Account	Description	Year	Period Revenue
			District ⁻	Total:	\$851.03
			Totals by Year:	2021	(\$12.18)
			:	2020	\$669.47
				2019	\$72.31
				2018	\$49.39
				2017	\$61.64
			:	2016	\$2.23
			:	2015	\$1.46
				2014	\$0.59
				2013	\$0.78
				2012	\$0.46
				2011	\$0.26
				2010	\$0.05
				2009	\$0.21
				2008	\$0.06
				2007	\$1.61
				2006	\$2.15
				2005	\$0.17
				2004	\$0.07

\$0.11

\$0.04

\$0.15

2003 2002

1997



District	Fund	Account	Description	Year	Period Revenue
HECETA					
	67-6715	5 HECETA WATER PUD			
		67-6715-27101	Revenue	2015	\$0.49
				2014	\$0.19
				2013	\$0.24
				2012	\$0.14
				2011	\$0.08
				2010	\$0.01
				2009	\$0.06
				2008	\$0.02
				2007	\$0.39
				2006	\$0.44
				2005	\$0.04
				2004	\$0.02
				2003	\$0.02
				2002	\$0.01
				1997	\$0.08
		67-6715-27102	Interest Revenue	2015	\$0.24
				2014	\$0.08
				2013	\$0.12
				2012	\$0.09
				2011	\$0.05
				2010	\$0.01
				2009	\$0.04
				2008	\$0.01
				2007	\$0.35
				2006	\$0.44
				2005	\$0.04
				2004	\$0.02
				2003	\$0.03
				2002	\$0.01
		07.0745.07400	Defeather at Days	1997	(\$0.02)
		67-6715-27103	Refund Interest Revenue	2021	(\$0.01)
				Fund Total:	\$3.73
				District Total:	\$3.73
				Totals by Year: 2021	(\$0.01)
				2015	\$0.73
				2014	\$0.27
				2013	\$0.36
				2012	\$0.23
				2011	\$0.13
				2010	\$0.02
				2009	\$0.10
				2008	\$0.03
				2007	\$0.74
				2007	\$0.88
					\$0.08
				2005	
				2004	\$0.04
				2003	\$0.05
				2002	\$0.02
				1997	\$0.06



District	Fund	Account	Description	Year	Period Revenue
JUNCTI	ON CITY	WATER CONTROL DISTRICT			
	68-6835	JUNCTION CITY WATER CONTROL	DISTRICT		
		68-6835-27101	Revenue	2020	\$1,079.10
				2019	\$107.34
				2018	\$64.17
				2017	\$72.56
				2016	\$2.11
				2015	\$1.24
				2014	\$0.46
				2013	\$0.55
				2012	\$0.29
				2011	\$0.17
				2010	\$0.03
				2009	\$0.12
				2008	\$0.03
				2007	\$0.83
				2006	\$0.98
				2005	\$0.07
				2004	\$0.03
				2003	\$0.05
				2002	\$0.03
				1997	\$0.15
		68-6835-27102	Interest Revenue	2020	\$10.07
				2019	\$8.91
				2018	\$9.89
				2017	\$16.15
				2016	\$0.77
				2015	\$0.62
				2014	\$0.19
				2013	\$0.28
				2012	\$0.17
				2011	\$0.11
				2010	\$0.02
				2009	\$0.09
				2008	\$0.03
				2007	\$0.76
				2006	\$0.97
				2005	\$0.07
				2004	\$0.03
				2003	\$0.06
				2002	\$0.04
				1997	(\$0.03)
		68-6835-27103	Refund Interest Revenue	2021	(\$19.64)
				Fund Total:	\$1,359.87



Fund Revenue Distribution For Period

From 04-01-2021 To 04-30-2021

istrict	Fund	Account	Description	Υ	'ear	Period Revenue
				District To	otal:	\$1,359.87
				Totals by Year: 2	021	(\$19.64)
				20	020	\$1,089.17
				20	019	\$116.25
				20	018	\$74.06
				20	017	\$88.71
				20	016	\$2.88
				20	015	\$1.86
				20	014	\$0.65
				20	013	\$0.83
				20	012	\$0.46
				20	011	\$0.28
				20	010	\$0.05
				20	009	\$0.21
				20	800	\$0.06
				20	007	\$1.59
				20	006	\$1.95

2005

2004

2003 2002

1997

\$0.14

\$0.06 \$0.11

\$0.07

\$0.12



District	Fund	Account	Description	Year	Period Revenue
MARCO	LA WATE	ER DISTRICT			
	67-6725	MARCOLA WATER DISTRICT			
		67-6725-27101	Revenue	2020	\$48.21
				2019	\$4.62
				2018	\$2.77
				2017	\$3.13
				2016	\$0.09
				2015	\$0.04
				2014	\$0.01
				2013	\$0.02
				2012	\$0.01
				2011	\$0.01
				2007	\$0.04
				2006	\$0.04
		67-6725-27102	Interest Revenue	2020	\$0.44
				2019	\$0.39
				2018	\$0.44
				2017	\$0.70
				2016 2015	\$0.03 \$0.03
				2014	\$0.03 \$0.01
				2013	\$0.01
				2012	\$0.02
				2007	\$0.03
				2006	\$0.04
		67-6725-27103	Refund Interest Revenue	2021	(\$0.86)
				Fund Total:	\$60.27
				District Total:	\$60.27
				Totals by Year: 2021	(\$0.86)
				2020	\$48.65
				2019	\$5.01
				2018	\$3.21
				2017	\$3.83
				2016	\$0.12
				2015	\$0.07
				2014	\$0.02
				2013	\$0.04
				2012	\$0.02
				2011	\$0.01
				2007	\$0.07
				2006	\$0.08
				2000	Ψ0.08



Fund Revenue Distribution For Period

District	Fund	Account	Description	Year	Period Revenue
MCKEN	ZIE PALIS	SADES WATER SUPPLY COR	P		
	67-6727	MCKENZIE PALISADES W	ATER SUPPLY CORP		
		67-6727-27101	Revenue	2020	\$24.63
				2019	\$2.33
				2018	\$1.48
				2017	\$1.72
				2016	\$0.05
				2015	\$0.03
				2007	\$0.01
				2006	\$0.02
		67-6727-27102	Interest Revenue	2020	\$0.22
				2019	\$0.17
				2018	\$0.18
				2017	\$0.38
				2015	\$0.01
				2007	\$0.01
				2006	\$0.02
		67-6727-27103	Refund Interest Revenue	2021	(\$0.43)
				Fund Total:	\$30.83
				District Total:	\$30.83
				Totals by Year: 2021	(\$0.43)
				2020	\$24.85
				2019	\$2.50
				2018	\$1.66
				2017	\$2.10
				2016	\$0.05
				2015	\$0.04
				2007	\$0.02
				2006	\$0.04



District	Fund	Account	Description	Year	Period Revenue
RAINBO	W WATE	R & FIRE DISTRICT			
	67-673	RAINBOW WATER & FIRE DISTRICT			
		67-6735-27101	Revenue	2020	\$5,760.98
				2019	\$563.13
				2018	\$341.61
				2017	\$397.46
				2016	\$12.49
				2015	\$7.49
				2014	\$2.88
				2013	\$3.60
				2012	\$2.02
				2011	\$1.10
				2010	\$0.20
				2009	\$0.67
				2008	\$0.20
				2007	\$4.62
				2006	\$4.76
				2005	\$0.37
				2004	\$0.15
				2003	\$0.23
				2002	\$0.14
				1997	\$0.40
		67-6735-27102	Interest Revenue	2020	\$53.71
				2019	\$46.70
				2018	\$52.84
				2017	\$88.39
				2016	\$4.47
				2015	\$3.66
				2014	\$1.25
				2013	\$1.82
				2012	\$1.16
				2011	\$0.69
				2010 2009	\$0.14
				2009	\$0.52 \$0.17
				2007	\$4.23
				2007	\$4.23 \$4.71
				2005	\$0.39
				2005	\$0.39 \$0.17
				2004	\$0.17
				2003	\$0.30 \$0.18
				1997	(\$0.08)
		67-6735-27103	Refund Interest Revenue	2021	(\$103.78)
				Fund Total:	\$7,266.14



Fund Revenue Distribution For Period

From 04-01-2021 To 04-30-2021

District	Fund	Account	Description	Year	Period Revenue
				District Total:	\$7,266.14
				Totals by Year: 2021	(\$103.78)
				2020	\$5,814.69
				2019	\$609.83
				2018	\$394.45
				2017	\$485.85
				2016	\$16.96
				2015	\$11.15
				2014	\$4.13
				2013	\$5.42
				2012	\$3.18
				2011	\$1.79
				2010	\$0.34
				2009	\$1.19
				2008	\$0.37
				2007	\$8.85
				2006	\$9.47
				2005	\$0.76
				2004	\$0.32

\$0.53

\$0.32

\$0.32

2003 2002

1997



District	Fund	Account	Description	Year	Period Revenue
RIVER F	ROAD WA	ATER DISTRICT			
	67-6740	RIVER ROAD WATER DISTRICT			
		67-6740-27101	Revenue	2020	\$3,863.76
				2019	\$377.37
				2018	\$234.88
				2017	\$266.54
				2016	\$8.29
				2015	\$4.91
				2014	\$1.98
				2013	\$2.46
				2012	\$1.35
				2011	\$0.73
				2010	\$0.13
				2009	\$0.46
				2008	\$0.14
				2007	\$3.18
				2006	\$3.88
				2005	\$0.30
				2004	\$0.12
				2003	\$0.19
				2002	\$0.12
				1997	\$0.47
		67-6740-27102	Interest Revenue	2020	\$36.04
				2019	\$31.29
				2018	\$36.37
				2017	\$59.29
				2016	\$2.98
				2015	\$2.37
				2014	\$0.88
				2013	\$1.25 \$0.79
				2012 2011	\$0.79 \$0.47
				2010	\$0.47 \$0.10
				2009	\$0.10 \$0.36
				2008	\$0.11
				2007	\$2.92
				2006	\$3.81
				2005	\$0.31
				2003	\$0.14
				2004	\$0.23
				2003	\$0.16
				1997	(\$0.09)
		67-6740-27103	Refund Interest Revenue	2021	(\$69.58)
				Fund Total:	\$4,881.46



Fund Revenue Distribution For Period

District Fund Account	Description	Year	Period Revenue
		District Total:	\$4,881.46
		Totals by Year: 2021	(\$69.58)
		2020	\$3,899.80



Fund Revenue Distribution For Period

District	Fund	Account	Description		Year	Period Revenue
SHANGR	RI LA WA	TER DISTRICT				
	67-6900					
		67-6900-27101	Revenue		2020	\$207.23
					2019	\$20.31
					2018	\$12.58
					2017	\$14.37
					2016	\$0.45
					2015	\$0.27
					2014	\$0.11
					2013	\$0.12
					2012	\$0.07
					2011	\$0.04
					2010	\$0.01
		67-6900-27102	Interest Revenue		2020	\$1.92
					2019	\$1.70
					2018	\$1.93
					2017	\$3.18
					2016	\$0.17
					2015	\$0.13
					2014 2013	\$0.05 \$0.06
					2013	\$0.06 \$0.04
					2012	\$0.04
		67-6900-27103	Refund Interest Revenue		2021	(\$3.73)
		07-0900-27103	Refund Interest Revenue			(ψ3.73)
				Fund	d Total:	\$261.03
				Distric	t Total:	\$261.03
				Totals by Year:	2021	(\$3.73)
					2020	\$209.15
					2019	\$22.01
					2018	\$14.51
					2017	\$17.55
					2016	\$0.62
					2015	\$0.40
					2014	\$0.16
					2013	\$0.18
					2012	\$0.11
					2011	\$0.06
					2010	\$0.01



Fund Revenue Distribution For Period From 04-01-2021 To 04-30-2021

District Fund Account Description Year Period Revenue

Report Total:		\$2,031,151.60
Totals by Year:	2021	(\$819,810.17)
	2020	\$2,192,014.09
	2019	\$246,651.02
	2018	\$168,893.81
	2017	\$209,038.34
	2016	\$7,958.42
	2015	\$5,627.52
	2014	\$2,189.74
	2013	\$2,883.04
	2012	\$1,573.70
	2011	\$873.53
	2010	\$181.59
	2009	\$736.73
	2008	\$193.43
	2007	\$4,765.68
	2006	\$6,074.26
	2005	\$482.30
	2004	\$200.00
	2003	\$336.00
	2002	\$198.62
	1997	\$89.95

(End of Report)